Fiscal Year 2005 Operating Budget

Department of Fish & Game



P.O. Box 113200 Juneau, Alaska 99811-3200 (907) 465-3795 (907) 465-1327 FAX www.legfin.state.ak.us



DEFINITIONS of COLUMNS

03Actual - Actual operating expenditures of the prior (closed) fiscal year.

FY04Auth – FY04 Authorized budget (includes FY04 Conference Committee, FY04 Bills, and FY04 operating appropriations included in other bills less vetoes).

04MgtPln –Authorized level of expenditures at the beginning of FY04 plus transfers (made at an agency's discretion) within appropriations.

04SupRPL – FY04 Supplemental operating appropriations and FY04 Revised Program--Legislative (RPLs). Capital Supplementals and Capital RPLs are excluded from this column.

Gov Amd - FY05 operating budget as proposed by the Governor to the legislature on December 15, 2002, and amended through the 45th legislative day.

House - The version of the FY05 operating bill adopted by the House of Representatives.

Senate - The version of the FY05 operating bill adopted by the Senate.

Enacted – The version of the FY05 operating bill adopted by the full legislature, adjusted for vetoes.

Bills – FY05 appropriations made by fiscal notes attached to new legislation, adjusted for vetoes. This column excludes capital project fiscal notes.

OpInCap – FY05 operating appropriations contained in the capital budget, adjusted for vetoes.

05Budget – Sums the **Enacted, Bills** and **OpInCap** columns to reflect the FY05 operating budget. FY05 RPLs and supplemental appropriations will increase the budget as they are approved. Appropriations carried forward and reappropriations that increase the FY05 budget are excluded from this column because the amounts are unknown at the date of publication.

FUND GROUPS

General		Federal		Other
1003	General Fund Match	1002	Federal Receipts	All fund sources not in the general or federal
1004	General Fund Receipts	1013	Alcoholism and Drug Abuse Revolving Loan Fund	groups.
1005	General Fund/Program Receipts	1014	Donated Commodity/Handling Fee Account	
1037	General Fund/Mental Health	1016	Federal Incentive Payments	
		1033	CSED Surplus Property Revolving Fund	
		1043	Impact Aid for K-12 Schools	
		1063	National Petroleum Reserve Fund	
		1133	Indirect Cost Reimbursement	
		1149	Trans-Alaska Pipeline System Liability Fund	
	•	1187	Federal Mental Health	
		1188	Federal Unrestricted Receipts	
		1190	Adak Airport Operations	

Numbers & Language

	Appropriation/								·				
Page_	Allocation	O3Actual	<u>04MqtPln</u>	O4SupRPL	Gov_Amd	House	Senate	Enacted	Bills	OpInCap	05Budget	04MgtPln t	to O5Budget
	Commercial Fisheries		. •		* *								
.1	SE Region Fisheries Mgmt.	5,208.0	5,515.4	0.0	5,429.5	5,478.7	5,597.4	5,500.1	0.0	0.0	5,500.1	-15.3	-0.3 %
2	Central Region Fisheries Mgmt.	5,924.1	6,171.7	0.0	6,005.4	6,116.6	6,212.0	6,147.4	0.0	0.0	6,147.4	-24.3	-0.4 %
3	AYK Region Fisheries Mgmt.	4,116.2	4,243.9	0.0	4,053.7	4,989.6	4,193.7	4,198.6	0.0	0.0	4,198.6	-45.3	-1.1 %
4.	Westward Region Fisheries Mgmt	6,396.9	6,769.5	0.0	6,690.6	6,723.3	6,914.6	6,747.5	0.0	0.0	6,747.5	-22.0	-0.3 %
5	Headquarters Fisheries Mgmt.	3,447.4	2,970.3	0.0	2,778.7	2,970.3	2,860.3	2,862.3	0.0	0.0	2,862.3	-108.0	-3.6 %
6	Fisheries Development	2,307.7	2,392.9	, 0.0	2,276.6	2,319.1	2,373.1	2,374.7	0.0	0.0	2,374.7	-18.2	-0.8 %
7	Comm Fish Special Projects	12,982.5	17,027.8	188.0	18,736.2	18,736.2	18,736.6	18,752.9	0.0	.0.0	18,752.9	1,725.1	10.1 %
8	Comm Fish CIP Position Costs	2,316.9	2,285.1	0.0	2,393.5	2,393.5	2,393.5	2,396.7	0.0	0.0	2,396.7	111.6	4.9 %
9	Comm Fish EVOS Restoration	43.6	0.0	0.0	0.0	0.0	0.0	0.0	0.0	0.0	0.0	0.0	
	* Appropriation Total	42,743.3	47,376.6	188.0	48,364.2	49,727.3	49,281.2	48,980.2	0.0	0.0	48,980.2	1,603.6	3.4 %
	Sport Fisheries			-									
10	Sport Fisheries	23,351.3	24,714.9	0.0	25,711.0	25,911.0	25,714.6	25,751.9	345.6	0.0	26,097.5	1,382.6	5.6 %
11	S.F. Special Projects	3,419.3	7,122.9	0.0	6,852.4	6,852.4	6,852.4	6,854.8	0.0	0.0	6,854.8	-268.1	-3.8 %
12	Sport Fisheries Habitat	0.0	3,631.9	0.0	5,976.0	5,976.0	5,982.1	5,986.2	0.0	0.0	5,986.2	2,354.3	64.8 %
13	Assert/Protect State's Rights	209.5	488.1	0.0	240.4	240.4	240.4	240.9	0.0	0.0	240.9	-247.2	-50.6 %
	* Appropriation Total	26,980.1	35,957.8	0.0	38,779.8	38,979.8	38,789.5	38,833.8	345.6	0.0	39,179.4	3,221.6	9.0 %

Numbers & Language

	Appropriation/					* -							
Page	Allocation	O3Actual	_04MqtPln	04SupRPL	Gov Amd	<u> House</u>	Senate	<u>Enacted</u>	Bills	OpInCap	05Budget	04MgtPln	to 05Budget
	Crystal Lake Hatchery									-			
14	Crystal Lake Hatchery	192.0	0.0	0.0	0.0	0.0	0.0	0.0	0.0	0.0	0.0	0.0	
	* Appropriation Total	192.0	0.0	0.0	0.0	0.0	0.0	0.0	0.0	0.0	0.0	0.0	
	Wildlife Conservation												
15	Wildlife Conservation	17,496.4	17,492.5	0.0	19,054.2	19,054.2	19,054.6	19,073.2	0.0	0.0	19,073.2	1,580.7	9.0 %
16	Wildlife Cons Restoration Prog	2,653.2	5,577.1	0.0	5,669.2	5,669.2	5,669.2	5,672.7	0.0	0.0	5,672.7	95.6	1.7 %
17	W.C. Special Projects	4,144.6	6,030.6	0.0	6,180.8	6,180.8	6,180.8	6,182.4	0.0	0.0	6,182.4	151.8	2.5 %
18	W.C. CIP Position Costs	29.6	0.0	0.0	0.0	0.0	0.0	0.0	0.0	0.0	0.0	0.0	
. 19	W.C. EVOS Restoration Projects	14.2	0.0	0.0	0.0	0.0	0.0	0.0	0.0	0.0	0.0	0.0	
	* Appropriation Total	24,338.0	29,100.2	0.0	30,904.2	30,904.2	30,904.6	30,928.3	0.0	0.0	30,928.3	1,828.1	6.3 %
	Administration and Support												
20	Commmissioner's Office	895.4	815.4	0.0	1,039.8	1,039.8	1,060.6	1,060.6	0.0	0.0	1,060.6	245.2	30.1 %
21	Public Communications	81.0	109.6	0.0	0.0	0.0	0.0	0.0	0.0	0.0	0.0	-109.6	-100.0 %
22	Administrative Services	6,434.2	5,694.8	0.0	5,975.8	5,975.8	6,023.0	6,029.8	0.0	0.0	6,029.8	335.0	5.9 %
23	Boards of Fisheries and Game	943.0	856.2	0.0	956.2	956.2	978.1	978.1	0.0	0.0	978.1	121.9	14.2 %
24	Advisory Committees	368.5	397.0	0.0	397.0	397.0	407.7	407.7	0.0	0.0	407.7	10.7	2.7 %
25	State Subsistence	3,233.2	4,308.6	0.0	4,427.7	4,427.7	4,437.5	4,440.7	0.0	0.0	4,440.7	132.1	3.1 %
26	EVOS Trustee Council	0.0	3,881.6	0.0	3,552.7	3,552.7	4,447.7	4,447.7	0.0	0.0	4,447.7	566.1	14.6 %

Numbers & Language

Agency:	Department	of Fish	and	Game

	Appropriation/									•			
Page	Allocation	O3Actual	_04MqtPln	O4SupRPL	Gov Amd	House	Senate	Enacted	Bills	OpInCap	05Budget	04MgtPln t	o 05Budget
	Administration and Support				•								
27	State Facilities Maintenance	675.3	1,008.8	0.0	1,008.8	1,008.8	1,008.8	1,008.8	0.0	0.0	1,008.8	0.0	
28	F&G State Facilities Rent	263.4	275.2	0.0	275.2	275.2	275.2	275.2	0.0	0.0	275.2	0.0	
	* Appropriation Total	12,894.0	17,347.2	0.0	17,633.2	17,633.2	18,638.6	18,648.6	0.0	0.0	18,648.6	1,301.4	7.5 %
	Habitat												
29	Habitat	4,278.5	0.0	0.0	0.0	0.0	0.0	0.0	0.0	0.0	0.0	0.0	
30	Hab. Special Projects	2,478.0	0.0	0.0	0.0	0.0	0.0	0.0	0.0	0.0	0.0	0.0	
31	Restoration	2,823.5	. 0.0	0.0	0.0	0.0	0.0	0.0	0.0	0.0	0.0	0.0	
	* Appropriation Total	9,580.0	0.0	0.0	0.0	0.0	0.0	0.0	0.0	0.0	0.0	0.0	
	Commercial Fisheries Entry Com												
32	Commercial Fish Entry Com	2,734.0	2,755.7	0.0	2,759.7	2,759.7	2,894.3	2,894.3	0.0	0.0	2,894.3	138.6	5.0 %
	* Appropriation Total	2,734.0	2,755.7	0.0	2,759.7	2,759.7	2,894.3	2,894.3	0.0	0.0	2,894.3	138.6	5.0 %
*** Tota	als for Agency	119,461.4	132,537.5	188.0	138,441.1	140,004.2	140,508.2	140,285.2	345.6	0.0	140,630.8	8,093.3	6.1 %
Genera	l Funds	29,416.0	27,087.6	188.0	26,134.9	26,644.9	26,138.8	26,167.0	0.0	0.0	26,167.0	-920.6	-3.4 %
Federal	Receipts	40,501.3	52,294.6	0.0	56,023.7	56,023.7	56,918.1	56,971.2	0.0	0.0	56,971.2	4,676.6	8.9 %
Other F	unds	49,544.1	53,155.3	0.0	56,282.5	57,335.6	57,451.3	57,147.0	345.6	0.0	57,492.6	4,337.3	8.2 %

Numbers & Language Fund Group: General Funds

	Appropriation/								•	, ,			
Page	Allocation	O3Actual	04MgtPln	O4SupRPL	Gov Amd	<u>House</u>	Senate	Enacted	Bills	OpInCap	05Budget	04MgtPln to 0	5Budget_
	Commercial Fisheries							•					
1	SE Region Fisheries Mgmt.	4,319.4	4,311.2	0.0	4,159.2	4,031.2	4,009.6	4,013.9	0.0	0.0	4,013.9	-297.3 -6	5.9 %
2,	Central Region Fisheries Mgmt.	5,272.7	5,516.6	0.0	5,334.1	5,166.6	5,142.7	5,149.4	0.0	0.0	5,149.4	-367.2 -6	5.7 %
3	AYK Region Fisheries Mgmt.	4,087.5	4,209.2	0.0	4,018.5	4,220.3	3,874.0	3,878.9	0.0	0.0	3,878.9	-330.3 -7	7.8 %
4	Westward Region Fisheries Mgmt	5,678.6	5,458.5	0.0	5,252.8	5,075.5	5,064.0	5,069.0	0.0	0.0	5,069.0	-389.5 -7	7.1 %
5	Headquarters Fisheries Mgmt.	3,013.8	2,236.7	0.0	2,045.1	2,102.5	1,972.0	1,974.0	0.0	0.0	1,974.0	-262.7 -1	1.7 %
6	Fisheries Development	2,307.7	2,390.6	0.0	2,276.6	2,169.7	2,194.7	2,196.3	0.0	0.0	2,196.3	-194.3 -8	3.1 %
7	Comm Fish Special Projects	0.0	0.0	188.0	0.0	0.0	0.0	0.0	0.0	0.0	0.0	0.0	
	* Appropriation Total	24,679.7	24,122.8	188.0	23,086.3	22,765.8	22,257.0	22,281.5	0.0	0.0	22,281.5	-1,841.3 -7	7.6 %
	Sport Fisheries												
12	Sport Fisheries Habitat	0.0	265.9	0.0	265.9	265.9	265.9	266.0	0.0	0.0	266.0	0.1	
	* Appropriation Total	0.0	265.9	0.0	265.9	265.9	265.9	266.0	0.0	0.0	266.0	0.1	
	Administration and Support												
20	Commmissioner's Office	497.3	466.8	0.0	466.8	466.8	468.0	468.0	0.0	0.0	468.0	1.2	0.3 %
22	Administrative Services	773.7	988.8	0.0	1,122.6	1,122.6	1,122.8	1,124.5	0.0	0.0	1,124.5	135.7 13	3.7 %
23	Boards of Fisheries and Game	753.9	523.8	0.0	473.8	473.8	474.7	474.7	0.0	0.0	474.7	-49.1 -9	9.4 %
24	Advisory Committees	326.3	292.0	0.0	292.0	292.0	292.0	292.0	0.0	0.0	292.0	0.0	

Numbers & Language Fund Group: General Funds

*** Tota	als for Agency	29,416.0	27,087.6	188.0	26,134.9	26,644.9	26,138.8	26,167.0	0.0	0.0	26,167.0	-920.6	-3.4 %
	* Appropriation Total	2,023.8	0.0	0.0	0.0	0.0	0.0	0.0	0.0	0.0	0.0	. 0.0	
29	Habitat	2,023.8	0.0	0.0	0.0	0.0	0.0	0.0	0.0	0.0	0.0	0.0	
	Habitat												
	* Appropriation Total	2,712.5	2,698.9	0.0	2,782.7	3,613.2	3,615.9	3,619.5	0.0	0.0	3,619.5	920.6	34.1 %
28	F&G State Facilities Rent	181.8	193.6	0.0	193.6	193.6	193.6	193.6	0.0	0.0	193.6	0.0	
25	State Subsistence	179.5	233.9	0.0	233.9	1,064.4	1,064.8	1,066.7	0.0	0.0	1,066.7	832.8	356.0 %
	Administration and Support		· · ·										
Page	Allocation	03Actual	04MgtPln	04SupRPL	Gov Amd	House	Senate	Enacted	Bills	OpInCap	<u>05Budget</u>	<u>04MqtPln t</u>	o O5Budget
	Appropriation/		* *										

Agency Totals - FY 2005 Operating Budget - Conf Comm Structure

Numbers & Language


	O3Actual	O4MatPln	O4SupRPL	Gov Amd	House	Senate	Enacted	Bills	OpInCap	05Budget	04MgtPln	to O5Budget	
Totals for Agency	119,461.4	132,537.5	188.0	138,441.1	140,004.2	140,508.2	140,285.2	345.6	0.0	140,630.8	8,093.3	6.1 %	
Objects of Expenditure:													
	.			4.4									
Personal Services	75,669.6	77,756.2	0.0	79,791.2	80,330.6	80,967.9	81,119.0	246.8	0.0	81,365.8	3,609.6	4.6 %	
Travel	4,035.1	4,407.3	0.0	4,479.1	4,521.9	4,479.1	4,462.2	10.0	0.0	4,472.2	64.9	1.5 %	
Services	29,961.2	41,904.9	0.0	45,914.2	46,407.8	45,914.2	45,904.1	65.0	0.0	45,969.1	4,064.2	9.7 %	
Commodities	7,718.5	7,695.6	0.0	7,764.0	7,847.6	7,764.0	7,764.0	6.5	0.0	7,770.5	74.9	1.0 %	
Capital Outlay	2,077.0	773.5	0.0	492.6	498.2	492.6	492.6	17.3	0.0	509.9	-263.6	-34.1 %	
Grants, Benefits	0.0	0.0	0.0	0.0	0.0	0.0	0.0	0.0	0.0	0.0	0.0		
Miscellaneous	0.0	0.0	188.0	0.0	398.1	890.4	543.3	0.0	0.0	543.3	543.3	100.0 %	
Funding Sources:													
F 1002 Fed Rcpts	40,501.3	52,294.6	0.0	56,023.7	56,023.7	56,918.1	56,971.2	0.0	0.0	56,971.2	4,676.6	8.9 %	
G 1003 G/F Match	559.8	380.7	0.0	380.7	380.7	380.7	381.4	0.0	0.0	381.4	0.7	0.2 %	
G 1004 Gen Fund	28,844.3	26,695.0	188.0	25,742.3	26,252.3	25,746.2	25,773.7	0.0	0.0	25,773.7	-921.3	-3.5 %	
G 1005 GF/Prgm	11.9	11.9	0.0	11.9	11.9	11.9	11.9	0.0	0.0	11.9	0.0		
O 1007 I/A Rcpts	9,300.8	9,558.5	0.0	10,143.4	10,343.4	10,145.1	10,152.3	0.0	0.0	10,152.3	593.8	6.2 %	
O 1018 EVOS Trust	3,021.3	4,355.6	0.0	4,420.2	4,420.2	4,424.8	4,425.0	0.0	0.0	4,425.0	69.4	1.6 %	
O 1024 Fish/Game	24,488.6	25,293.8	0.0	26,343.3	26,543.3	26,345.0	26,373.4	345.6	0.0	26,719.0	1,425.2	5.6 %	
O 1036 Cm Fish Ln	0.0	800.0	0.0	830.5	1,830.7	1,976.3	1,976.3	0.0	0.0	1,976.3	1,176.3	147.0 %	
O 1055 IA/OIL HAZ	73.8	98.7	0.0	64.0	64.0	64.0	64.0	0.0	0.0	64.0	-34.7	-35.2 %	
O 1061 CIP Rcpts	4,303.4	4,086.6	0.0	4,739.7	4,739.7	4,740.3	4,745.0	0.0	0.0	4,745.0	658.4	16.1 %	
O 1108 Stat Desig	2,075.7	2,930.9	0.0	3,511.7	3,511.7	3,511.8	3,513.2	0.0	0.0	3,513.2	582.3	19.9 %	
O 1109 Test Fish	1,838.4	2,652.7	0.0	2,847.1	2,500.0	2,847.1	2,500.9	0.0	0.0	2,500.9	-151.8	-5.7 %	
O 1140 AIDEA Div	1,000.0	0.0	0.0	0.0	0.0	0.0	0.0	0.0	0.0	0.0	0.0		

Agency Totals - FY 2005 Operating Budget - Conf Comm Structure

Numbers & Language

	03Actual	<u>04MqtPln</u>	04SupRPL	Gov Amd	<u>House</u>	Senate	Enacted	Bills	OpInCap	05Budget	04MgtPln t	to O5Budget
O 1156 Rcpt Svcs	3,442.1	3,378.5	0.0	3,382.6	3,382.6	3,396.9	3,396.9	0.0	0.0	3,396.9	18.4	0.5 %
Positions:												
Perm Full Time	901	873	0	845	850	845	845	4	0 .	849	-24	-2.7 %
Perm Part Time	884	833	0	824	828	824	824	. 1	0	825	-8	-1.0 %
Temporary	141	128	0	108	124	108	108	0	. 0	108	-20	-15.6 %
Funding Summary:												
General Funds	29,416.0	27,087.6	188.0	26,134.9	26,644.9	26,138.8	26,167.0	0.0	0.0	26,167.0	-920.6	-3.4 %
Federal Receipts	40,501.3	52,294.6	0.0	56,023.7	56,023.7	56,918.1	56,971.2	0.0	0.0	56,971.2	4,676.6	8.9 %
Other Funds	49,544.1	53,155.3	0.0	56,282.5	57,335.6	57,451.3	57,147.0	345.6	0.0	57,492.6	4,337.3	8.2 %





Numbers & Language

Agency: Department of Fish and Game

Appropriation:

Commercial Fisheries

Allocation:

Southeast Region Fisheries Management

	O3Actual	04MgtPln	O4SupRPL	Gov Amd	House	Senate	Enacted	Bills	OpInCap	05Budget	O4MgtPln to O5Budget
Total	5,208.0	5,515.4	0.0	5,429.5	5,478.7	5,597.4	5,500.1	0.0	0.0	5,500.1	-15.3 -0.3 %
Objects of Expenditure:								•			
Personal Services	3,561.6	3,960.6	0.0	3,854.7	3,976.7	4,022.6	4,032.6	0.0	0.0	4,032.6	72.0 1.8 %
Travel	161.4	125.6	0.0	115.4	125.6	115.4	112.6	0.0	0.0	112.6	-13.0 -10.4 %
Services	859.9	953.1	0.0	994.4	1,003.1	994.4	992.7	0.0	0.0	992.7	39.6 4.2 %
Commodities	412.2	436.1	0.0	425.0	436.1	425.0	425.0	0.0	0.0	425.0	-11.1 -2.5 %
Capital Outlay	212.9	40.0	0.0	40.0	40.0	40.0	40.0	0.0	0.0	40.0	0.0
Grants, Benefits	0.0	0.0	0.0	0.0	0.0	0.0	0.0	0.0	0.0	0.0	0.0
Miscellaneous	0.0	0.0	0.0	0.0	-102.8	0.0	-102.8	0.0	0.0	-102.8	-102.8
										,	
Funding Sources:											
F 1002 Fed Rcpts	448.6	552.3	0.0	567.5	567.5	567.5	568.7	0.0	0.0	568.7	16.4 3.0 %
G 1003 G/F Match	377.3	380.7	0.0	380.7	380.7	380.7	381.4	0.0	0.0	381.4	0.7 0.2 %
G 1004 Gen Fund	3,942.1	3,930.5	0.0	3,778.5	3,650.5	3,628.9	3,632.5	0.0	0.0	3,632.5	-298.0 -7.6 %
O 1036 Cm Fish Ln	0.0	0.0	0.0	0.0	280.0	317.5	317.5	0.0	0.0	317.5	317.5 100.0 %
O 1109 Test Fish	440.0	651.9	0.0	702.8	600.0	702.8	600.0	0.0	0.0	600.0	-51.9 -8.0 %
Positions:											
Perm Full Time	53	52	0	50	51	50	50	0	0	50	-2 -3.8 %
Perm Part Time	67	67	0	61	63	61	61	0	. 0	61	-6 -9.0 %
Temporary	0	0	0	0	0	0	0	0	0	. 0	0

Numbers & Language

Agency: Department of Fish and Game

Appropriation: Commercial Fisheries

Allocation:

Southeast Region Fisheries Management

Transaction Title	Trans Type	Total Expenditure	Personal Services	Travel	Services	Commodities	Capital Outlay	Grants	Misc	PFT	PPT	Tmp	
		**** F	Y04 - Confe	erence C	ommittee *	***							
FY04 Conference Committee	ConfCom	5,515.4	3,898.0	109.5	884.9	428.1	40.0	0.0	154.9	52	67	0	
1002 Fed Rcpts 552.3 1003 G/F Match 380.7 1004 Gen Fund 3,930.5 1109 Test Fish 651.9													
	* * * * * Char	nges from FY04 -	Conference	Committe	ee to FY04	- Managemer	t Plan * '	***					
Budget Implementation Revision, ADN 11-4-0056	LIT	0.0	62.6	16.1	68.2	8.0	0.0	0.0	-154.9	0	0	0	
Status Change to FT for PCN 11-1693, ADN 11-4-0063	PosAdj	0.0	0.0	0.0	0.0	0.0	0.0	0.0	0.0	1	-1	0	
Status Change to PT for PCN 11-1348, ADN 11-4-0064	PosAdj	0.0	0.0	0.0	0.0	0.0	0.0	0.0	0.0	-1	1	0	
	* * * * * Cha	nges from FY04 -	Manageme	nt Plan to	FY05 - G	overnor's Ame	ended * *	***					
Changes to Retirement and Other Personal Services Rates	SalAdj	16.1	16.1	0.0	0.0	0.0	0.0	0.0	0.0	, , 0	.0	. 0	
1002 Fed Rcpts 15.2 1109 Test Fish 0.9													
Transfer Out Five PCNs to the CIP Position Costs Component	TrOut	0.0	0.0	0.0	0.0	0.0	0.0	0.0	0.0	-1	-4	0	
Increment Test Fish Receipt Authority	Inc	50.0	0.0	0.0	50.0	0.0	0.0	0.0	0.0	0	. 0	. 0	
1109 Test Fish 50.0 Decrement General Fund and PCNs	Dec	-152.0	-122.0	-10.2	-8.7	-11.1	0.0	0.0	0.0	-1	-2	0	
1004 Gen Fund -152.0													
	* *	* * * Changes fro	m FY05 - G	overnor's	Amended	i to House * * '	**						
Deny General Fund Decrement and PCNs	Inc	152.0	122.0	10.2	8.7	11.1	0.0	0.0	0.0	1	2	0	
1004 Gen Fund 152.0										•			
Replace GF with CFRLF	FndChg	0.0	0.0	0.0	0.0	0.0	0.0	0.0	0.0	0	0	0	
1004 Gen Fund -329.2 1036 Cm Fish Ln 329.2									•				
Decrement Test Fish Receipts	Dec	-102.8	0.0	0.0	0.0	0.0	0.0	0.0	-102.8	0	0	. 0	
1109 Test Fish -102.8													

Numbers & Language

Agency: Department of Fish and Game

Appropriation: Commercial Fisheries

Allocation:

Southeast Region Fisheries Management

Transaction Title		Trans Type	Total Expenditure	Personal Services	Travel	Services	Commodities	Capital Outlay	Grants	Misc	PFT	PPT	Tmp
		*	* * * * Changes fro	m FY05 - G	Sovernor's	Amended	to House * * '	**					
Decrement to proportionately distribute the retotal amount of CFRLF being used	duction in	Dec	-49.2	0.0	0.0	0.0	0.0	0.0	0.0	-49.2	0	0	0
1036 Cm Fish Ln	-49.2					•						,	
reverse: Decrement to proportionately distributed reduction in total amount of CFRLF being use		Inc	49.2	0.0	0.0	0.0	0.0	0.0	0.0	49.2	0	0	. 0
1004 Gen Fund	49.2	i i i											
		***	* Changes from F	Y05 - Gove	rnor's Am	nended to I	FY05 - Senate	****					
Replace GF with CFRLF		FndChg	0.0	0.0	0.0	0.0	0.0	0.0	0.0	0.0	0	0	0
1004 Gen Fund 1036 Cm Fish Ln	-149.6 149.6												
Fully fund GF amount of the PERS increase		Inc	167.9	167.9	0.0	0.0	0.0	0.0	0.0	0.0	0	0	0.
1004 Gen Fund	167.9				· ·		, J						
Sen Fin Amd: Replace GF with CFRLF		FndChg	0.0	0.0	0.0	0.0	0.0	0.0	0.0	0.0	. 0	0	0
1004 Gen Fund 1036 Cm Fish Ln	-167.9 167.9										* + 4		
		* * * * * Chang	ges from FY05 - G	overnor's A	mended t	o FY05 - C	Conference Co	mmittee	****				
Decrement Test Fish Receipts		Dec	-102.8	0.0	0.0	0.0	0.0	0.0	0.0	-102.8	0	0	0
1109 Test Fish	-102.8												
Replace GF with CFRLF	*	FndChg	0.0	0.0	0.0	0.0	0.0	0.0	0.0	0.0	0	0	0
1004 Gen Fund 1036 Cm Fish Ln	-149.6 149.6												
Fully fund GF amount of the PERS increase		Inc	167.9	167.9	0.0	0.0	0.0	0.0	0.0	0.0	0	0	0
1004 Gen Fund	167.9												
Sen Fin Amd: Replace GF with CFRLF		FndChg	0.0	0.0	0.0	0.0	0.0	0.0	0.0	0.0	0	0	0
1004 Gen Fund 1036 Cm Fish Ln	-167.9 167.9												
FY 05 Bargaining Unit Contract Terms: Super	rvisory Unit	SalAdj	10.0	10.0	0.0	0.0	0.0	0.0	0.0	0.0	0	0	. 0
1002 Fed Rcpts 1003 G/F Match 1004 Gen Fund	1.2 0.7 8.1											ر د	
•				* * * * * 05	Vetoes	****							e to the a

* * * * 05 Vetoes * * * * *

Numbers & Language

Agency: Department of Fish and Game

Appropriation: Commercial Fisheries

Allocation: Southeast Region Fisheries Management

Transaction Title	Trans Type	Total Expenditure	Personal Services	Travel	Services	Commodities	Capital Outlay	Grants	Misc	PFT	PPT	Tmp
ADN 11-5-0097 - Veto Reduction in Travel Funding	Veto	-2.8	0.0	-2.8	0.0	0.0	0.0	0.0	0.0	0	0	0
1004 Gen Fund -2.8												
ADN 11-5-0098 - Veto Reduction in State Vehicle Funding	Veto .	-1.7	0.0	0.0	-1.7	0.0	0.0	0.0	0.0	0	0	0
1004 Gen Fund -1.7												:

Numbers & Language

Agency: Department of Fish and Game

Appropriation:

Commercial Fisheries

Allocation:

Allocation:	Central Regio	n Fisheries	Managemen	ıt							
	<u>O3Actual</u>	<u>04MgtPln</u>	04SupRPL	Gov Amd	House	Senate	Enacted	Bills	OpInCap	O5Budget	O4MgtPln to O5Budget
Total	5,924.1	6,171.7	0.0	6,005.4	6,116.6	6,212.0	6,147.4	0.0	0.0	6,147.4	-24.3 -0.4 %
Objects of Expendit	ture:	•									
Personal Services	4,245.4	4,541.0	0.0	4,457.2	4,557.2	4,663.8	4,676.9	0.0	0.0	4,676.9	135.9 3.0 %
Travel	167.4	188.9	0.0	178.4	188.9	178.4	174.4	0.0	0.0	174.4	-14.5 -7.7 %
Services	1,071.5	1,180.2	0.0	1,130.2	1,180.2	1,130.2	1,127.8	0.0	0.0	1,127.8	-52.4 -4.4 %
Commodities	294.4	242.1	0.0	220.1	242.1	220.1	220.1	0.0	0.0	220.1	-22.0 -9.1 %
Capital Outlay	145.4	19.5	0.0	19.5	19.5	19.5	19.5	0.0	0.0	19.5	0.0
Grants, Benefits	0.0	0.0	0.0	0.0	0.0	0.0	0.0	0.0	0.0	0.0	0.0
Miscellaneous	0.0	0.0	0.0	0.0	-71.3	0.0	-71.3	0.0	0.0	-71.3	-71.3
Funding Sources:									•		
G 1004 Gen Fund	5,272.7	5,516.6	0.0	5,334.1	5,166.6	5,142.7	5,149.4	0.0	0.0	5,149.4	-367.2 -6.7 %
O 1036 Cm Fish Ln	0.0	0.0	0.0	0.0	350.0	398.0	398.0	0.0	0.0	398.0	398.0 100.0 %
O 1109 Test Fish	651.4	655.1	0.0	671.3	600.0	671.3	600.0	0.0	0.0	600.0	-55.1 -8.4 %
Positions:					.*						
Perm Full Time	48	48	0	45	48	45	45	0	0	45	-3 -6.3 %
Perm Part Time	116	116	0	108	109	108	108	0	. 0	108	-8 -6.9 %
Temporary	. 5	5.	. 0	. 0	5	. 0	0	0	0 .	0	-5 -100.0 %

Numbers & Language

Agency: Department of Fish and Game

Appropriation: Commercial Fisheries

Allocation:

Central Region Fisheries Management

ransaction Title	Trans Type	Total Expenditure	Personal Services	Travel	Services	Commodities	Capital Outlay	Grants	Misc	PFT	PPT	Tmp
		*****	Y04 - Conf	erence C	ommittee *	****						
Y04 Conference Committee	ConfCom	5,922.7	4,494.9	176.9	827.8	214.1	19.5	0.0	189.5	47	116	5
1004 Gen Fund 5,267 1109 Test Fish 655												
	* * * * * Cha	nges from FY04 -	Conference	Committ	ee to FY04	I - Managemer	nt Plan * *	***				
ludget Implementation Revision, ADN 11-4-0057	LIT	0.0	46.1	10.0	109.5	23.9	0.0	0.0	-189.5	0	0	0
dd PCN 11-4018 Back to FY04 Budget, ADN 11-4-00	65 PosAdj	0.0	0.0	0.0	0.0	0.0	0.0	0.0	0.0	1	0	0
ransfer In General Fund from Headquarters Fisheries Igmt Component, ADN 11-4-0066	Trln	249.0	0.0	2.0	242.9	4.1	0.0	0.0	0.0	0	0	0
1004 Gen Fund 249	.0											
	* * * * * Cha	anges from FY04 -	Manageme	ent Plan t	o FY05 - G	Sovernor's Ame	ended * *	* * *				
Changes to Retirement and Other Personal Services	SalAdj	16.2	16.2	0.0	0.0	0.0	0.0	0.0	0.0	0	0	0
1109 Test Fish	.2											
ransfer Out Seven PCNs to the Special Projects Component	TrOut	0.0	0.0	0.0	0.0	0.0	0.0	0.0	0.0	0	-7	0
Decrement General Fund and PCNs	Dec	-182.5	-100.0	-10.5	-50.0	-22.0	0.0	0.0	0.0	-3	-1	-5
1004 Gen Fund -182	.5											
	*	* * * * Changes fro	m FY05 - G	overnor's	s Amended	d to House * *	* * *					
Deny General Fund Decrement and PCNs	Inc	182.5	100.0	10.5	50.0	22.0	0.0	0.0	0.0	3	1	5
1004 Gen Fund 182	.5											
Replace GF with CFRLF	FndChg	0.0	0.0	0.0	0.0	0.0	0.0	0.0	0.0	0	0	0
1004 Gen Fund -422 1036 Cm Fish Ln 422												
Decrement Test Fish Receipts	Dec	-71.3	0.0	0.0	0.0	0.0	0.0	0.0	-71.3	0	0	- 0
1109 Test Fish -71	.3										٠.	
Decrement to proportionately distribute the reduction in otal amount of CFRLF being used	n Dec	-72.2	0.0	0.0	0.0	0.0	0.0	0.0	-72.2	. 0	0	. 0
1036 Cm Fish Ln -72	.2											

Numbers & Language

Agency: Department of Fish and Game

Appropriation: Commercial Fisheries

Allocation:

Central Region Fisheries Management

Transaction Title	Trans Type	Total Expenditure	Personal Services	Travel	Services	Commodities	Capital Outlay	Grants	Misc	PFT	PPT	Tmp
	*	* * * * Changes from	n FY05 - G	overnor's	Amended	to House * * '	**					
reverse: Decrement to proportionately distribute the reduction in total amount of CFRLF being used	Inc	72.2	0.0	0.0	0.0	0.0	0.0	0.0	72.2	0	0	0
1004 Gen Fund 72.2												
	***	* Changes from F	/05 - Gove	nor's Am	ended to F	-Y05 - Senate	****					
Replace GF with CFRLF	FndChg	0.0	0.0	0.0	0.0	0.0	0.0	0.0	0.0	0	0	0
1004 Gen Fund -191.9 1036 Cm Fish Ln 191.9												
Fully fund GF amount of the PERS increase	Inc	206.1	206.1	0.0	0.0	0.0	0.0	0.0	0.0	0	. 0	0
1004 Gen Fund 206.1												
FY 05 Bargaining Unit Contract Terms: LTC and all PSEA Units	SalAdj	0.5	0.5	0.0	0.0	0.0	0.0	0.0	0.0	0	0	0
1004 Gen Fund 0.5			-						S 2			
Sen Fin Amd: Replace GF with CFRLF	FndChg	0.0	0.0	0.0	0.0	0.0	0.0	0.0	0.0	0	0	0
1004 Gen Fund -206.1 1036 Cm Fish Ln 206.1			* .									
	* * * * * Chan	ges from FY05 - Go	vernor's Ar	nended t	o FY05 - C	onference Co	mmittee	* * * * *				
Decrement Test Fish Receipts	Dec	-71.3	0.0	0.0	0.0	0.0	0.0	0.0	-71.3	0	0	0,
1109 Test Fish -71.3											,	
Replace GF with CFRLF	FndChg	0.0	0.0	0.0	0.0	0.0	0.0	0.0	0.0	. '0	0	. 0
1004 Gen Fund -191.9 1036 Cm Fish Ln 191.9												
Fully fund GF amount of the PERS increase	Inc	206.1	206.1	0.0	0.0	0.0	0.0	0.0	0.0	0	0	0
1004 Gen Fund 206.1								. *				
FY 05 Bargaining Unit Contract Terms: LTC and all PSEA Units	SalAdj	0.5	0.5	0.0	0.0	0.0	0.0	0.0	0.0	0	0	0
1004 Gen Fund 0.5												
Sen Fin Amd: Replace GF with CFRLF	FndChg	0.0	0.0	0.0	0.0	0.0	0.0	0.0	0.0	0	0	0
1004 Gen Fund -206.1 1036 Cm Fish Ln 206.1			•						•	Say Say		
FY 05 Bargaining Unit Contract Terms: Supervisory Unit	SalAdj	13.1	13.1	0.0	0.0	0.0	0.0	0.0	0.0	0	,0	0
1004 Gen Fund 13.1		•		. = ".								

Numbers & Language

Agency: Department of Fish and Game

Appropriation: Commercial Fisheries

Allocation: Central Region Fisheries Management

Transaction Title	Trans Type	Total Expenditure	Personal Services	Travel	Services	Commodities	Capital Outlay	Grants	Misc	PFT	PPT	Tmp	
			* * * * * 05	5 Vetoes	****								_
ADN 11-5-0099 - Veto Reduction in Travel Funding	Veto	-4.0	0.0	-4.0	0.0	0.0	0.0	0.0	0.0	0	0	0	
1004 Gen Fund -4.0													
ADN 11-5-0100 - Veto Reduction in State Vehicle Funding	Veto	-2.4	0.0	0.0	-2.4	0.0	0.0	0.0	0.0	0	0	0	
1004 Gen Fund -2.4													

Numbers & Language

Agency: Department of Fish and Game

Appropriation:

Commercial Fisheries

Allocation:	AYK Region F	isheries Ma	ınagement								
	<u> 03Actual</u>	<u>04MgtPln</u>	O4SupRPL	Gov Amd	<u>House</u>	<u>Senate</u>	<u>Enacted</u>	Bills	OpInCap	O5Budget	O4MqtPln to O5Budget
Total	4,116.2	4,243.9	0.0	4,053.7	4,989.6	4,193.7	4,198.6	0.0	0.0	4,198.6	-45.3 -1.1 %
Objects of Expendit	ture:						•				
Personal Services	2,859.7	2,896.6	0.0	2,817.8	2,897.1	2,957.8	2,967.5	0.0	0.0	2,967.5	70.9 2.4 %
Travel	166.4	201.2	0.0	190.6	201.2	190.6	187.6	0.0	0.0	187.6	-13.6 -6.8 %
Services	607.9	775.2	0.0	688.2	775.2	688.2	686.4	0.0	0.0	686.4	-88.8 -11.5 %
Commodities	357.5	334.4	0.0	320.6	334.4	320.6	320.6	0.0	0.0	320.6	-13.8 -4.1 %
Capital Outlay	124.7	36.5	0.0	36.5	36.5	36.5	36.5	0.0	0.0	36.5	0.0
Grants, Benefits	0.0	0.0	0.0	0.0	0.0	0.0	0.0	0.0	0.0	0.0	0.0
Miscellaneous	0.0	0.0	0.0	0.0	745.2	0.0	0.0	0.0	0.0	0.0	0.0
			1 1	÷							
Funding Sources:											
G 1004 Gen Fund	4,087.5	4,209.2	0.0	4,018.5	4,220.3	3,874.0	3,878.9	0.0	0.0	3,878.9	-330.3 -7.8 %
O 1007 I/A Rcpts	0.0	0.0	0.0	0.0	200.0	0.0	0.0	0.0	0.0	0.0	0.0
O 1036 Cm Fish Ln	0.0	0.0	0.0	0.0	534.1	284.5	284.5	0.0	0.0	284.5	284.5 100.0 %
O 1109 Test Fish	28.7	34.7	0.0	35.2	35.2	35.2	35.2	0.0	0.0	35.2	0.5 1.4 %
Positions:											
Perm Full Time	28	29	0	29	29	29	29	0	0	29	0
Perm Part Time	68	67	0	60	60	60	60	0	0	60	-7 -10.4 %
Temporary	5	5	0	0	5	0	. 0	0	0	0	-5 -100.0 %

Numbers & Language

Agency: Department of Fish and Game

Appropriation: Commercial Fisheries

Allocation:

AYK Region Fisheries Management

Transaction Title	Trans Type	Total Expenditure	Personal Services	Travel	Services	Commodities	Capital Outlay	Grants	Misc	PFŤ	PPT	Tmp
		*****	Y04 - Conf	erence C	ommittee *	***	-					
FY04 Conference Committee	ConfCom	4,124.9	2,893.5	. 197.1	521.5	328.9	36.5	0.0	147.4	28	68	. 5
1004 Gen Fund 4,090.2 1109 Test Fish 34.7												
	* * * * * Cha	anges from FY04 -	Conference	Committe	ee to FY04	I - Managemei	nt Plan *	* * * *				
Reduction of \$130.0 GF, Sec 1, Ch 83, SLA 03, P14, L9 (HB 75) ADN 11-4-0059	Veto04	-130.0	-111.9	-2.9	-10.2	-5.0	0.0	0.0	0.0	0	0	0
1004 Gen Fund -130.0		•										
Budget Implementation Revision, ADN 11-4-0058	LIT	0.0	115.0	5.0	21.0	6.4	0.0	0.0	-147.4	0	0	0
Status Change to FT for PCN 11-5050, ADN 11-4-0068	PosAdj	0.0	0.0	0.0	0.0	0.0	0.0	0.0	0.0	5 1	-1	0
Tranfer In General Fund from Headquarters Fisheries Mgmt Component, ADN 11-4-0067	Trin	249.0	0.0	2.0	242.9	4.1	0.0	0.0	0.0	0	0	0
1004 Gen Fund 249.0												2
	* * * * * Ch	anges from FY04 -	Manageme	ent Plan to	FY05 - G	overnor's Ame	ended * *	* * *				
Changes to Retirement and Other Personal Services Rates	SalAdj	0.5	0.5	0.0	0.0	0.0	0.0	0.0	0.0	0	. 0	0
1109 Test Fish 0.5												
Transfer Out Two PCNs to CIP Position Costs Component	TrOut	0.0	0.0	0.0	0.0	0.0	0.0	0.0	0.0	. 0	-2	. 0
Transfer Out Five PCNs to the Special Projects Component	TrOut	0.0	0.0	0.0	0.0	0.0	0.0	0.0	0.0	0	-5	. 0
Decrement General Fund and PCNs	Dec	-190.7	-79.3	-10.6	-87.0	-13.8	0.0	0.0	0.0	0	0	-5
1004 Gen Fund -190.7												
	*	* * * * Changes fro	m FY05 - G	overnor's	Amended	to House * *	* * *					
Deny General Fund Decrement and decrement of PCNs	Inc	190.7	79.3	10.6	87.0	13.8	0.0	0.0	0.0	0	0	5
1004 Gen Fund 190.7												
Add CFRLF from DEC & DCED (\$184.4 & \$196.8) & I/A funding from Sport Fish	Inc	581.2	0.0	0.0	0.0	0.0	0.0	0.0	581.2	0	0	0
1007 I/A Rcpts 200.0 1036 Cm Fish Ln 381.2												

Numbers & Language

Agency: Department of Fish and Game

Appropriation: Commercial Fisheries

Allocation:

AYK Region Fisheries Management

Transaction Title	٠.	Trans Type	Total Expenditure	Personal Services	Travel	Services	Commodities	Capital Outlay	Grants	Misc	PFT	PPT	Tmp
		* *	* * * Changes fro	m FY05 - G	overnor's	Amended	to House * * *	**					
Replace GF with CFRLF		FndChg	0.0	0.0	0.0	0.0	0.0	0.0	0.0	0.0	0	0	0 '
1004 Gen Fund 1036 Cm Fish Ln	-318.0 318.0												
Decrement to proportionately distribute the reduted amount of CFRLF being used	uction in	Dec	-165.1	0.0	0.0	0.0	0.0	0.0	0.0	-165.1	0	0	0
1036 Cm Fish Ln	-165.1						1						
reverse: Decrement to proportionately distribute reduction in total amount of CFRLF being used	e the	Inc	165.1	0.0	0.0	0.0	0.0	0.0	0.0	165.1	0	0	0
1004 Gen Fund	165.1												
HSE AMD: Add GF to purchase and operate SC the Porcupine River	DNAR in	Inc	164.0	0.0	0.0	0.0	0.0	0.0	0.0	164.0	. 0	0	0
1004 Gen Fund	164.0												
		***	* Changes from F	Y05 - Gove	rnor's Am	ended to	FY05 - Senate	* * * * *			•		
Replace GF with CFRLF		FndChg	0.0	0.0	0.0	0.0	0.0	0.0	0.0	0.0	0	0	0
1004 Gen Fund 1036 Cm Fish Ln	-144.5 144.5						•		٠.				
Fully fund GF amount of the PERS increase		Inc	140.0	140.0	0.0	0.0	0.0	0.0	0.0	0.0	0	0	0
1004 Gen Fund	140.0							* .					
Sen Fin Amd: Replace GF with CFRLF		FndChg	0.0	0.0	0.0	0.0	0.0	0.0	0.0	0.0	0 .	0	0
1004 Gen Fund 1036 Cm Fish Ln	-140.0 140.0												
		* * * * * Chang	es from FY05 - G	overnor's A	mended t	o FY05 - 0	Conference Co	mmittee	****				
Replace GF with CFRLF		FndChg	0.0	0.0	0.0	0.0	0.0	0.0	0.0	0.0	0	0	0
1004 Gen Fund 1036 Cm Fish Ln	-144.5 144.5												
Fully fund GF amount of the PERS increase		Inc	140.0	140.0	0.0	0.0	0.0	0.0	0.0	0.0	0	0	0
1004 Gen Fund	140.0												
Sen Fin Amd: Replace GF with CFRLF		FndChg	0.0	0.0	0.0	0.0	0.0	0.0	0.0	0.0	0	0	0
1004 Gen Fund 1036 Cm Fish Ln	-140.0 140.0												
								* *.					

Numbers & Language

Agency: Department of Fish and Game

Appropriation: Commercial Fisheries

Allocation: AYK Region Fisheries Management

Transaction Title		Trans Type	Total Expenditure	Personal Services	Travel	Services	Commodities	Capital Outlay	Grants	Misc	PFT	PPT	Tmp
		* * * * * Change	es from FY05 - G	overnor's A	mended 1	o FY05 - 0	Conference Co	mmittee	****				
FY 05 Bargaining Unit Contract Terms: S	upervisory Unit	SalAdj	9.7	9.7	0.0	0.0	0.0	0.0	0.0	0.0	0	. 0	0
1004 Gen Fund	9.7												
				* * * * * 05	5 Vetoes	****							
ADN 11-5-0101 - Veto Reduction in Trave	el Funding	Veto	-3.0	0.0	-3.0	0.0	0.0	0.0	0.0	0.0	0	0	0
1004 Gen Fund	-3.0												
ADN 11-5-0102 - Veto Reduction in State	Vehicle Funding	Veto	-1.8	0.0	0.0	-1.8	0.0	0.0	. 0.0	0.0	0	. 0	0
1004 Gen Fund	-1.8												

Numbers & Language

Agency: Department of Fish and Game

Appropriation:

Commercial Fisheries

Allocation:

Westward Region Fisheries Management

Allocation.	westward Reg	gion Fisheri	es managen	ient					•		
	<u>O3Actual</u>	<u>04MgtPln</u>	04SupRPL	Gov Amd	<u> House</u>	<u>Senate</u>	<u>Enacted</u>	Bills	OpInCap	<u>05Budget</u>	O4MgtPln to O5Budget
Total	6,396.9	6,769.5	0.0	6,690.6	6,723.3	6,914.6	6,747.5	0.0	0.0	6,747.5	-22.0 -0.3 %
Objects of Expendite	ure:										
Personal Services	4,767.7	5,123.8	0.0	4,866.4	5,030.6	5,090.4	5,102.5	0.0	0.0	5,102.5	-21.3 -0.4 %
Travel	157.2	194.0	0.0	182.5	194.0	182.5	178.6	0.0	0.0	178.6	-15.4 -7.9 %
Services	712.0	838.3	0.0	1,015.8	1,038.3	1,015.8	1,013.5	0.0	0.0	1,013.5	175.2 20.9 %
Commodities	682.5	588.4	0.0	606.5	608.4	606.5	606.5	0.0	0.0	606.5	18.1 3.1 %
Capital Outlay	77.5	25.0	0.0	19.4	25.0	19.4	19.4	0.0	0.0	19.4	-5.6 -22.4 %
Grants, Benefits	0.0	0.0	0.0	0.0	0.0	0.0	0.0	0.0	0.0	0.0	0.0
Miscellaneous	0.0	0.0	0.0	0.0	-173.0	0.0	-173.0	0.0	0.0	-173.0	-173.0
Funding Sources:						V					
G 1004 Gen Fund	5,678.6	5,458.5	0.0	5,252.8	5,075.5	5,064.0	5,069.0	0.0	0.0	5,069.0	-389.5 -7.1 %
O 1036 Cm Fish Ln	0.0	0.0	0.0	0.0	383.0	412.8	412.8	0.0	0.0	412.8	412.8 100.0 %
O 1109 Test Fish	718.3	1,311.0	0.0	1,437.8	1,264.8	1,437.8	1,265.7	0.0	0.0	1,265.7	-45.3 -3.5 %
Positions:					•						
Perm Full Time	53	50	0	43	43	43	43	0	0	43	-7 -14.0 %
Perm Part Time	87	81	0	79	79	79	79	0	0	79	-2 -2.5 %
Temporary	6	. 6	0	0	6	0	. 0	0	0	0	-6 -100.0 %

Numbers & Language

Agency: Department of Fish and Game

Appropriation: Commercial Fisheries

Allocation: Westward Region Fisheries Management

Transaction Title		Trans Type	Total Expenditure	Personal Services	Travel	Services	Commodities	Capital Outlay	Grants	Misc	PFT	PPT	Tmp
		· ·	* * * * * F	Y04 - Conf	erence C	ommittee *	***						
FY04 Conference Committee		ConfCom	7,004.5	5,153.9	194.0	838.3	588.4	25.0	0.0	204.9	50	81	6
1004 Gen Fund 1109 Test Fish	5,693.5 1,311.0												
		* * * * * Cha	nges from FY04 - 0	Conference	Committe	ee to FY04	- Managemer	it Plan * *	***				
Reduction of \$235.0 GF, Sec 1, Ch 83, St 11 (HB 75) ADN 11-4-0061	A 03, P14,	Veto04	-235.0	-235.0	0.0	0.0	0.0	0.0	0.0	0.0	0	0	0
1004 Gen Fund	-235.0												
udget Implementation Revision, ADN 11-	4-0060	LIT	0.0	204.9	0.0	0.0	0.0	0.0	0.0	-204.9	0	0	0
		* * * * * Cha	anges from FY04 -	Manageme	ent Plan to	FY05 - G	overnor's Ame	ended * *	* * *				
ine Item Transer to Meet Vacancy Guidel	ines	LIT	0.0	-120.0	0.0	120.0	0.0	0.0	0.0	0.0	0	0	0
hanges to Retirement and Other Personal ates	al Services	SalAdj	26.8	26.8	0.0	0.0	0.0	0.0	0.0	0.0	0	0	0
1109 Test Fish ransfer Out Seven PCNs to the Special I omponent	26.8 Projects	TrOut	0.0	0.0	0.0	0.0	0.0	0.0	0.0	0.0	-5	-2	0
ransfer Out Two PCNs to the CIP Positio	on Costs	TrOut	0.0	0.0	0.0	0.0	0.0	0.0	0.0	0.0	-2	. 0	0
ncrement Test Fish Authority	* **	Inc	100.0	0.0	0.0	80.0	20.0	0.0	0.0	0.0	0	0	0
1109 Test Fish	100.0												
ecrement General Fund and PCNs		Dec	-205.7	-164.2	-11.5	-22.5	-1.9	-5.6	0.0	0.0	0	0	-6
1004 Gen Fund	-205.7	•		•									
		*	* * * * Changes fro	m FY05 - G	overnor's	Amended	d to House * *	* * *					
eny General Fund Decrement and decre	ment of PCNs	Inc	205.7	164.2	11.5	22.5	1.9	5.6	0.0	0.0	0	0	6
1004 Gen Fund	205.7					:		* •					
Replace GF with CFRLF		FndChg	0.0	0.0	0.0	0.0	0.0	0.0	0.0	0.0	0	0	0
1004 Gen Fund 1036 Cm Fish Ln	-415.7 415.7												

Numbers & Language

Agency: Department of Fish and Game

Appropriation: Commercial Fisheries

Allocation:

Westward Region Fisheries Management

Transaction Title		Trans Type	Total Expenditure	Personal Services	Travel	Services	Commodities	Capital Outlay	Grants	Misc	PFT	PPT	Tmp	
		*	* * * * Changes fro	m FY05 - G	overnor's	Amended	to House * *	* * *						
Decrement Test Fish Receipts		Dec	-173.0	0.0	0.0	0.0	0.0	0.0	0.0	-173.0	0	0	0	
1109 Test Fish	-173.0													
Decrement to proportionately distribute the red total amount of CFRLF being used	luction in	Dec	-32.7	0.0	0.0	0.0	0.0	0.0	0.0	-32.7	0	0	0	
1036 Cm Fish Ln	-32.7													
reverse: Decrement to proportionately distributed reduction in total amount of CFRLF being used		Inc	32.7	0.0	0.0	0.0	0.0	0.0	0.0	32.7	0	0	0	
1004 Gen Fund	32.7													
		* * * *	* Changes from F	Y05 - Gove	rnor's Am	nended to	FY05 - Senate	* * * * *						
Replace GF with CFRLF		FndChg	0.0	0.0	0.0	0.0	0.0	0.0	0.0	0.0	0	0	0	
1004 Gen Fund 1036 Cm Fish Ln	-189.0 189.0									V	*			
Fully fund GF amount of the PERS increase		Inc	223.8	223.8	0.0	0.0	0.0	0.0	0.0	0.0	. 0	0	0	
1004 Gen Fund	223.8													
FY 05 Bargaining Unit Contract Terms: LTC an PSEA Units	d all	SalAdj	0.2	0.2	0.0	0.0	0.0	0.0	0.0	0.0	0	0	0	
1004 Gen Fund	0.2												•	
Sen Fin Amd: Replace GF with CFRLF		FndChg	0.0	0.0	0.0	0.0	0.0	0.0	0.0	0.0	0	0	0	
1004 Gen Fund 1036 Cm Fish Ln	-223.8 223.8						, t			,				
		* * * * * Chan	ges from FY05 - G	overnor's A	mended t	to FY05 - 0	Conference Co	ommittee	* * * * *					
Decrement Test Fish Receipts		Dec	-173.0	0.0	0.0	0.0	0.0	0.0	0.0	-173.0	0	· · 0	0	
1109 Test Fish	-173.0					•								
Replace GF with CFRLF		FndChg	0.0	0.0	0.0	0.0	0.0	0.0	0.0	0.0	0	0	. 0	
1004 Gen Fund 1036 Cm Fish Ln	-189.0 189.0												e de la companya de l	
Fully fund GF amount of the PERS increase		Inc	223.8	223.8	0.0	0.0	0.0	0.0	0.0	0.0	0	0	0	
1004 Gen Fund	223.8													
FY 05 Bargaining Unit Contract Terms: LTC an PSEA Units	d all	SalAdj	0.2	0.2	0.0	0.0	0.0	0:0	0.0	0.0	0	0	0	
1004 Gen Fund	0.2													

Numbers & Language

Agency: Department of Fish and Game

Appropriation: Commercial Fisheries

Allocation: Westward Region Fisheries Management

Transaction Title	Trans Type	Total Expenditure	Personal Services	Travel	Services	Commodities	Capital Outlay	Grants	Misc	PFT	PPT	Tmp
	* * * * * Chan	ges from FY05 - G	Governor's A	mended	to FY05 - (Conference Co	mmittee	****				
Sen Fin Amd: Replace GF with CFRLF	FndChg	0.0	0.0	0.0	0.0	0.0	0.0	0.0	0.0	0	0	0 "
1004 Gen Fund -223.8 1036 Cm Fish Ln 223.8												
FY 05 Bargaining Unit Contract Terms: Confidential	SalAdj	0.6	0.6	0.0	0.0	0.0	0.0	0.0	0.0	0	0	0
1004 Gen Fund 0.6												
FY 05 Bargaining Unit Contract Terms: Supervisory Unit	SalAdj	11.5	11.5	0.0	0.0	0.0	0.0	0.0	0.0	0	0	0
1004 Gen Fund 10.6 1109 Test Fish 0.9												
			* * * * * 0	5 Vetoes	****							
ADN 11-5-0115 - Veto Reduction in Travel Funding	Veto	-3.9	0.0	-3.9	0.0	0.0	0.0	0.0	0.0	0	0	0
1004 Gen Fund -3.9												
ADN 11-5-0116 - Veto Reduction in State Vehicle Funding	y Veto	-2.3	0.0	0.0	-2.3	0.0	0.0	0.0	0.0	0	0	· 0 ,
1004 Gen Fund -2.3												

Numbers & Language

Appropriation:	Commercial Fis	sheries										
Allocation:	Headquarters 03Actual	Fisheries N 04MgtPln	/lanagement 04SupRPL	Gov_Amd	House	Senate	<u>Enacted</u>	Bills	OpInCap	05Budget	O4MgtPln to O5Budget	-
Total	3,447.4	2,970.3	0.0	2,778.7	2,970.3	2,860.3	2,862.3	0.0	0.0	2,862.3	-108.0 -3.6	*
Objects of Expenditu	ure:									•		,
Personal Services	1,999.9	1,632.9	0.0	1,609.0	1,682.9	1,690.6	1,695.0	0.0	0.0	1,695.0	62.1 3.8	%
Travel	133.5	130.4	0.0	120.4	120.4	120.4	118.9	0.0	0.0	118.9	-11.5 -8.8	%
Services	910.7	1,101.9	0.0	954.2	1,071.9	954.2	953.3	0.0	0.0	953.3	-148.6 -13.5	%
Commodities	142.0	90.1	0.0	80.1	80.1	80.1	80.1	0.0	0.0	80.1	-10.0 -11.1	%
Capital Outlay	261.3	15.0	0.0	15.0	15.0	15.0	15.0	0.0	0.0	15.0	0.0	
Grants, Benefits	0.0	0.0	0.0	0.0	0.0	0.0	0.0	0.0	0.0	0.0	0.0	
Miscellaneous	0.0	0.0	0.0	0.0	0.0	0.0	0.0	0.0	0.0	0.0	0.0	
									•			
Funding Sources:												
G 1004 Gen Fund	3,013.8	2,236.7	0.0	2,045.1	2,102.5	1,972.0	1,974.0	0.0	0.0	1,974.0	-262.7 -11.7	%
O 1024 Fish/Game	83.6	383.6	0.0	383.6	383.6	383.6	383.6	0.0	0.0	383.6	0.0	
O 1036 Cm Fish Ln	0.0	0.0	0.0	0.0	134.2	274.7	274.7	0.0	0.0	274.7	274.7 100.0	%
O 1156 Rcpt Svcs	350.0	350.0	0.0	350.0	350.0	230.0	230.0	0.0	0.0	230.0	-120.0 -34.3	%
Positions:	· · · · · · · · · · · · · · · · · · ·			, ,								
Perm Full Time	39	27	• • 0	26	27	26	26	0	0	26	-1 -3.7	
Perm Part Time	2	2	0	1	2	1	1	0	0	1	-1 -50.0	%
Temporary	0, 1	0	0	0	0	0	0	0	0	. 0	0	

Numbers & Language

Agency: Department of Fish and Game

Appropriation: Commercial Fisheries

Allocation: Headquarters Fisheries Management

Transaction Title	Trans Type	Total Expenditure	Personal Services	Travel	Services	Commodities	Capital Outlay	Grants	Misc	PFT	PPT	Tmp
		****	FY04 - Conf	ference C	ommittee 1	****						
Y04 Conference Committee	ConfCom	3,603.3	2,173.7	134.4	1,078.6	98.3	15.0	0.0	103.3	37	2	0
1004 Gen Fund 2,869.7 1024 Fish/Game 383.6 1156 Rept Sves 350.0						ta e						
	* * * * * Chan	ges from FY04 -	Conference	Committ	ee to FY04	- Managemer	nt Plan * *	***				
eduction of \$135.0 GF, Sec 1, Ch 83, SLA 03, P14, 13, (HB 75) ADN 11-4-0054	Veto04	-135.0	0.0	0.0	-135.0	0.0	0.0	0.0	0.0	0	0	0
1004 Gen Fund -135.0									X			
udget Implementation Revision, ADN 11-4-0062	LIT	0.0	0.0	0.0	103.3	0.0	0.0	0.0	-103.3	0	0	0
ransfer of Funds Needed to Bring Personal Services lithin Vacancy Factory Guidelines, ADN 11-4-0071	LIT	0.0	-100.0	0.0	100.0	0.0	0.0	0.0	0.0	0	.0	0
ansfer General Fund from Headquarters Fisheries gmt Component to Central Region Fisheries anagement	TrOut	-249.0	-220.4	-2.0	-22.5	-4.1	0.0	0.0	0.0	0	0	0 .
1004 Gen Fund -249.0			•									
anfer General Fund from Headquarters Fisheries Mgmt omponent to AYK Region Fisheries Management	TrOut	-249.0	-220.4	-2.0	-22.5	-4.1	0.0	0.0	0.0	0	0	0
1004 Gen Fund -249.0												
ansfer Out 10 PFT PCNs to Special Projects omponent, ADN 11-4-0070	TrOut	0.0	0.0	0.0	0.0	0.0	0.0	0.0	0.0	-10	0	0
	* * * * * Char	nges from FY04	- Manageme	ent Plan t	o FY05 - G	Sovernor's Ame	ended * *	* * *				
ne Item Transfer to Meet Vacancy Requirements	LIT	0.0	50.0	-10.0	-30.0	-10.0	0.0	0.0	0.0	0	0	0
ecrement General Fund and PCNs	Dec	-191.6	-73.9	0.0	-117.7	0.0	0.0	0.0	0.0	-1	-1	0
1004 Gen Fund -191.6	and the second								•			-
	**	* * * Changes from	om FY05 - G	overnor's	s Amende	d to House * *	* * *					
eny General Fund Decrement and decrement of PCNs	Inc	191.6	73.9	0.0	117.7	0.0	0.0	0.0	0.0	1	. 1	0
1004 Gen Fund 191.6										•	•	-
eplace GF with CFRLF	FndChg	0.0	0.0	0.0	0.0	0.0	0.0	0.0	0.0	0	0	0
1004 Gen Fund -161.9 1036 Cm Fish Ln 161.9												

Numbers & Language

Agency: Department of Fish and Game

Appropriation: Commercial Fisheries

Allocation:

Headquarters Fisheries Management

Transaction Title	<u>.</u>	Trans Type	Total Expenditure	Personal Services	Travel	Services	Commodities	Capital Outlay	Grants	Misc	PFT	PPT	Tmp	
			* * * * * Changes fro	om FY05 - G	Governor's	s Amende	d to House * *	***						
Decrement to proportionately distribute the rectoral amount of CFRLF being used	uction in	Dec	-27.7	0.0	0.0	0.0	0.0	0.0	0.0	-27.7	0	0	0	
1036 Cm Fish Ln	-27.7	*							•					
reverse: Decrement to proportionately distribureduction in total amount of CFRLF being used		Inc	27.7	0.0	0.0	0.0	0.0	0.0	0.0	27.7	0	0	0	
1004 Gen Fund	27.7					4.0	•							
		***	* * Changes from F	Y05 - Gove	rnor's An	nended to	FY05 - Senate	e * * * *						
Replace GF with CFRLF		FndChg	0.0	0.0	0.0	0.0	0.0	0.0	0.0	0.0	. 0	. 0	0	
1004 Gen Fund 1036 Cm Fish Ln	-73.6 73.6													
Fully fund GF amount of the PERS increase		Inc	81.1	81.1	0.0	0.0	0.0	0.0	0.0	0.0	0	0	0	
1004 Gen Fund	81.1													
Fund change to free up RSS to fully fund the increase in the Commercial Fish Entry Commi appropriation		FndChg	0.0	0.0	0.0	0.0	0.0	0.0	0.0	0.0	· · · 0	0	0	
1036 Cm Fish Ln 1156 Rcpt Svcs	120.0 -120.0													
FY05 Non-Covereds Health Insurance		SalAdj	0.5	0.5	0.0	0.0	0.0	0.0	0.0	0.0	0	0	, 0	
1004 Gen Fund	0.5													
Sen Fin Amd: Replace GF with CFRLF		FndChg	0.0	0.0	0.0	0.0	0.0	0.0	0.0	0.0	0	0	0	
1004 Gen Fund 1036 Cm Fish Ln	-81.1 81.1													
		* * * * * Cha	nges from FY05 - G	overnor's A	mended 1	to FY05 - 0	Conference Co	ommittee	****					•
Replace GF with CFRLF		FndChg	0.0	0.0	0.0	0.0	0.0	0.0	0.0	0.0	0	0	. 0	
1004 Gen Fund 1036 Cm Fish Ln	-73.6 73.6							* * * * * * * * * * * * * * * * * * * *						
Fully fund GF amount of the PERS increase		Inc	81.1	81.1	0.0	0.0	0.0	0.0	0.0	0.0	0	0	0	
1004 Gen Fund	81.1												100	
Fund change to free up RSS to fully fund the increase in the Commercial Fish Entry Commi appropriation		FndChg	0.0	0.0	0.0	0.0	0.0	0.0	0.0	0.0	0	0	0	
1036 Cm Fish Ln	120.0													

Numbers & Language

Agency: Department of Fish and Game

Appropriation: Commercial Fisheries

Allocation: Headquarters Fisheries Management

Transaction Title	Trans Type	Total Expenditure	Personal Services	Travel	Services	Commodities	Capital Outlay	Grants	Misc	PFT	PPT	Tmp	
	* * * * * Ch	nanges from FY05 -	Governor's A	Amended	to FY05 - (Conference Co	ommittee	****					
1156 Rcpt Svcs -120	0.0												
FY05 Non-Covereds Health Insurance	SalAdj	0.5	0.5	0.0	0.0	0.0	0.0	0.0	0.0	0	. 0	0	
1004 Gen Fund).5						2 - 1						
Sen Fin Amd: Replace GF with CFRLF	FndChg	0.0	0.0	0.0	0.0	0.0	0.0	0.0	0.0	0	0	0	
1004 Gen Fund -81 1036 Cm Fish Ln 81													
FY 05 Bargaining Unit Contract Terms: Supervisory Un	nit SalAdj	4.4	4.4	0.0	0.0	0.0	0.0	0.0	0.0	0	0	0	
1004 Gen Fund 4	1.4												
			*****0	5 Vetoes	****								
ADN 11-5-0117 - Veto Reduction in Travel Funding	Veto	-1.5	0.0	-1.5	0.0	0.0	0.0	0.0	0.0	0	0	. 0	
1004 Gen Fund -1	1.5												
ADN 11-5-0118 - Veto Reduction in State Vehicle Fund	ling Veto	-0.9	0.0	0.0	-0.9	0.0	0.0	0.0	0.0	0	. 0	0	
1004 Gen Fund -0	0.9												

Numbers & Language

Appropriation:	Commercial Fis	sheries										
Allocation:	Fisheries Dev	elopment										
	O3Actual	04MgtPln	04SupRPL	Gov Amd	<u> House</u>	<u>Senate</u>	<u>Enacted</u>	Bills	<u>OpInCap</u>	<u>05Budget</u>	04MqtPln to 0	<u>5Budget</u>
Total	2,307.7	2,392.9	0.0	2,276.6	2,319.1	2,373.1	2,374.7	0.0	0.0	2,374.7	-18.2	-0.8 %
Objects of Expendi	ture:											
Personal Services	1,747.4	1,948.7	0.0	1,915.3	1,915.3	2,011.8	2,016.1	0.0	0.0	2,016.1	67.4	3.5 %
Travel	64.3	69.0	0.0	49.0	49.0	49.0	47.3	0.0	0.0	47.3	-21.7	-31.4 %
Services	328.9	254.3	0.0	239.3	247.0	239.3	238.3	0.0	0.0	238.3	-16.0	-6.3 %
Commodities	148.4	108.9	0.0	61.0	95.8	61.0	61.0	0.0	0.0	61.0	-47.9	-44.0 %
Capital Outlay	18.7	12.0	0.0	12.0	12.0	12.0	12.0	0.0	0.0	12.0	0.0	
Grants, Benefits	0.0	0.0	0.0	0.0	0.0	0.0	0.0	0.0	0.0	0.0	0.0	e version de la company
Miscellaneous	0.0	0.0	0.0	0.0	0.0	0.0	0.0	0.0	0.0	0.0	0.0	
									•			
Funding Sources:												
G 1004 Gen Fund	2,307.7	2,390.6	0.0	2,276.6	2,169.7	2,194.7	2,196.3	0.0	0.0	2,196.3	-194.3	-8.1 %
O 1036 Cm Fish Ln	0.0	0.0	0.0	0.0	149.4	178.4	178.4	0.0	0.0	178.4	178.4	100.0 %
O 1108 Stat Desig	0.0	2.3	0.0	0.0	0.0	0.0	0.0	0.0	0.0	0.0	-2.3	-100.0 %
Positions:					. •							
Perm Full Time	27	28	0	27	27	27	27	0	0	27	-1	-3.6 %
Perm Part Time	6	6	0	6	6	6	6	0	0	6.	0	
Temporary	2	0	. 0	. 0	0 .	0	0	0	0	0	0	

Numbers & Language

Agency: Department of Fish and Game

Appropriation: Commercial Fisheries

Allocation:

Fisheries Development

Transaction Title	Trans Type	Total Expenditure	Personal Services	Travel	Services	Commodities	Capital Outlay	Grants	Misc	PFT	PPT	Tmp	
		****	FY04 - Con	ference C	Committee	* * * *							
FY04 Conference Committee	ConfCom	2,392.9	1,948.7	69.0	254.3	108.9	12.0	0.0	0.0	28	. 6	0	
1004 Gen Fund 2,390.6 1108 Stat Desig 2.3			: .					- - -	· .				
	* * * * * Cha	anges from FY04	Managem	ent Plan t	to FY05 - C	Governor's Am	ended * *	***					
Decrement General Fund and SDPR Authority	Dec	-44.8	0.0	0.0	-10.0	-34.8	0.0	ó.0	0.0	0	0	. 0	
1004 Gen Fund -42.5 1108 Stat Desig -2.3									e e				
Decrement General Fund per HB208 and PCN 11-6150	Dec	-71.5	-33.4	-20.0	-5.0	-13.1	0.0	0.0	0.0	-1	0	. 0	
1004 Gen Fund -71.5													
	*:	* * * * Changes fro	m FY05 - 0	Governor'	s Amende	d to House * *	* * *						
Replace General Fund Portion of the Decrement	Inc	42.5	0.0	0.0	7.7	34.8	0.0	0.0	0.0	0	0-	0	
1004 Gen Fund 42.5													
Replace GF with CFRLF	FndChg	0.0	0.0	0.0	0.0	0.0	0.0	0.0	0.0	0	0	.0	
1004 Gen Fund -180.2 1036 Cm Fish Ln 180.2													
Decrement to proportionately distribute the reduction in total amount of CFRLF being used	Dec	-30.8	0.0	0.0	0.0	0.0	0.0	0.0	-30.8	0	0	0	
1036 Cm Fish Ln -30.8			4										
reverse: Decrement to proportionately distribute the reduction in total amount of CFRLF being used	inc	30.8	0.0	0.0	0.0	0.0	0.0	0.0	30.8	. 0	0	0	
1004 Gen Fund 30.8													
	***	* Changes from F	Y05 - Gove	ernor's Ar	nended to	FY05 - Senate	e * * * *						
Replace GF with CFRLF	FndChg	0.0	0.0	0.0	0.0	0.0	0.0	0.0	0.0	0	٥	. 0	
1004 Gen Fund -81.9 1036 Cm Fish Ln 81.9			7	0.0	0.0	0.0	0.0	0.0			v		
Fully fund GF amount of the PERS increase	Inc	96.5	96.5	0.0	0.0	0.0	0.0	0.0	0.0	0	0	0	
1004 Gen Fund 96.5									•				
Sen Fin Amd: Replace GF with CFRLF	FndChg	0.0	0.0	0.0	0.0	0.0	0.0	0.0	0.0	0	0	.0	
1004 Gen Fund -96.5 1036 Cm Fish Ln 96.5									•				


Numbers & Language

Agency: Department of Fish and Game

Appropriation: Commercial Fisheries

Allocation: Fisheries Development

Transaction Title		Trans Type	Total Expenditu	Persona ere Services		Services	Commodities	Capital Outlay	Grants	Misc	PFT	PPT	Tmp	
	*	* * * * * Chan	iges from FY	05 - Governor's	Amended	to FY05 - 0	Conference C	ommittee	****					
Replace GF with CFRLF		FndChg		0.0 , 0.0	0.0	0.0	0.0	0.0	0.0	0.0	0	0	0	
1004 Gen Fund 1036 Cm Fish Ln	-81.9 81.9													
Fully fund GF amount of the PERS increase		/ Inc		96.5 96.5	0.0	0.0	0.0	0.0	0.0	0.0	0	0	0	
1004 Gen Fund	96.5	-	*											
Sen Fin Amd: Replace GF with CFRLF		FndChg		0.0	0.0	0.0	0.0	0.0	0.0	0.0	: 0	0	0	
1004 Gen Fund 1036 Cm Fish Ln	-96.5 96.5													
FY 05 Bargaining Unit Contract Terms: Supervi	sory Unit	SalAdj		4.3 4.3	0.0	0.0	0.0	0.0	0.0	0.0	0	0	0 ·	
1004 Gen Fund	4.3											•		
				****	05 Vetoes	****								
ADN 11-5-0119 - Veto Reduction in Travel Fund	ding	Veto		-1.7 0.0	-1.7	0.0	0.0	0.0	0.0	0.0	0	0	0	.,
1004 Gen Fund	-1.7													
ADN 11-5-0120 - Veto Reduction in State Vehic	le Funding	Veto		-1.0 0.0	0.0	-1.0	0.0	0.0	0.0	0.0	. 0	0	0	
1004 Gen Fund	-1.0													



Numbers & Language

Agency: Department of Fish and Game

Appropriation:

Commercial Fisheries

Allocation:

Commercial Fisheries Special Projects

Allocation: Co	mmercial F	isheries Spe	ecial Project	S								
	O3Actual	O4MgtPln	04SupRPL	Gov Amd	House	Senate	Enacted	<u>Bills</u>	OpInCap	O5Budget	04MqtPln to 05E	Budget
Total	12,982.5	17,027.8	188.0	18,736.2	18,736.2	18,736.6	18,752.9	0.0	0.0	18,752.9	1,725.1	10.1 %
Objects of Expenditure:						•						
Personal Services	8,930.9	8,989.0	0.0	10,322.4	10,322.4	10,322.8	10,339.1	0.0	0.0	10,339.1	1,350.1	15.0 %
Travel	456.8	652.0	0.0	652.0	652.0	652.0	652.0	0.0	0.0	652.0	0.0	
Services	2,593.6	5,994.4	0.0	6,369.4	6,369.4	6,369.4	6,369.4	0.0	0.0	6,369.4	375.0	6.3 %
Commodities	941.9	1,192.4	0.0	1,192.4	1,192.4	1,192.4	1,192.4	0.0	0.0	1,192.4	0.0	
Capital Outlay	59.3	200.0	0.0	200.0	200.0	200.0	200.0	0.0	0.0	200.0	0.0	
Grants, Benefits	0.0	0.0	0.0	0.0	0.0	0.0	0.0	0.0	0.0	0.0	0.0	
Miscellaneous	0.0	0.0	188.0	0.0	0.0	0.0	0.0	0.0	0.0	0.0	0.0	
					•							
Funding Sources:												
F 1002 Fed Rcpts	9,816.7	12,709.6	0.0	13,719.7	13,719.7	13,720.1	13,733.0	0.0	0.0	13,733.0	1,023.4	8.1 %
G 1004 Gen Fund	0.0	0.0	188.0	0.0	0.0	0.0	0.0	0.0	0.0	0.0	0.0	
O 1007 I/A Rcpts	1,203.1	1,023.4	0.0	1,666.9	1,666.9	1,666.9	1,669.3	0.0	0.0	1,669.3	645.9	63.1 %
O 1018 EVOS Trust	0.0	202.7	0.0	204.4	204.4	204.4	204.4	0.0	0.0	204.4	1.7	0.8 %
O 1024 Fish/Game	927.3	1,123.4	0.0	1,139.4	1,139.4	1,139.4	1,139.4	0.0	0.0	1,139.4	16.0	1.4 %
O 1108 Stat Desig	730.8	1,614.7	0.0	1,647.7	1,647.7	1,647.7	1,648.7	0.0	0.0	1,648.7	34.0	2.1 %
O 1156 Rcpt Svcs	304.6	354.0	0.0	358.1	358.1	358.1	358.1	0.0	0.0	358.1	4.1	1.2 %
Positions:					e e e e e e e e e e e e e e e e e e e					,		
Perm Full Time	69	. 81	0	80	80	80	80	0	0	80	-1	-1.2 %
Perm Part Time	161	160	0	175	175	175	175	0	. 0	175	15	9.4 %
Temporary	3	3	0	. 0	0	0	0	0	0	0	-3 -	100.0 %

Numbers & Language

Agency: Department of Fish and Game

Appropriation: Commercial Fisheries

Allocation:

Commercial Fisheries Special Projects

Transaction Title	Trans Type	Total Expenditure	Personal Services	Travel	Services	Commodities	Capital Outlay	Grants	Misc	PFT	PPT	Tmp
		****	FY04 - Con	ference C	Committee	****						
FY04 Conference Committee	ConfCom	17,027.8	8,739.0	652.0	6,244.4	1,192.4	200.0	0.0	0.0	70	163	3
1002 Fed Ropts 12,709.6 1007 I/A Ropts 1,023.4 1018 EVOS Trust 202.7 1024 Fish/Game 1,123.4 1108 Stat Desig 1,614.7 1156 Ropt Svos 354.0										**************************************		
	* * * * * Cha	anges from FY04 -	Conference	e Commit	tee to FY0	4 - Manageme	ent Plan *	* * * *				
Transfer of Funds Needed to Bring Personal Services Within Vacancy Factor Guidelines, ADN 11-4-0075	LIT	0.0	250.0	0.0	-250.0	0.0	0.0	0.0	0.0	0	0	0
Status Change to FT for PCNs 11-1317 and 11-1584, ADN 11-4-0073	PosAdj	0.0	0.0	0.0	0.0	0.0	0.0	0.0	0.0	2	-2	0
Transfer In 10 PFT PCNs from Headquarters Fisheries Mgmt Component, ADN 11-4-0072	Trln	0.0	0.0	0.0	0.0	0.0	0.0	0.0	0.0	10	0	0
Transfer Out PFT PCN 11-1773 to CIP Position Costs Component, ADN 11-4-0074	TrOut	0.0	0.0	0.0	0.0	0.0	0.0	0.0	0.0	-1	0	0
Transfer Out PPT PCN 11-1482 to CIP Position Costs Component, ADN 11-4-0111	TrOut	0.0	0.0	0.0	0.0	0.0	0.0	0.0	0.0	0	-1	0
	* * * * * Ch	anges from FY04	- Managem	ent Plan	to FY05 - 0	Governor's Am	nended *	* * * *				
Changes to Retirement and Other Personal Services Rates	SalAdj	433.4	433.4	0.0	0.0	0.0	0.0	0.0	0.0	0	,0	0
1002 Fed Rcpts 335.1 1007 I/A Rcpts 43.5 1018 EVOS Trust 1.7 1024 Fish/Game 16.0 1108 Stat Desig 33.0 1156 Rcpt Svcs 4.1												
Change Status Type for Three PCNs	PosAdj	0.0	0.0	0.0	0.0	0.0	0.0	0.0	0.0	` -3	3	0
Delete Six PCNs Excess to Program Needs	PosAdj	0.0	0.0	0.0	0.0	0.0	0.0	0.0	0.0	-3	0	-3
Transfer In Seven PCNs from Westward Region Fisheries Mgmt Component	Trln	0.0	0.0	0.0	0.0	0.0	0.0	0.0	0.0	5	2	. 0


Numbers & Language

Agency: Department of Fish and Game

Appropriation: Commercial Fisheries

Allocation: Commercial Fisheries Special Projects

Transaction Title		Trans Type	Total Expenditure	Personal Services	Travel	Services	Commodities	Capital Outlay	Grants	Misc	PFT	PPT	Tmp	
		* * * * * C	hanges from FY04	- Managem	ent Plan	o FY05 - C	Governor's Am	ended *	****					
Transfer In Seven PCNs from Central Region Fis Mgmt Component	heries	Trin	0.0	0.0	0.0	0.0	0.0	0.0	0.0	0.0	0	7	0	
Transfer In Five PCNs from AYK Region Fisherie Mgmt Component	S	Trln	0.0	0.0	0.0	0.0	0.0	0.0	0.0	0.0	0	5	0	,
Tranfer In PCN 11-1167 from the CIP Position Co Component	sts	Trin	0.0	0.0	0.0	0.0	0.0	0.0	0.0	0.0	1	0	0	
Transfer Out Three PCNs to the CIP Position Cos Component	ts .	TrOut	0.0	0.0	0.0	0.0	0.0	0.0	0.0	0.0	-1	-2	0	
Increase Federal and Inter-agency Authority		Inc	1,275.0	900.0	0.0	375.0	0.0	0.0	0.0	0.0	0	0	0	
1002 Fed Rcpts 1007 I/A Rcpts	675.0 600.0			* *										
		* * *	* * Changes from I	Y05 - Gov	ernor's A	nended to	FY05 - Senate	e * * * *						
FY05 Non-Covereds Health Insurance		SalAdj	0.4	0.4	0.0	0.0	0.0	0.0	0.0	0.0	0	į o	. 0	
1002 Fed Rcpts	0.4													
,		* * * * * Cha	nges from FY05 - 0	Governor's A	Amended	to FY05 -	Conference Co	ommittee	e * * * * *					
FY05 Non-Covereds Health Insurance		SalAdj	0.4	0.4	0.0	0.0	0.0	0.0	0.0	0.0	0	0	0	
1002 Fed Rcpts	0.4	•												
FY 05 Bargaining Unit Contract Terms: Supervisor	ry Unit	SalAdj	16.3	16.3	0.0	0.0	0.0	0.0	0.0	0.0	0	. 0	. 0	
1002 Fed Rcpts	12.9													
1007 I/A Ropts 1108 Stat Desig	2.4 1.0													
.			****	Total Oper	ating Sup	plemental 1	****							
Sec. 19(d), SB 283 Funding for Dive Fisheries pr for FY05, FY06, & FY07	ojects	Suppl	188.0	0.0	0.0	0.0	0.0	0.0	0.0	188.0	0	0	0	
1004 Gen Fund	188.0										-			



Numbers & Language

Agency: Department of Fish and Game

Appropriation:

Commercial Fisheries

Allocation:

Commercial Fish Capital Improvement Position Costs

Allocation:	Commercial F	sn Capitai i	mprovemen	t Position Co	osts			•				
	<u>O3Actual</u>	04MgtPln	04SupRPL	Gov Amd	House	<u>Senate</u>	Enacted	Bills	OpInCap	05Budget	04MqtPln to 05	<u>Budget</u>
Total	2,316.9	2,285.1	0.0	2,393.5	2,393.5	2,393.5	2,396.7	0.0	0.0	2,396.7	111.6	4.9 %
Objects of Expenditu	re:				:							
Personal Services	2,316.9	2,285.1	0.0	2,393.5	2,393.5	2,393.5	2,396.7	0.0	0.0	2,396.7	111.6	4.9 %
Travel	0.0	0.0	0.0	0.0	0.0	0.0	0.0	0.0	0.0	0.0	0.0	
Services	0.0	0.0	0.0	0.0	0.0	0.0	0.0	0.0	0.0	0.0	0.0	
Commodities	0.0	0.0	0.0	0.0	0.0	0.0	0.0	0.0	0.0	0.0	0.0	
Capital Outlay	0.0	0.0	0:0	0.0	0.0	0.0	0.0	0.0	0.0	0.0	0.0	
Grants, Benefits	0.0	0.0	0.0	0.0	0.0	0.0	0.0	0.0	0.0	0.0	0.0	•
Miscellaneous	0.0	0.0	0.0	0.0	0.0	0.0	0.0	0.0	0.0	0.0	0.0	
		•				₹ .						
Funding Sources:												
O 1061 CIP Rcpts	2,316.9	2,285.1	0.0	2,393.5	2,393.5	2,393.5	2,396.7	0.0	0.0	2,396.7	111.6	4.9 %
Positions:									1			
Perm Full Time	8	12	0	15	15	15	15	0	0	. 15	3	25.0 %
Perm Part Time	15	17	0	25	25	25	25	. 0	0 '	25	8	47.1 %
Temporary	. 0	0	. 0	. 0	Ó	0	0,	0	0	. 0		

Numbers & Language

Agency: Department of Fish and Game

Appropriation: Commercial Fisheries

Allocation: Commerc

Commercial Fish Capital Improvement Position Costs

Transaction Title	Trans Type	Total Expenditure	Personal Services	Travel	Services	Commodities	Capital Outlay	Grants	Misc	PFT	PPT	Tmp	
		****	FY04 - Con	ference (Committee	****		4 . *					
FY04 Conference Committee	ConfCom	2,285.1	2,285.1	0.0	0.0	0.0	0.0	0.0	0.0	12	15	0	
1061 CIP Rcpts 2,285.1													
	* * * * * Cha	anges from FY04 -	Conference	e Commit	tee to FY0	4 - Manageme	nt Plan *	****		•			
Status Change to PPT for PCN 11-1773, ADN 11-4-0113	PosAdj	0.0	0.0	0.0	0.0	0.0	0.0	0.0	0.0	-1	1	<u>.</u> 0	
Transfer In PFT PCN 11-1773 from Special Projects Component, ADN 11-4-0112	Trin	0.0	0.0	0.0	0.0	0.0	0.0	0.0	0.0	1	0	0	
Transfer In PPT PCN 11-1482 from Special Projects Component, ADN 11-4-0114	Triņ	0.0	0.0	0.0	0.0	0.0	0.0	0.0	0.0	0		0	
	* * * * * Ch	nanges from FY04	- Managem	ent Plan	to FY05 - 0	Governor's Am	ended *	***					
Changes to Retirement and Other Personal Services Rates	SalAdj	108.4	108.4	0.0	0.0	0.0	0.0	0.0	0.0	. 0	0	0	
1061 CIP Rcpts 108.4												•	
Transfer In Five PCNs from the Southeast Region Fisheries Mgmt Component	Trin	0.0	0.0	0.0	0.0	0.0	0.0	0.0	0.0	1	4	0	
Transfer In Two PCNs from Westward Region Fisheries Mgmt Component	Trin	. 0.0	0.0	0.0	0.0	0.0	0.0	0.0	0.0	2	. 0	0	
Transfer In Two PCNs from AYK Region Fisheries Mgmt Component	Trin	0.0	0.0	0.0	0.0	0.0	0.0	0.0	0.0	. 0	2	0	
Transfer In Three PCNs from the Special Projects Component	Trin	0.0	0.0	0.0	0.0	0.0	0.0	0.0	0.0	1	2	0	
Transfer Out PCN 11-1167 to the Special Projects Component	TrOut	0.0	0.0	0.0	0.0	0.0	0.0	0.0	0.0	-1	0	0	
	* * * * * Char	iges from FY05 - 0	Governor's A	mended	to FY05 -	Conference Co	ommittee	****					
FY 05 Bargaining Unit Contract Terms: Supervisory Unit	SalAdj	3.2	3.2	0.0	0.0	0.0	0.0	0.0	0.0	0	. 0	0	
1061 CIP Rcpts 3.2													

Numbers & Language

Agency: Department of Fish and Game


Appropriation:

Commercial Fisheries

Allocation:

Commercial Fish EVOS Restoration Projects

, modanom.				. 0,000							
	O3Actual	<u>04MgtPln</u>	<u>04SupRPL</u>	Gov Amd	<u>House</u>	Senate	Enacted	<u>Bills</u>	<u>OpInCap</u>	05Budget	O4MgtPln to O5Budget
Total	43.6	0.0	0.0	0.0	0.0	0.0	0.0	0.0	0.0	0.0	0.0
Objects of Expenditu	ure:					* . *		• .			
Personal Services	15.0	0.0	0.0	0.0	0.0	0.0	0.0	0.0	0.0	0.0	0.0
Travel	0.2	0.0	0.0	0.0	0.0	0.0	0.0	0.0	0.0	0.0	0.0
Services	0.0	0.0	0.0	0.0	0.0	0.0	0.0	0.0	0.0	0.0	0.0
Commodities	3.6	0.0	0.0	0.0	0.0	0.0	0.0	0.0	0.0	0.0	0.0
Capital Outlay	24.8	0.0	0.0	0.0	0.0	0.0	0.0	0.0	0.0	0.0	0.0
Grants, Benefits	0.0	0.0	0.0	0.0	0.0	0.0	0.0	0.0	0.0	0.0	0.0
Miscellaneous	0.0	0.0	0.0	0.0	0.0	0.0	0.0	0.0	0.0	0.0	0.0
Funding Sources:											
O 1018 EVOS Trust	43.6	0.0	0.0	0.0	0.0	0.0	0.0	0.0	0.0	0.0	0.0
Positions:											
Perm Full Time	0	0	0	. 0	0	0	0	0	0	0	. 0
Perm Part Time	2	0	0	0	0	0	0	0	0	0	0
Temporary	0	. O	0	, 0	0	0	0	0	0	. 0	0



Numbers & Language

Agency: Department of Fish and Game

Appropriation: Sp

Sport Fisheries

Allocation:

Sport Fisheries

Allocation: 5	port Fisherie	es .					S					
	<u>O3Actual</u>	<u>O4MgtPln</u>	<u>04SupRPL</u>	Gov Amd	House	<u>Senate</u>	<u>Enacted</u>	<u>Bills</u>	OpInCap	<u>05Budget</u>	04MgtPln to 05	Budget
Total	23,351.3	24,714.9	0.0	25,711.0	25,911.0	25,714.6	25,751.9	345.6	0.0	26,097.5	1,382.6	5.6 %
Objects of Expenditure:												
Personal Services	13,600.3	14,622.4	0.0	15,291.0	15,291.0	15,294.6	15,331.9	246.8	0.0	15,578.7	956.3	6.5 %
Travel	530.1	589.3	0.0	617.2	617.2	617.2	617.2	10.0	0.0	627.2	37.9	6.4 %
Services	7,100.1	7,922.9	0.0	8,559.0	8,759.0	8,559.0	8,559.0	65.0	0.0	8,624.0	701.1	8.8 %
Commodities	1,705.5	1,339.1	0.0	1,224.0	1,224.0	1,224.0	1,224.0	6.5	0.0	1,230.5	-108.6	-8.1 %
Capital Outlay	415.3	241.2	0.0	19.8	19.8	19.8	19.8	17.3	0.0	37.1	-204.1	-84.6 %
Grants, Benefits	0.0	0.0	0.0	0.0	0.0	0.0	0.0	0.0	0.0	0.0	0.0	
Miscellaneous	0.0	0.0	0.0	0.0	0.0	0.0	0.0	0.0	0.0	0.0	0.0	
Funding Sources:								*				
F 1002 Fed Rcpts	11,601.9	12,234.9	0.0	13,206.9	13,206.9	13,209.2	13,229.3	0.0	0.0	13,229.3	994.4	8.1 %
O 1007 I/A Rcpts	54.6	0.0	0.0	0.0	0.0	0.0	0.0	0.0	0.0	0.0	0.0	
O 1024 Fish/Game	11,654.6	12,437.8	0.0	12,461.9	12,661.9	12,463.2	12,480.4	345.6	0.0	12,826.0	388.2	3.1 %
O 1108 Stat Desig	40.2	42.2	0.0	42.2	42.2	42.2	42.2	0.0	0.0	42.2	0.0	****
Positions:												
Perm Full Time	159	158	0	165	165	165	165	4	0	169	11	7.0 %
Perm Part Time	203	170	0	168	168	168	168	1	0	169	-1	-0.6 %
Temporary	12	15	0	15	15	15	15	0	. 0	15	0	

Numbers & Language

Agency: Department of Fish and Game

Appropriation: Sport Fisheries Allocation:

Sport Fisheries

Transaction Title	Trans Type	Total Expenditure	Personal Services	Travel	Services	Commodities	Capital Outlay	Grants	Misc	PFT	PPT	Tmp	
		****	FY04 - Con	ference C	Committee	****							
FY04 Conference Committee	ConfCom	24,714.9	14,622.4	589.3	7,922.9	1,339.1	241.2	0.0	0.0	158	169	15	
1002 Fed Rcpts 12,234.9 1024 Fish/Game 12,437.8 1108 Stat Desig 42.2													
	* * * * * Cha	nges from FY04	- Conference	e Committ	ee to FY04	4 - Manageme	ent Plan *	* * * *					
Change Status of PCN 11-4017 from Part Time to Full Time ADN 11-4-0080	PosAdj	0.0	0.0	0.0	0.0	0.0	0.0	0.0	0.0	1	-1	0	
Change Status of PCN 11-4238 from Full Time to Part Time ADN 11-4-0081	PosAdj	0.0	0.0	0.0	0.0	0.0	0.0	0.0	0.0	-1	1	0	
Transfer In 4 PCNs from Special Projects Component ADN 11-4-0083	Trin	0.0	0.0	0.0	0.0	0,0	0.0	0.0	0.0	. 1	3	. 0	
Transfer Out PCN 11-1454 to Special Projects Component ADN 11-4-0076	TrOut	0.0	0.0	0.0	0.0	0.0	0.0	0.0	0.0	0	-1	0	
Transfer Out 2 PCNs to SF Habitat Component ADN 11-4-0078	TrOut	0.0	0.0	0.0	0.0	0.0	0.0	0.0	0.0	-1	-1	0	
	**** Ch	anges from FY04	- Managem	ent Plan t	to FY05 - 0	Governor's An	nended *	***					
Line Item Transfer	LIT	0.0	-32.6	27.9	341.2	-115.1	-221.4	0.0	0.0	. 0	0	0	
Changes to Retirement and Other Personal Services Rates	SalAdj	701.2	701.2	0.0	0.0	0.0	0.0	0.0	0.0	. 0	0	0	
1002 Fed Ropts 387.0 1024 Fish/Game 314.2						•							
Status of 3 PCNs from Part Time to Full Time	PosAdj	0.0	0.0	0.0	0.0	0.0	0.0	0.0	0.0	. 3	-3	0	
Status change of PCN 11-4267 from Full Time to Part Time	PosAdj	0.0	0.0	0.0	0.0	0.0	0.0	0.0	0.0	-1	1	0	
Transfer In 24 PCNs from Special Projects Component	Trln	0.0	0.0	0.0	0.0	0.0	0.0	0.0	0.0	7	- 17	0	
Transfer Out 16 PCNs to SF Special Projects Component	TrOut	0.0	0.0	0.0	0.0	0.0	0.0	0.0	0.0	-1	-15	0	
Transfer Out 3 PCNs to SF Habitat Component	TrOut	0.0	0.0	0.0	0.0	0.0	0.0	0.0	0.0	-1	-2	0	

Numbers & Language

Agency: Department of Fish and Game

Appropriation: Sport Fisheries

Allocation: Sport Fisheries

Transaction Title		Type	Expenditure	Services	Travel	Services	Commodities	Outlay	Grants	Misc	PFT	PPT	Tmp	
		* * * * * Ch	anges from FY04	- Managem	ent Plan	to FY05 - C	Governor's Am	ended *	* * * *					
Transfer Out Fish and Game Authority to SF Component	= Habitat	TrOut	-290.1	0.0	0.0	-290.1	0.0	0.0	0.0	0.0	. : 0	0	. 0	
1024 Fish/Game	-290.1													
Increase Federal Funds for Office Space Le	eases	Inc	500.0	0.0	0.0	500.0	0.0	0.0	0.0	0.0	0	0	0	
1002 Fed Rcpts	500.0													
AMD Increase Federal Funds for Office Spa	ice Leases	Inc	85.0	0.0	0.0	85.0	0.0	0.0	0.0	0.0	. 0	0	0	
1002 Fed Rcpts	85.0													
		*	* * * * Changes from	om FY05 - 0	Governor'	's Amende	d to House * *	* * *						
Increase F&G Funding to correspond with an I/A in Commercial Fisheries/AYK Region Fis Management		Inc	200.0	0.0	0.0	200.0	0.0	0.0	0.0	0.0	0	. 0	0	
1024 Fish/Game	200.0													
1024 131// Galile	200.0	* * * *	* * Changes from I	EV05 - Gove	ornor's Ar	mandad to	EV05 - Senate	. * * * * *						
								5				. *		
FY 05 Bargaining Unit Contract Terms: LTC a PSEA Units	and all	SalAdj	2.7	2.7	0.0	0.0	0.0	0.0	0.0	0.0	0	0	0	
1002 Fed Ropts 1024 Fish/Game	2.0 0.7													
FY05 Non-Covereds Health Insurance		SalAdj	0.9	0.9	0.0	0.0	0.0	0.0	0.0	0.0	0	0	. 0	
1002 Fed Rcpts 1024 Fish/Game	0.3 0.6			•							ţ			
		* * * * * Chan	ges from FY05 - 0	Governor's A	\mended	to FY05 - 0	Conference Co	ommittee	****					
FY 05 Bargaining Unit Contract Terms: LTC : PSEA Units	and all	SalAdj	2.7	2.7	0.0	0.0	0.0	0.0	0.0	0.0	0	, i 0	, 0	
1002 Fed Rcpts 1024 Fish/Game	2.0 0.7									÷				
FY05 Non-Covereds Health Insurance		SalAdj	0.9	0.9	0.0	0.0	0.0	0.0	0.0	0.0	0	0	0	
1002 Fed Rcpts 1024 Fish/Game	0.3 0.6													
FY 05 Bargaining Unit Contract Terms: Supe	ervisory Unit	SalAdj	37.3	37.3	0.0	0.0	0.0	0.0	0.0	0.0	0	0	0	
1002 Fed Rcpts 1024 Fish/Game	20.1 17.2													

Numbers & Language

Agency: Department of Fish and Game

Appropriation: Sport Fisheries
Allocation: Sport Fisheries

Transaction Title	Trans Type	Total Expenditure	Personal Services	Travel	Services	Commodities	Capital Outlay	Grants	Misc	PFT	PPT	Tmp
			****F	Y05 - Bills	3 * * * * *							
Ch. 70, SLA 2004 (HB 452) Guided Sport Fishing/ADFG & CFEC Records	FisNot	345.6	246.8	10.0	65.0	6.5	17.3	0.0	0.0	4	1	. 0
1024 Fish/Game 345.6												

Numbers & Language

Agency: Department of Fish and Game

Appropriation:

Sport Fisheries

Allocation:

Sport Fisheries Special Projects

Allocation:	Sport Fisherie	s Special P	rojects								
	O3Actual	<u>04MgtPln</u>	04SupRPL	Gov Amd	<u>House</u>	Senate	Enacted	Bills	<u>OpInCap</u>	O5Budget	O4MqtPln to O5Budget
Total	3,419.3	7,122.9	0.0	6,852.4	6,852.4	6,852.4	6,854.8	0.0	0.0	6,854.8	-268.1 -3.8 %
Objects of Expenditu	ıre:				· · · · · · · · · · · · · · · · · · ·						
Personal Services	1,974.4	2,966.3	0.0	3,145.1	3,145.1	3,145.1	3,147.5	0.0	0.0	3,147.5	181.2 6.1 %
Travel	103.4	114.2	0.0	137.6	137.6	137.6	137.6	0.0	0.0	137.6	23.4 20.5 %
Services	703.8	3,559.2	0.0	3,047.9	3,047.9	3,047.9	3,047.9	0.0	0.0	3,047.9	-511.3 -14.4 %
Commodities	514.2	430.8	0.0	495.7	495.7	495.7	495.7	0.0	0.0	495.7	64.9 15.1 %
Capital Outlay	123.5	52.4	0.0	26.1	26.1	26.1	26.1	0.0	0.0	26.1	-26.3 -50.2 %
Grants, Benefits	0.0	0.0	0.0	0.0	0.0	0.0	0.0	0.0	0.0	0.0	0.0
Miscellaneous	0.0	0.0	0.0	0.0	0.0	0.0	0.0	0.0	0.0	0.0	0.0
Funding Sources:											
F 1002 Fed Rcpts	1,451.3	3,699.8	0.0	2,874.3	2,874.3	2,874.3	2,875.0	0.0	0.0	2,875.0	-824.8 -22.3 %
O 1007 I/A Rcpts	893.6	1,463.7	0.0	1,653.0	1,653.0	1,653.0	1,653.6	0.0	0.0	1,653.6	189.9 13.0 %
O 1018 EVOS Trust	0.0	50.0	0.0	0.0	0.0	0.0	0.0	0.0	0.0	0.0	-50.0 -100.0 %
O 1024 Fish/Game	349.6	677.4	0.0	679.4	679.4	679.4	679.6	0.0	0.0	679.6	2.2 0.3 %
O 1061 CIP Ropts	659.9	1,067.1	0.0	1,224.6	1,224.6	1,224.6	1,225.5	0.0	0.0	1,225.5	158.4 14.8 %
O 1108 Stat Desig	64.9	164.9	0.0	421.1	421.1	421.1	421.1	0.0	0.0	421.1	256.2 155.4 %
Positions:											
Perm Full Time	. 7	16	0	14	14	14	14	0	0	14	-2 -12.5 %
Perm Part Time	44	65	0	59	59	59	59	0	0	59	-6 -9.2 %
Temporary	5	2	0	2	2	2	2	. 0	. 0	2	0

Numbers & Language

Agency: Department of Fish and Game

Appropriation: Sport Fisheries

Allocation: Sport Fisheries Special Projects

Transaction Title	Trans Type	Total Expenditure	Personal Services	Travel	Services	Commodities	Capital Outlay	Grants	Misc	PFT	PPT	Tmp
•		****	FY04 - Con	ference C	Committee	****				٠.		
FY04 Conference Committee	ConfCom	7,122.9	2,966.3	114.2	3,559.2	430.8	52.4	0.0	0.0	17	69	2
1002 Fed Rcpts 3,699.8 1007 I/A Rcpts 1,463.7 1018 EVOS Trust 50.0 1024 Fish/Game 677.4 1061 CIP Rcpts 1,067.1 1108 Stat Desig 164.9						•	•					
	* * * * * Cha	anges from FY04	Conference	e Commit	tee to FY0	4 - Manageme	nt Plan *	* * * *				
Status Change of 2 PCNs from Part Time to Full Time ADN 11-4-0084	PosAdj	0.0	0.0	0.0	0.0	0.0	0.0	0.0	0.0	2	-2	0
Transfer In PCN 11-1454 from Sport Fisheries Component ADN 11-4-0077	Trin	0.0	0.0	0.0	0.0	0.0	0.0	0.0	0.0	0	. 1	0
Transfer Out 4 PCNs to Sport Fisheries Component ADN 11-4-0082	TrOut	0.0	0.0	0.0	0.0	0.0	0.0	0.0	0.0	-1	-3	0
Transfer Out 2 Full Time PCNs to SF Habitat Component ADN 11-4-0085	TrOut	0.0	0.0	0.0	0.0	0.0	0.0	0.0	0.0	-2	0	0
	* * * * * Ch	anges from FY04	- Managem	ent Plan	to FY05 - 6	Governor's Am	ended *	***				
Line Item Transfer	LIT	0.0	38.9	23.4	-100.9	64.9	-26.3	0.0	0.0	0	0	0
Changes to Retirement and Other Personal Services Rates	SalAdj	139.9	139.9	0.0	0.0	0.0	0.0	0.0	0.0	0	0	0
1002 Fed Rcpts 66.4 1007 I/A Rcpts 20.6 1024 Fish/Game 2.0 1061 CIP Rcpts 50.5 1108 Stat Desig 0.4												
Status change of 3 PCNs from Part Time to Full Time	PosAdj	0.0	0.0	0.0	0.0	0.0	0.0	0.0	0.0	3	-3	0 .
Transfer In 16 PCNs from the Sport Fisheries Component to SF Special Projects	Trin	0.0	0.0	0.0	0.0	0.0	0.0	0.0	0.0	1	15	0
Transfer In 3 PCNs from SF Habitat Component to SF Special Projects	Trln	0.0	0.0	0.0	0.0	0.0	0.0	0.0	0.0	2	1	0 ,


Numbers & Language

Agency: Department of Fish and Game

Appropriation: Sport Fisheries

Allocation: Sport Fisheries Special Projects

Transaction Title	Trans Type	Total Expenditure	Personal Services	Travel	Services	Commodities	Capital Outlay	Grants	Misc	PFT	PPT	Tmp
	* * * * * Ch	anges from FY04	- Managem	ent Plan	to FY05 -	Governor's Am	ended *	***	-		-	
Transfer In Interagency Receipt Authority from the SF Habitat Component to SF SP	Trln .	168.7	0.0	0.0	168.7	0.0	0.0	0.0	0.0	, . 0	0	0
1007 I/A Rcpts 168.7		•							1.			
Transfer Out 24 PCNs from Special Projects Component to Sport Fisheries Component	TrOut	0.0	0.0	0.0	0.0	0.0	0.0	0.0	0.0	-7	-17	0
Transfer Out 3 PCNs from SFSpecial Projects to SF Habitat Component	TrOut	0.0	0.0	0.0	0.0	0.0	0.0	0.0	0.0	-1	-2	0 .
Transfer Out Federal and EVOS Receipt Authority to SF Habitat Component	TrOut	-941.9	0.0	0.0	-941.9	0.0	0.0	0.0	0.0	0	0	0
1002 Fed Rcpts -891.9 1018 EVOS Trust -50.0	. •											
Increment to CIP and SDPR Receipt Authority	Inc	362.8	0.0	0.0	362.8	0.0	0.0	0.0	0.0	0	0	0
1061 CIP Rcpts 107.0 1108 Stat Desig 255.8												
	* * * * * Chan	ges from FY05 - 0	Governor's A	Amended	to FY05 -	Conference C	ommittee	* * * * *				
FY 05 Bargaining Unit Contract Terms: Supervisory Unit	SalAdj	2.4	2.4	0.0	0.0	0.0	0.0	0.0	0.0	0	0	0
1002 Fed Rcpts 0.7 1007 I/A Rcpts 0.6 1024 Fish/Game 0.2 1061 CIP Rcpts 0.9			· · · · · · · · · · · · · · · · · · ·			·						



Numbers & Language

Agency: Department of Fish and Game

Appropriation:

Sport Fisheries

Allocation:


Sport Fisheries Habitat

	O3Actual	04MgtPln	04SupRPL	Gov Amd	House	<u>Senate</u>	Enacted	Bills	OpInCap	O5Budget	04MgtPln to 0	5Budget	
Total	0.0	3,631.9	0.0	5,976.0	5,976.0	5,982.1	5,986.2	0.0	0.0	5,986.2	2,354.3	64.8 %	;
Objects of Expenditure	<u>e:</u>												
Personal Services	0.0	2,621.5	0.0	2,922.0	2,922.0	2,928.1	2,932.2	0.0	0.0	2,932.2	310.7	11.9 %	;
Travel	0.0	179.9	0.0	188.5	188.5	188,5	188.5	0.0	0.0	188.5	8.6	4.8 %	
Services	0.0	569.5	0.0	2,461.8	2,461.8	2,461.8	2,461.8	0.0	0.0	2,461.8	1,892.3	332.3 %	;
Commodities	0.0	149.4	0.0	319.7	319.7	319.7	319.7	0.0	0.0	319.7	170.3	114.0 %	;
Capital Outlay	0.0	111.6	0.0	84.0	84.0	84.0	84.0	0.0	0.0	84.0	-27.6	-24.7 %	<i>(</i> '
Grants, Benefits	0.0	0.0	0.0	0.0	0.0	0.0	0.0	0.0	0.0	0.0	0.0	•	
Miscellaneous	0.0	.0.0	0.0	0.0	0.0	0.0	0.0	0.0	0.0	0.0	0.0		
												2	
Funding Sources:													
F 1002 Fed Rcpts	0.0	1,189.6	0.0	2,648.9	2,648.9	2,648.9	2,650.4	0.0	0.0	2,650.4	1,460.8	122.8 %	;
G 1004 Gen Fund	0.0	265.9	0.0	265.9	265.9	265.9	266.0	0.0	0.0	266.0	0.1		
O 1007 I/A Rcpts	0.0	1,364.1	0.0	721.2	721.2	721.2	722.0	0.0	0.0	722.0	-642.1	-47.1 %	j
O 1018 EVOS Trust	0.0	0.0	0.0	434.6	434.6	434.6	434.8	0.0	0.0	434.8	434.8	100.0 %	;
O 1024 Fish/Game	0.0	0.9	0.0	522.3	522.3	522.5	523.2	0.0	0.0	523.2	522.3	>999 %	;
O 1036 Cm Fish Ln	0.0	0.0	0.0	0.0	0.0	5.9	5.9	0.0	0.0	5.9	5.9	100.0 %	į
O 1055 IA/OIL HAZ	0.0	98.7	0.0	64.0	64.0	64.0	64.0	0.0	0.0	64.0	-34.7	-35.2 %	;
O 1061 CIP Ropts	0.0	531.1	0.0	909.2	909.2	909.2	909.7	0.0	0.0	909.7	378.6	71.3 %	j .
O 1108 Stat Desig	0.0	181.6	0.0	409.9	409.9	409.9	410.2	0.0	0.0	410.2	228.6	125.9 %	;
						*							

Numbers & Language

Agency: Department of Fish and Game

Appropriation:	Sport Fisheries											
Allocation:	Sport Fisherie	s Habitat										
	<u>O3Actual</u>	04MgtPln	<u>04SupRPL</u>	Gov Amd	House	Senate	<u>Enacted</u>	Bills	<u>Op I n Cap</u>	05Budget	04MgtPln to 05Budge	<u>t</u>
Positions:												
Perm Full Time	0	36	0	36	36	36	36	0	0	36	. 0	
Perm Part Time	0	. 5	0	8	8	8	8	0	0	8	3 60.0	0 %
Temporary	0	0	0	0	0	0	0	0	. 0	. 0	0	



Numbers & Language

Agency: Department of Fish and Game

Appropriation: Sport Fisheries

Allocation:

Sport Fisheries Habitat

Transaction Title	Trans Type	Total Expenditure	Personal Services	Travel	Services	Commodities	Capital Outlay	Grants	Misc	PFT	PPT	Tmp
		****	FY04 - Con	ference (Committee	****						
FY04 Conference Committee	ConfCom	3,631.9	1,958.5	242.9	1,169.5	149.4	111.6	0.0	0.0	28	3	0
1002 Fed Ropts 1,189.6 1004 Gen Fund 265.9 1007 I/A Ropts 1,364.1 1024 Fish/Game 0.9 1055 IA/OIL HAZ 98.7 1061 CIP Ropts 531.1 1108 Stat Desig 181.6												
	* * * * * Cha	anges from FY04 -	Conference	e Commit	tee to FY0-	4 - Manageme	nt Plan *	* * * *				
Line Item Transfer from Contractual to Personal Services ADN 11-4-0095	LIT	0.0	663.0	-63.0	-600.0	0.0	0.0	0.0	0.0	. 0	. 0	0
Status Change of 2 PCNs from Full Time to Part Time ADN 11-4-0087	PosAdj	0.0	0.0	0.0	0.0	0.0	0.0	0.0	0.0	-2	2	0
Status Change of 2 PCNs from Part Time to Full Time ADN 11-4-0088	PosAdj	0.0	0.0	0.0	0.0	0.0	0.0	0.0	0.0	2	-2	0
Status Change of PCN 11-6110 from Part Time to Full Time ADN 11-4-0090	PosAdj	0.0	0.0	0.0	0.0	0.0	0.0	0.0	0.0	1	-1	0
Status Change of PCN 11-6119 from Part Time to Full Time ADN 11-4-0092	PosAdj	0.0	0.0	0.0	0.0	0.0	0.0	0.0	0.0	1	-1	0
Status Change of PCN 11-7029 from Part Time to Full Time ADN 11-4-0094	PosAdj	0.0	0.0	0.0	0.0	0.0	0.0	0.0	0.0	1	-1	, 0
Transfer In 2 PCNs from Sport Fisheries Component ADN 11-4-0079	Trln	0.0	0.0	0.0	0.0	0.0	0.0	0.0	0.0	1	. 1	0
Transfer In 2 Full Time PCNs from Special Projects Component ADN 11-4-0086	Trin	0.0	0.0	0.0	0.0	0.0	0.0	0.0	0.0	2	0	0
Transfer In PCN 11-6110 from EVOS Trustee Council Component ADN 11-4-0089	Trin	0.0	0.0	0.0	0.0	0.0	0.0	0.0	0.0	0	1	0'
Transfer In 4 PCNs from WC Assert/Protect State Rights Component ADN 11-4-0091	Trin	0.0	0.0	0.0	0.0	0.0	0.0	0.0	0.0	Ż	2	0

Numbers & Language

Agency: Department of Fish and Game

Appropriation: Sport Fisheries

Allocation:

Sport Fisheries Habitat

Transaction Title	Trans Type	Total Expenditure	Personal Services	Travel	Services	Commodities	Capital Outlay	Grants	Misc	PFT	PPT	Tmp
	* * * * * Cha	inges from FY04 -	Conference	Commit	tee to FY0	4 - Manageme	nt Plan *	***				
Transfer In PCN 11-7029 from WC Special Projects Component ADN 11-4-0093	Trin	0.0	0.0	0.0	0.0	0.0	0.0	0.0	0.0	0	1	. 0
	* * * * * Ch	anges from FY04	- Managem	ent Plan	to FY05 - 0	Governor's Am	ended * 1	***				
Line Item Transfer	LIT	0.0	0.0	0.0	0.0	81.0	-81.0	0.0	0.0	0	0	0
Changes to Retirement and Other Personal Services Rates	SalAdj	123.6	123.6	0.0	0.0	0.0	0.0	0.0	0.0	0	, 0	0
1002 Fed Rcpts 40.3 1007 I/A Rcpts 57.4 1061 CIP Rcpts 24.8 1108 Stat Desig 1.1				·						*		
Transfer In 3 PCNs from the Sport Fisheries Component	Trin	0.0	0.0	0.0	0.0	0.0	0.0	0.0	0.0	1	2	0
Transfer In 3 PCNs from the SF Special Projects Component	Trln	0.0	0.0	0.0	0.0	0.0	0.0	0.0	0.0	1	2	0
Transfer In Fish and Game Receipt Authority from Sport Fisheries Component	Trin	290.1	0.0	0.0	290.1	0.0	0.0	0.0	0.0	0	0	0
1024 Fish/Game 290.1												
Transfer In Federal and EVOS Receipt Authority from SF Special Projects Component	Trin	941.9	0.0	0.0	941.9	0.0	0.0	0.0	0.0	0	0	0
1002 Fed Rcpts 891.9 1018 EVOS Trust 50.0			•									
Transfer In EVOS Receipt Authority from the EVOS Trustee Council Component	Trln	384.6	0.0	0.0	384.6	0.0	0.0	- 0.0	0.0	0	0	0
1018 EVOS Trust 384.6												
Transfer Out 3 PCNs to Special Projects Component	TrOut	0.0	0.0	0.0	0.0	0.0	0.0	0.0	0.0	-2	-1	0 .
Transfer Out of Interagency Receipt Authority to SF Special Projects Component	TrOut	-168.7	0.0	0.0	-168.7	0.0	0.0	0.0	0.0	0	0	0
1007 I/A Ropts -168.7								1				
Increment to Federal, Fish and Game, CIP and SDPR Receipt Authority	Inc	1,338.9	176.9	8.6	1,010.7	89.3	53.4	0.0	0.0	0	0	0
1002 Fed Rcpts 527.1 1024 Fish/Game 231.3 1061 CIP Rcpts 353.3												
									K-1			

Numbers & Language

Agency: Department of Fish and Game

Appropriation: Sport Fisheries

Allocation: Sport Fisheries Habitat

Transaction Title		Trans Type	Total Expenditure	Personal Services	Travel	Services	Commodities	Capital Outlay	Grants	Misc	PFT	PPT	Tmp
		***** CI	nanges from FY04	- Managem	ent Plan to	o FY05 - (Governor's Am	ended *	* * * *				
1108 Stat Desig	227.2								•				
Decrement to Interagency and IA/Oil Haza Authority	ard Receipt	Dec	-566.3	0.0	0.0	-566.3	0.0	0.0	0.0	0.0	0	0	0
1007 I/A Ropts 1055 IA/OIL HAZ	-531.6 -34.7						•						
		***	* * Changes from I	FY05 - Gove	ernor's Am	nended to	FY05 - Senat	e****					
Fully fund GF amount of the PERS increa	ise	Inc	5.9	5.9	0.0	0.0	0.0	0.0	0.0	0.0	0	0	0
1004 Gen Fund	5.9												
FY05 Non-Covereds Health Insurance		SalAdj	0.2	0.2	0.0	0.0	0.0	0.0	0.0	0.0	0	0	0
1024 Fish/Game	0.2												
Sen Fin Amd: Replace GF with CFRLF		FndChg	0.0	0.0	0.0	0.0	0.0	0.0	0.0	0.0	0	0	. 0
1004 Gen Fund 1036 Cm Fish Ln	-5.9 5.9												
		* * * * * Char	nges from FY05 - 0	Governor's A	mended t	to FY05 -	Conference Co	ommittee	* * * * *				
Fully fund GF amount of the PERS increa	ise	Inc	5.9	5.9	0.0	0.0	0.0	0.0	0.0	0.0	0	0	0
1004 Gen Fund	5.9												
FY05 Non-Covereds Health Insurance	4.5	SalAdj	0.2	0.2	0.0	0.0	0.0	0.0	0.0	0.0	0	0	0
1024 Fish/Game	0.2												
Sen Fin Amd: Replace GF with CFRLF	•	FndChg	0.0	0.0	0.0	0.0	0.0	0.0	0.0	0.0	0	0	0 .
1004 Gen Fund 1036 Cm Fish Ln	-5.9 5.9									ı			
FY 05 Bargaining Unit Contract Terms: Su	pervisory Unit	SalAdj	4.1	4.1	0.0	0.0	0.0	0.0	0.0	0.0	. 0	0	. 0
1002 Fed Rcpts 1004 Gen Fund 1007 I/A Rcpts 1018 EVOS Trust 1024 Fish/Game 1061 CIP Rcpts 1108 Stat Desig	1.5 0.1 0.8 0.2 0.7 0.5 0.3					4							
										•			

Numbers & Language

Agency: Department of Fish and Game

Appropriation:

Sport Fisheries

Allocation:

Assert/Protect State's Rights

	O3Actual	04MgtPln	04SupRPL	Gov Amd	House	<u>Senate</u>	Enacted	Bills	OpInCap	O5Budget	O4MgtPln to O5Budget
Total	209.5	488.1	0.0	240.4	240.4	240.4	240.9	0,0	0.0	240.9	-247.2 -50.6 %
Objects of Expenditure:	•										
Personal Services	191.0	208.2	0.0	218.5	218.5	218.5	219.0	0.0	0.0	219.0	10.8 5.2 %
Travel	9.3	6.0	0.0	6.0	6.0	6.0	6.0	0.0	0.0	6.0	0.0
Services	4.0	270.0	0.0	12.0	12.0	12.0	12.0	0.0	0.0	12.0	-258.0 -95.6 %
Commodities	5.2	3.9	0.0	3.9	3.9	3.9	3.9	0.0	0.0	3.9	0.0
Capital Outlay	0.0	. 0.0	0.0	0.0	0.0	0.0	0.0	0.0	0.0	0.0	0.0
Grants, Benefits	0.0	0.0	0.0	0.0	0.0	0.0	0.0	0.0	0.0	0.0	0.0
Miscellaneous	0.0	0.0	0.0	0.0	0.0	0.0	0.0	0.0	0.0	0.0	0.0
Funding Sources:	•										
O 1024 Fish/Game	209.5	488.1	0.0	240.4	240.4	240.4	240.9	0.0	0.0	240.9	-247.2 -50.6 %
Positions:										- √ - √	
Perm Full Time	3	3	0 .	3	3	3	3	0	0 .	3	0
Perm Part Time	0	0	0	0	. 0	0	0	0	0	0	0 •
Temporary	0	0	0	0	. 0	0	0 .	0	0	. 0	0

Numbers & Language

Agency: Department of Fish and Game

Appropriation: Sport Fisheries

Allocation: Assert/Protect State's Rights

Transaction Title	• .	Trans Type	Tot Expe	al enditure	Personal Services	Travel	Services	Commodities	Capital Outlay	Grants	Misc	PFT	PPT	Tmp
				* * * * *	FY04 - Con	ference (Committee	****						-
FY04 Conference Committee		ConfCom		488.1	441.2	20.0	17.0	9.9	0.0	0.0	0.0	5	2	1
1024 Fish/Game 48	8.1													
		* * * * * Cha	anges fro	om FY04 -	Conference	Commit	tee to FY0	4 - Manageme	nt Plan *	****				100
Line Item Transfer of Personal Services, Travel, & Supplies to Contractual ADN 11-4-0103		LIT		0.0	-233.0	-14.0	253.0	-6.0	0.0	0.0	0.0	0	0 -	0
Transfer Out Four PCNs to Sport Fish Habitat ADN 1 0099	1-4-	TrOut		0.0	0.0	0.0	0.0	0.0	0.0	0.0	0.0	-2	-2	0
Transfer Out 1 NonPerm to WC Special Projects ADI 11-4-0101	!	TrOut		0.0	0.0	0.0	0.0	0.0	0.0	0.0	0.0	0	. 0	-1
		* * * * * Ch	anges f	rom FY04	- Managem	ent Plan	to FY05 - (Governor's Am	ended * '	****				
Changes to Retirement and Other Personal Services Rates		SalAdj		10.3	10.3	0.0	0.0	0.0	0.0	0.0	0.0	0	0	0
1024 Fish/Game 1	0.3													
Transfer Out Fish and Game funds to Wildlife Conservation		TrOut		-258.0	0.0	0.0	-258.0	0.0	0.0	0.0	0.0	0	0	0
1024 Fish/Game -25	3.0													
		* * * * * Chan	ges fron	n FY05 - C	Sovernor's A	mended	to FY05 -	Conference Co	ommittee	* * * * *				
FY 05 Bargaining Unit Contract Terms: Supervisory L	nit	SalAdj		0.5	0.5	0.0	0.0	0.0	0.0	0.0	0.0	0	0	0
1024 Fish/Game	0.5													

Numbers & Language

Agency: Department of Fish and Game


Appropriation:

Crystal Lake Hatchery

Allocation:

Crystal Lake Hatchery

Allocation.	rystai Lake r	natchery									
*	O3Actual	<u>04MgtPln</u>	04SupRPL	Gov Amd	<u>House</u>	Senate	Enacted	Bills	OpInCap	<u>05Budget</u>	O4MgtPln to O5Budget
Total	192.0	0.0	0.0	0.0	0.0	0.0	0.0	0.0	0.0	0.0	0.0
Objects of Expenditure:					-						
	-										
Personal Services	0.0	0.0	0.0	0.0	0.0	0.0	0.0	0.0	0.0	0.0	0.0
Travel	0.0	0.0	0.0	0.0	0.0	0.0	0.0	0.0	0.0	0.0	0.0
Services	192.0	0.0	0.0	0.0	0.0	0.0	0.0	0.0	0.0	0.0	0.0
Commodities	0.0	0.0	0.0	0.0	0.0	0.0	0.0	0.0	0.0	0.0	0.0
Capital Outlay	0.0	0.0	0.0	0.0	0.0	0.0	0.0	0.0	0.0	0.0	0.0
Grants, Benefits	0.0	0.0	0.0	0.0	0.0	0.0	0.0	0.0	0.0	0.0	0.0
Miscellaneous	0.0	0.0	0.0	0.0	0.0	0.0	0.0	0.0	0.0	0.0	0.0
Funding Course	*										
Funding Sources:											
O 1024 Fish/Game	192.0	0.0	0.0	0.0	0.0	0.0	0.0	0.0	0.0	0.0	0.0
Positions:											
Perm Full Time	0	0	0	0	0	0	0	0	0	0	0
Perm Part Time	0	0	0	. 0	0	0	0	0	0	0	0
Temporary	0	0	0	0	0	. 0	0	. 0	0	0	. 0



Numbers & Language

Agency: Department of Fish and Game

Appropriation:

Wildlife Conservation

Allocation: V	Vildlife Conse	ervation				14						
	O3Actual	<u>04MgtPln</u>	04SupRPL	Gov Amd	<u>House</u>	<u>Senate</u>	<u>Enacted</u>	Bills	<u>OpInCap</u>	<u>05Budget</u>	04MgtPln to 05	Budget
Total	17,496.4	17,492.5	0.0	19,054.2	19,054.2	19,054.6	19,073.2	0.0	0.0	19,073.2	1,580.7	9.0 %
Objects of Expenditure	<u>):</u>											
Personal Services	10,148.0	10,442.7	0.0	11,031.4	11,031.4	11,031.8	11,050.4	0.0	0.0	11,050.4	607.7	5.8 %
Travel	670.6	706.2	0.0	706.2	706.2	706.2	706.2	0.0	0.0	706.2	0.0	
Services	5,147.4	5,156.2	0.0	6,094.2	6,094.2	6,094.2	6,094.2	0.0	0.0	6,094.2	938.0	18.2 %
Commodities	1,084.9	1,187.4	0.0	1,222.4	1,222.4	1,222.4	1,222.4	0.0	0.0	1,222.4	35.0	2.9 %
Capital Outlay	445.5	0.0	0.0	0.0	0.0	0.0	0.0	0.0	0.0	0.0	0.0	
Grants, Benefits	0.0	0.0	0.0	0.0	0.0	0.0	0.0	0.0	0.0	0.0	0.0	
Miscellaneous	0.0	0.0	0.0	0.0	0.0	0.0	0.0	0.0	0.0	0.0	0.0	
Funding Sources:												
F 1002 Fed Rcpts	8,118.5	8,553.8	0.0	9,414.3	9,414.3	9,414.5	9,424.4	0.0	0.0	9,424.4	870.6	10.2 %
O 1024 Fish/Game	9,377.9	8,938.7	0.0	9,639.9	9,639.9	9,640.1	9,648.8	0.0	0.0	9,648.8	710.1	7.9 %
Positions:												
Perm Full Time	148	143	0	143	143	143	143	0	0	143	. 0	,
Perm Part Time	40	28	0	27	27	27	27	0	0	27	-1	-3.6 %
Temporary	17	17	0	15	15	15	15	0	0	15	-2	-11.8 %

Numbers & Language

Agency: Department of Fish and Game

Allocation:

Appropriation: Wildlife Conservation

Wildlife Conservation

ransaction Title	Trans Type	Total Expenditure	Personal Services	Travel	Services	Commodities	Capital Outlay	Grants	Misc	PFT	PPT	Tmp
		****	FY04 - Con	ference (Committee	* * * *						
Y04 Conference Committee	ConfCom	17,492.5	10,442.7	706.2	5,156.2	1,187.4	0.0	0.0	0.0	143	30	17
1002 Fed Rcpts 8,553.8 1024 Fish/Game 8,938.7												
	* * * * * Cha	anges from FY04	- Conference	Commit	tee to FY04	4 - Manageme	nt Plan *	* * * *				
tatus Change from PPT to PFT for PCN 11-2234 ADN 1-4-0104	PosAdj	0.0	0.0	0.0	0.0	0.0	0.0	0.0	0.0	1	-1 ·	0
ansfer Out Two PCNs to WC Special Projects ADN 11- 0096	TrOut	0.0	0.0	0.0	0.0	0.0	0.0	0.0	0.0	-1	-1	0
	* * * * * Ch	anges from FY04	- Managem	ent Plan	to FY05 - 0	Governor's Am	ended * '	* * * *				
hanges to Retirement and Other Personal Services ates	SalAdj	513.7	513.7	0.0	0.0	0.0	0.0	0.0	0.0	0	0	0
1002 Fed Rcpts 275.5 1024 Fish/Game 238.2												
ansfer In Fish and Game funds from the sert/Protect State's Rights component	Trin	258.0	0.0	0.0	258.0	0.0	0.0	0.0	0.0	0	0	0
1024 Fish/Game 258.0 ansfer In PCN 11-6096 from WC Special Projects	Trln	0.0	0.0	0.0	0.0	0.0	0.0	0.0	0.0	. 1	0	. 0
ansfer Out 3 PCNs to WC Special Projects	TrOut	0.0	0.0	0.0	0.0	0.0	0.0	0.0	0.0	-1	0	-2
ansfer Out PCN 11-2023 to WC Restoration Program	TrOut	0.0	0.0	0.0	0.0	0.0	0.0	0.0	0.0	0	-1	0
perational Funding for Juneau Indoor Shooting Range 1024 Fish/Game 205.0	Inc	205.0	75.0	0.0	95.0	35.0	0.0	0.0	0.0	0	0	0
crease Federal Funds for Office Space Leases	Inc	500.0	0.0	0.0	500.0	0.0	0.0	0.0	0.0	0	0	0
1002 Fed Rcpts 500.0 MD Increase Federal Funds for Office Space Leases	Inc	85.0	0.0	0.0	85.0	0.0	0.0	0.0	0.0	0	0	0
1002 Fed Rcpts 85.0												
	***	* Changes from	FY05 - Gove	ernor's Ai	mended to	FY05 - Senate	e * * * *					
Y05 Non-Covereds Health Insurance	SalAdj	0.4	0.4	0.0	0.0	0.0	0.0	0.0	0.0	0	0	0
1002 Fed Rcpts 0.2 1024 Fish/Game 0.2												


Numbers & Language

Agency: Department of Fish and Game

Appropriation: Wildlife Conservation

Allocation: Wildlife Conservation

Transaction Title	Trans Type	Total Expenditure	Personal Services	Travel	Services	Commodities	Capital Outlay	Grants	Misc	PFT	PPT	Tmp
	* * * * * Change	s from FY05 - 0	Governor's A	Amended	to FY05 - (Conference Co	ommittee	****				
FY05 Non-Covereds Health Insurance	SalAdj	0.4	0.4	0.0	0.0	0.0	0.0	0.0	0.0	0	. 0	0
1002 Fed Rcpts 0.2 1024 Fish/Game 0.2												
FY 05 Bargaining Unit Contract Terms: Supervisory Unit	SalAdj	18.6	18.6	0.0	0.0	0.0	0.0	0.0	0.0	0	0	0
1002 Fed Rcpts 9.9 1024 Fish/Game 8.7												



Numbers & Language

Agency: Department of Fish and Game

Appropriation:

Wildlife Conservation

Allocation:

Wildlife Conservation Restoration Program

,	Tinamo o onio	or varion resc		g. u				*				
	<u>O3Actual</u>	<u>O4MgtPln</u>	<u>04SupRPL</u>	Gov Amd	<u> House</u>	<u>Senate</u>	<u>Enacted</u>	Bills	OpInCap	O5Budget	04MgtPln to 0	5Budget
Total	2,653.2	5,577.1	0.0	5,669.2	5,669.2	5,669.2	5,672.7	0.0	0.0	5,672.7	95.6	1.7 %
Objects of Expenditu	<u>re:</u>		- ·									
Personal Services	1,097.5	1,887.8	0.0	1,979.9	1,979.9	1,979.9	1,983.4	0.0	0.0	1,983.4	95.6	5.1 %
Travel	128.6	148.9	0.0	148.9	148.9	148.9	148.9	0.0	0.0	148.9	0.0	
Services	1,256.4	3,080.4	0.0	3,080.4	3,080.4	3,080.4	3,080.4	0.0	0.0	3,080.4	0.0	Ü
Commodities	169.2	460.0	0.0	460.0	460.0	460.0	460.0	0.0	0.0	460.0	0.0	
Capital Outlay	1.5	0.0	0.0	0.0	0.0	0.0	0.0	0.0	0.0	0.0	0.0	
Grants, Benefits	0.0	0.0	0.0	0.0	0.0	0.0	0.0	0.0	0.0	0.0	0.0	
Miscellaneous	0.0	0.0	0.0	0.0	0.0	0.0	0.0	0.0	0.0	0.0	0.0	
Funding Sources:												
F 1002 Fed Rcpts	2,259.6	4,529.3	0.0	4,594.3	4,594.3	4,594.3	4,596.8	0.0	0.0	4,596.8	67.5	1.5 %
O 1024 Fish/Game	393.6	1,047.8	0.0	1,074.9	1,074.9	1,074.9	1,075.9	0.0	0.0	1,075.9	28.1	2.7 %
Positions:					· · · · · · · · · · · · · · · · · · ·							
Perm Full Time	9 .	14	0	14	` 14	14	14	0	0	14	0	
Perm Part Time	13	9	0	. 10	10	10	10	0	0	10	1	11.1 %
Temporary	4	4	0	4	4	4	4	0	0	. 4	0	•

Numbers & Language

Agency: Department of Fish and Game

Appropriation: Wildlife Conservation

Allocation: Wildlife Conservation Restoration Program

Transaction Title		Trans Type	Total Expenditure	Personal Services	Travel	Services	Commodities	Capital Outlay	Grants	Misc	PFT	PPT	Tmp
			****	FY04 - Con	ference C	Committee	* * * *						
FY04 Conference Committee		ConfCom	5,577.1	1,887.8	148.9	3,080.4	460.0	0.0	0.0	0.0	13	12	4
1002 Fed Ropts 1024 Fish/Game	4,529.3 1,047.8		•										
		* * * * * Cha	nges from FY04 -	Conference	Commit	tee to FY0	4 - Manageme	nt Plan *	* * * *				
Status Change to FT for PCN 11-2278 ADN	PosAdj	0.0	0.0	0.0	0.0	0.0	0.0	0.0	0.0	1	-1	0	
Transfer Out Two PPT PCNs to WC Special ADN 11-4-0097	TrOut	0.0	0.0	0.0	0.0	0.0	0.0	0.0	0.0	0	-2	0	
		* * * * * Cha	anges from FY04	- Managem	ent Plan	to FY05 - (Governor's Am	ended * 1	* * * *				
Changes to Retirement and Other Persona Rates	Services	SalAdj	92.1	92.1	0.0	0.0	0.0	0.0	0.0	0.0	0	. 0	0
1002 Fed Rcpts 1024 Fish/Game	65.0 27.1								,				
Transfer In 11-2023 from Wildlife Conserva	ition	Trin	0.0	0.0	0.0	0.0	0.0	0.0	0.0	0.0	0	1	0
		* * * * * Chang	ges from FY05 - 0	Governor's A	mended	to FY05 -	Conference Co	ommittee	* * * * *				
FY 05 Bargaining Unit Contract Terms: Sup	ervisory Unit	SalAdj	3.5	3.5	0.0	0.0	0.0	0.0	0.0	0.0	0	0	0
1002 Fed Rcpts 1024 Fish/Game	2.5 1.0												

Numbers & Language

Agency: Department of Fish and Game

Appropriation:

Wildlife Conservation

Allocation:

Wildlife Conservation Special Projects

/ modulon.	name conse	or valion ope	olai i lojeci.	9								
	<u>O3Actual</u>	<u>04MgtPln</u>	04SupRPL	Gov Amd	House	Senate	Enacted	Bills	OpInCap	O5Budget	04MgtPln to 05	Budget
Total	4,144.6	6,030.6	0.0	6,180.8	6,180.8	6,180.8	6,182.4	0.0	0.0	6,182.4	151.8	2.5 %
Objects of Expenditure:												-
Personal Services	2,058.6	2,104.1	0.0	2,232.0	2,232.0	2,232.0	2,233.6	0.0	0.0	2,233.6	129.5	6.2 %
Travel	176.9	280.6	0.0	280.6	280.6	280.6	280.6	0.0	0.0	280.6	0.0	
Services	1,332.0	2,830.6	0.0	2,852.9	2,852.9	2,852.9	2,852.9	0.0	0.0	2,852.9	22.3	0.8 %
Commodities	474.1	815.3	0.0	815.3	815.3	815.3	815.3	0.0	0.0	815.3	0.0	
Capital Outlay	103.0	0.0	0.0	0.0	0.0	0.0	0.0	0.0	0.0	0.0	0.0	
Grants, Benefits	0.0	0.0	0.0	0.0	0.0	0.0	0.0	0.0	0.0	0.0	0.0	
Miscellaneous	0.0	0.0	0.0	0.0	0.0	0.0	0.0	0.0	0.0	0.0	0.0	
Funding Sources:												
F 1002 Fed Rcpts	3,172.5	4,644.7	0.0	4,707.4	4,707.4	4,707.4	4,709.0	0.0	0.0	4,709.0	64.3	1.4 %
O 1007 I/A Rcpts	612.0	759.4	0.0	789.4	789.4	789.4	789.4	0.0	0.0	789.4	30.0	4.0 %
O 1018 EVOS Trust	0.0	50.0	0.0	50.0	50.0	50.0	50.0	0.0	0.0	50.0	0.0	
O 1024 Fish/Game	30.5	84.2	0.0	84.2	84.2	84.2	84.2	0.0	0.0	84.2	0.0	
O 1108 Stat Desig	329.6	492.3	0.0	549.8	549.8	549.8	549.8	0.0	0.0	549.8	57.5	11.7 %
Positions:		· ·										
Perm Full Time	16	25	0	26	26	26	26	0	0	26	1 1	4.0 %
Perm Part Time	6	12	0	11	11	11	11	. 0	0	11	-1	-8.3 %
Temporary	. 2	. 3	0	5	5	5	5	0 .	0	5	2	66.7 %

Numbers & Language

Agency: Department of Fish and Game

Appropriation: Wildlife Conservation

Allocation: Wildlife Conservation Special Projects

Transaction Title		Trans Type	Total Expenditure	Personal Services	Travel	Services	Commodities	Capital Outlay	Grants	Misc	PFT	PPT	Tm	р
FY04 Conference Committee		ConfCom	6,030.6	2,044.1	280.6	2,890.6	815.3	0.0	0.0	0.0	24	10		2
1002 Fed Rcpts 1007 I/A Rcpts 1018 EVOS Trust 1024 Fish/Game 1108 Stat Desig	50.0 84.2 492.3													
		* * * * * Cha	nges from FY04	- Conference	e Commit	tee to FY0	4 - Manageme	nt Plan *	* * * *					
Line Item Transfer from Contractual to Personal Services ADN 11-4-0102		LIT	0.0	60.0	0.0	-60.0	0.0	0.0	0.0	0.0	0	0		0
Transfer In Two PCNs from Wildlife Conservation 11-4-0127	a ADN	Trln	0.0	0.0	0.0	0.0	0.0	0.0	0.0	0.0	1	1		0
Transfer In Two PPT PCNs from WC Restoration Program ADN 11-4-0128		Trln	0.0	0.0	0,0	0.0	0.0	0.0	0.0	0.0	0	2		0
Transfer In 1 NonPerm from Assert-Protect ADN 0129	11-4-	Trln	0.0	0.0	0.0	0.0	0.0	0.0	0.0	0.0	0	0		1
Transfer Out PPT PCN 11-7029 to Sport Fish Hat ADN 11-4-0098	oitat	TrOut	0.0	0.0	0.0	0.0	0.0	0.0	0.0	0.0	0	-1		0
		* * * * * Cha	anges from FY04	- Managem	ent Plan	to FY05 - 0	Governor's Am	ended *	***					
Changes to Retirement and Other Personal Service Rates	ces	SalAdj	100.2	100.2	0.0	0.0	0.0	0.0	0.0	0.0	0	0		0
1002 Fed Rcpts 1007 I/A Rcpts 1108 Stat Desig	62.7 30.0 7.5													
Status Change from PPT to PFT for PCN 11-0420)	PosAdj	0.0	0.0	0.0	0.0	0.0	0.0	0.0	0.0	1	-1		0
Transfer In 3 PCNs from Wildlife Conservation		Trln	0.0	0.0	0.0	0.0	0.0	0.0	0.0	0.0	1.	0		2
Transfer Out PCN 11-6096 to Wildlife Conservati	on	TrOut	0.0	0.0	0.0	0.0	0.0	0.0	0.0	0.0	-1	0		0
Receipt Authority for North Slope Grizzly Project		Inc	50.0	27.7	0.0	22.3	0.0	0.0	0.0	0.0	0	0		0
1108 Stat Desig	50.0							0.0	0.0	3.5	,	,		•

^{* * * * *} Changes from FY05 - Governor's Amended to FY05 - Conference Committee * * * * *


Numbers & Language

Agency: Department of Fish and Game

Appropriation: Wildlife Conservation

Allocation: Wildlife Conservation Special Projects

Transaction Title	Trans Type	Total Expenditure	Personal Services	Travel	Services	Commodities	Capital Outlay	Grants	Misc	PFT	PPT	Tmp
FY 05 Bargaining Unit Contract Terms: Supervisory Unit	SalAdj	1.6	1.6	0.0	0.0	0.0	0.0	0.0	0.0	0	Ó	. 0
1002 Fed Rcpts 1.6												



Numbers & Language

Agency: Department of Fish and Game


Appropriation:

Wildlife Conservation

Allocation:

Wildlife Conservation Capital Improvement Position Costs

Allocation.	Wilding Collse	si valioni Ga	pitai iiiipiove	smem rosi	iion costs						
	<u>03Actual</u>	<u>04MgtPln</u>	04SupRPL	<u>Gov Amd</u>	<u>House</u>	<u>Senate</u>	Enacted	Bills	<u>OpInCap</u>	O5Budget	O4MgtPln to O5Budget
Total	29.6	0.0	0.0	0.0	0.0	0.0	0.0	0.0	0.0	0.0	0.0
Objects of Expenditu	ıre:										
Personal Services	29.6	0.0	0.0	0.0	0.0	0.0	0.0	0.0	0.0	0.0	0.0
Travel	0.0	0.0	0.0	0.0	0.0	0.0	0.0	0.0	0.0	0.0	0.0
Services	0.0	0.0	0.0	0.0	0.0	0.0	0.0	0.0	0.0	0.0	0.0
Commodities	0.0	0.0	0.0	0.0	0.0	0.0	0.0	0.0	0.0	0.0	0.0
Capital Outlay	0.0	0.0	0.0	0.0	0.0	0.0	0.0	0.0	0.0	0.0	0.0
Grants, Benefits	0.0	0.0	0.0	0.0	0.0	0.0	0.0	0.0	0.0	0.0	0.0
Miscellaneous	0.0	0.0	0.0	0.0	0.0	0.0	0.0	0.0	0.0	0.0	0.0
Funding Sources:											
O 1061 CIP Rcpts	29.6	0.0	0.0	0.0	0.0	0.0	0.0	0.0	0.0	0.0	0.0
Positions:											
Perm Full Time	0	0	0	0	0	0	0	0	0	0	0
Perm Part Time	0	0	0	0	, 0	0	0	0	. 0	0	0
Temporary	0	0	0	0	0	. 0	. 0	0	0	0	0.



Numbers & Language

Agency: Department of Fish and Game


Appropriation:

Wildlife Conservation

Allocation:

Wildlife Conservation EVOS Restoration Projects

Allocation: W	lialite Conse	ervation Ev	JS Restorat	ion Projects							
	03Actual	<u>04MgtPln</u>	O4SupRPL	Gov Amd	House	<u>Senate</u>	Enacted	Bills	OpInCap	<u>05Budget</u>	O4MgtPln to O5Budget
Total	14.2	0.0	0.0	0.0	0.0	0.0	0.0	0.0	0.0	0.0	0.0
Objects of Expenditure:											•
Personal Services	10.2	0.0	0.0	0.0	0.0	0.0	0.0	0.0	0.0	0.0	0.0
Travel	0.0	0.0	0.0	0.0	0.0	0.0	0.0	0.0	0.0	0.0	0.0
Services	0.2	0.0	0.0	0.0	0.0	0.0	0.0	0.0	0.0	0.0	0.0
Commodities	3.8	0.0	0.0	0.0	0.0	0.0	0.0	0.0	0.0	0.0	0.0
Capital Outlay	0.0	0.0	0.0	0.0	0.0	0.0	0.0	0.0	0.0	0.0	0.0
Grants, Benefits	0.0	0.0	0.0	0.0	0.0	0.0	0.0	0.0	0.0	0.0	0.0
Miscellaneous	0.0	0.0	0.0	0.0	0.0	0.0	0.0	0.0	0.0	0.0	0.0
Funding Sources:					•						
O 1018 EVOS Trust	14.2	0.0	0.0	0.0	0.0	0.0	0.0	0.0	0.0	0.0	0.0
Positions:											
Perm Full Time	0	0	0	0	0	0	0	0	0	0	0
Perm Part Time	. 2	0	0	0	0	0	0 -	0	0	. 0	0
Temporary	0	0	0	0	0	0	0	. 0	0	0	0



Numbers & Language

Agency: Department of Fish and Game

Appropriation:

Administration and Support

Allocation:

Commissioner's Office

Allocation: C	Commissione	r's Office							•			
	<u>O3Actual</u>	04MgtPln	04SupRPL	Gov Amd	<u> House</u>	Senate	Enacted	Bills	OpInCap	O5Budget	04MgtPln to 0	<u>5Budget</u>
Total	895.4	815.4	0.0	1,039.8	1,039.8	1,060.6	1,060.6	0.0	0.0	1,060.6	245.2	30.1 %
Objects of Expenditure	<u>):</u>										· ·	
Personal Services	607.2	573.8	0.0	769.1	769.1	789.9	789.9	0.0	0.0	789.9	216.1	37.7 %
Travel	114.5	119.5	0.0	123.5	123.5	123.5	123.5	0.0	0.0	123.5	4.0	3.3 %
Services	146.6	111.1	0.0	129.9	129.9	129.9	129.9	0.0	0.0	129.9	18.8	16.9 %
Commodities	27.1	11.0	0.0	17.3	17.3	17.3	17.3	0.0	0.0	17.3	6.3	57.3 %
Capital Outlay	0.0	0.0	0.0	0.0	0.0	0.0	0.0	.0.0	0.0	0.0	0.0	
Grants, Benefits	0.0	0.0	0.0	0.0	0.0	0.0	0.0	0.0	0.0	0.0	0.0	
Miscellaneous	0.0	0.0	0.0	0.0	0.0	0.0	0.0	0.0	0.0	0.0	0.0.	
Funding Sources:												
F 1002 Fed Rcpts	204.5	229.7	0.0	237.2	237.2	237.9	237.9	0.0	0.0	237.9	8.2	3.6 %
G 1004 Gen Fund	497.3	466.8	0.0	466.8	466.8	468.0	468.0	0.0	0.0	468.0	1.2	0.3 %
O 1007 I/A Rcpts	63.6	75.0	0.0	290.0	290.0	290.7	290.7	0.0	0.0	290.7	215.7	287.6 %
O 1036 Cm Fish Ln	0.0	0.0	0.0	0.0	0.0	18.0	18.0	0.0	0.0	18.0	18.0	100.0 %
O 1061 CIP Rcpts	130.0	43.9	0.0	45.8	45.8	46.0	46.0	0.0	0.0	46.0	2.1	4.8 %
Positions:												
Perm Full Time	8	8	0	9	9	9	. 9	.0	0	9	1	12.5 %
Perm Part Time	. 0	0	0	0	0	0	0	0	0	0	0	
Temporary	0	0	0	0	0	. 0	0	0	0	. 0	0	

Numbers & Language

Agency: Department of Fish and Game

Appropriation: Administration and Support

Allocation:

Commissioner's Office

Transaction Title		Trans Type	Total Expenditure	Personal Services	Travel	Services	Commodities	Capital Outlay	Grants	Misc	PFT	PPT	Tmp
			****	FY04 - Con	ference (Committee	****						
FY04 Conference Committee		ConfCom	915.4	673.8	119.5	111.1	11.0	0.0	0.0	0.0	8	. 0	0
1002 Fed Rcpts 1004 Gen Fund 1007 I/A Rcpts 1061 CIP Rcpts	229.7 566.8 75.0 43.9												
		* * * * * Cha	inges from FY04	- Conference	e Commit	tee to FY0	4 - Manageme	nt Plan *	* * * *				
Reduction of \$100.0 GF, Sec 1, Ch 83, SLAL3, (HB 75) ADN 11-4-0055	A 03, P15,	Veto04	-100.0	-100.0	0.0	0.0	0.0	0.0	0.0	0.0	0	0	0
1004 Gen Fund	-100.0												
		* * * * * Ch	anges from FY04	- Managem	ent Plan	to FY05 - (Governor's Am	ended *	* * * *				
Line Item Transfer to Cover Personal Servi	ce Costs	LIT	0.0	10.0	0.0	-10.0	0.0	0.0	0.0	0.0	0	0	0
Changes to Retirement and Other Personal Rates	Services	SalAdj	11.5	11.5	0.0	0.0	0.0	0.0	0.0	0.0	0	0	0 -
1002 Fed Rcpts 1007 I/A Rcpts 1061 CIP Rcpts	7.5 2.1 1.9	• •											
Transfer in PCN 11-0111 and IA Receipts f Communication (PCS) component, delete P		Trin	112.9	73.8	4.0	28.8	6.3	0.0	0.0	0.0	1	0	0
Component													
1007 I/A Rcpts	112.9			· C									
Increment IA Receipts to Fund Deputy Cor	nmissioner	Inc	100.0	100.0	0.0	0.0	0.0	0.0	0.0	0.0	0	0	0
1007 I/A Rcpts	100.0												
		* * * *	* Changes from	FY05 - Gov	ernor's A	mended to	FY05 - Senat	e****					
Fully fund GF amount of the PERS increas	e	Inc	18.0	18.0	0.0	0.0	0.0	0.0	0.0	0.0	0	0,	0
1004 Gen Fund	18.0												
FY05 Non-Covereds Health Insurance		SalAdj ,	2.8	2.8	0.0	0.0	0.0	0.0	0.0	0.0	0	0.	0
1002 Fed Rcpts 1004 Gen Fund 1007 I/A Rcpts 1061 CIP Rcpts	0.7 1.2 0.7 0.2							,					


Numbers & Language

Agency: Department of Fish and Game

Appropriation: Administration and Support

Allocation: Commissioner's Office

Transaction Title		Trans Type	Total Expenditure	Personal Services	Travel	Services	Commodities	Capital Outlay	Grants	Misc	PFT	PPT	Ттр
		***:	* * Changes from I	FY05 - Gove	ernor's Ar	nended to	FY05 - Senate	e * * * * *					
Sen Fin Amd: Replace GF with CFRLF		FndChg	0.0	0.0	0.0	0.0	0.0	0.0	0.0	0.0	0	0	0
1004 Gen Fund 1036 Cm Fish Ln	-18.0 18.0											•	
		* * * * * Chan	ges from FY05 - 0	Governor's A	mended	to FY05 -	Conference Co	ommittee	****				
Fully fund GF amount of the PERS increase		Inc	18.0	18.0	0.0	0.0	0.0	0.0	0.0	0.0	0	0	0
1004 Gen Fund	18.0												
FY05 Non-Covereds Health Insurance		SalAdj	2.8	2.8	0.0	0.0	0.0	0.0	0.0	0.0	0	0	0
1002 Fed Ropts 1004 Gen Fund 1007 I/A Ropts 1061 CIP Ropts	0.7 1.2 0.7 0.2												
Sen Fin Amd: Replace GF with CFRLF		FndChg	0.0	0.0	0.0	0.0	0.0	0.0	0.0	0.0	0	0	0
1004 Gen Fund 1036 Cm Fish Ln	-18.0 18.0												



Numbers & Language

Agency: Department of Fish and Game

Appropriation: Administration and Support Allocation: Public Communications

/ inodution.	i abiio comiii	amounons									
	<u>O3Actual</u>	<u>04MgtPln</u>	<u>04SupRPL</u>	Gov Amd	House	Senate	Enacted	Bills	<u>OpInCap</u>	O5Budget	O4MgtPln to O5Budget
Total	81.0	109.6	0.0	0.0	0.0	0.0	0.0	0.0	0.0	0.0	-109.6 -100.0 %
Objects of Expenditure	re:										
Personal Services	66.9	70.5	0.0	0.0	. 0.0	0.0	0.0	0.0	0.0	0.0	-70.5 -100.0 %
Travel	0.5	4.0	0.0	0.0	0.0	0.0	0.0	0.0	0.0	0.0	-4.0 -100.0 %
Services	2.4	28.8	0.0	0.0	0.0	0.0	0.0	0.0	0.0	0.0	-28.8 -100.0 %
Commodities	11.2	6.3	0.0	0.0	0.0	0.0	0.0	0.0	0.0	0.0	-6.3 -100.0 %
Capital Outlay	0.0	0.0	0.0	0.0	0.0	0.0	0.0	0.0	0.0	0.0	0.0
Grants, Benefits	0.0	0.0	0.0	0.0	0.0	0.0	0.0	0.0	0.0	0.0	0.0
Miscellaneous	0.0	0.0	0.0	0.0	0.0	0.0	0.0	0.0	0.0	0.0	0.0
Funding Sources:											
O 1007 I/A Rcpts	81.0	109.6	0.0	0.0	0.0	0.0	0.0	0.0	0.0	0.0	-109.6 -100.0 %
Positions:											
Perm Full Time	1	, 1	. 0	0	0	0	0	0	0	0	-1 -100.0 %
Perm Part Time	0	0	0	0	. 0	0	0	0	0	0	0
Temporary	1	1	0	0	0	0	0	0	. 0	0	-1 -100.0 %

Numbers & Language

Agency: Department of Fish and Game

Appropriation: Administration and Support

Allocation: Public Communications

Transaction Title	Trans Type	Total Expenditure	Personal Services	Travel	Services	Commodities	Capital Outlay	Grants	Misc	PFT	PPT	Tmp
		* * * *	FY04 - Con	ference (Committee	****						
FY04 Conference Committee	ConfCom	109.6	70.5	4.0	28.8	6.3	0.0	0.0	0.0	1	0	1
1007 I/A Rcpts 109.6												
	* * * * * Cha	anges from FY04	- Managem	ent Plan	to FY05 - 0	Governor's Am	ended *	* * * *				
Changes to Retirement and Other Personal Services Rates	SalAdj	3.3	3.3	0.0	0.0	0.0	0.0	0.0	0.0	0	0	. 0
1007 I/A Rcpts 3.3												
Transfer of PCN 11-0111 and IA Receipts to the Commissioner's Office Component, Delete PCS Component	TrOut	-112.9	-73.8	-4.0	-28.8	-6.3	0.0	0.0	0.0	-1	. 0	0
1007 I/A Ropts -112.9		. •										
Decrement Non-perm Position 11-D570	PosAdj	0.0	0.0	0.0	0.0	0.0	0.0	0.0	0.0	0	0	-1

Numbers & Language


Agency: Department of Fish and Game

Appropriation: Administration and Support Allocation: **Administrative Services** 03Actual 04MgtPln 04SupRPL Gov Amd House Enacted Bills OpInCap O5Budget O4MgtPln to O5Budget Senate 6,434.2 5,694.8 0.0 5,975.8 5,975.8 6,023.0 6,029.8 0.0 0.0 6,029.8 335.0 5.9 % Total Objects of Expenditure: 3,960.2 4,022.1 0.0 3,369.3 3,369.3 3,416.5 3,423.3 0.0 0.0 3,423.3 -598.8 -14.9 % Personal Services 36.4 0.0 36.4 36.4 36.4 0.0 Travel 46.4 36.4 36.4 0.0 0.0 2,279.5 1,556.0 0.0 2,489.8 2,489.8 2,489.8 2,489.8 0.0 0.0 2,489.8 933.8 60.0 % Services 75.0 Commodities 148.1 75.0 0.0 75.0 75.0 75.0 0.0 0.0 75.0 0.0 0.0 5.3 5.3 5.3 5.3 0.0 0.0 5.3 0.0 Capital Outlay 0.0 5.3 0.0 0.0 Grants, Benefits 0.0 Miscellaneous **Funding Sources:** 1,255.7 1,334.0 0.0 1,370.6 1,370.6 1,370.9 1,372.3 0.0 0.0 1,372.3 38.3 2.9 % F 1002 Fed Rcpts G 1004 Gen Fund 761.8 976.9 1,110.7 1,110.7 1,110.9 1,112.6 0.0 0.0 1,112.6 135.7 13.9 % 0.0 G 1005 GF/Prgm 11.9 11.9 0.0 11.9 11.9 11.9 11.9 0.0 0.0 11.9 0.0 O 1007 I/A Rcpts 3,024.2 2,989.3 0.0 3,081.8 3,081.8 3,082.5 3,085.9 0.0 0.0 3,085.9 96.6 3.2 % 1,270.0 111.9 0.0 , 117.3 117.3 117.3 117.4 0.0 0.0 117.4 5.5 4.9 % O 1024 Fish/Game 0.0 0.0 0.0 0.0 45.5 45.5 0.0 0.0 45.5 45.5 100.0 % O 1036 Cm Fish Ln 0.0 159.4 0.0 166.6 166.6 167.0 167.1 0.0 0.0 167.1 7.7 4.8 % O 1061 CIP Rcpts 0.0 117.1 5.1 % O 1108 Stat Desig 110.6 111.4 0.0 116.9 116.9 117.0 117.1 0.0 0.0 5.7

Numbers & Language

Agency: Department of Fish and Game

Appropriation:	Administration	and Support									
Allocation:	Administrativ	e Services									
	<u>O3Actual</u>	<u>04MgtPln</u>	04SupRPL	Gov Amd	House	Senate	<u>Enacted</u>	Bills	OpInCap	<u>05Budget</u>	O4MgtPln to O5Budget
Positions:											
Perm Full Time	62	64	0	48	48	48	48	0	0	48	-16 -25.0 %
Perm Part Time	9	8	0	8	8	8	8	0	0	8	0
Temporary	5	5	0	5	5	. 5	5	0	0	5	0 .



Numbers & Language

Agency: Department of Fish and Game

Appropriation: Administration and Support

Allocation: Administrative Services

Transaction Title	Trans Type	Total Expenditure	Personal Services	Travel	Services	Commodities	Capital Outlay	Grants	Misc	PFT	PPT	Tmp
		. ****	FY04 - Con	ference (Committee	* * * * *						
FY04 Conference Committee	ConfCom	5,694.8	4,022.1	36.4	1,556.0	75.0	5.3	0.0	0.0	63	9	5
1002 Fed Rcpts 1,334.0 1004 Gen Fund 976.9 1005 GF/Prgm 11.9 1007 I/A Rcpts 2,989.3 1024 Fish/Game 111.9 1061 CIP Rcpts 159.4 1108 Stat Desig 111.4					; ;							
	* * * * * Cha	inges from FY04	- Conference	e Commit	tee to FY0	4 - Manageme	nt Plan *	* * * *				
Status Change PCN 11-5307 from PPT to PFT ADN 11-4-0106	PosAdj	0.0	0.0	0.0	0.0	0.0	0.0	0.0	0.0	1	-1	0 .
	* * * * * Ch	anges from FY04	- Managem	ent Plan	to FY05 - (Governor's Am	ended *	* * * *	. •			
Line Item Transfer Moving Personal Service Costs into Contractual	LIT	0.0	-800.0	0.0	800.0	0.0	0.0	0.0	0.0	0	0	0
Changes to Retirement and Other Personal Services Rates	SalAdj	147.2	147.2	0.0	0.0	0.0	0.0	0.0	0.0	0	0	0
1002 Fed Rcpts 36.6 1007 I/A Rcpts 92.5 1024 Fish/Game 5.4 1061 CIP Rcpts 7.2 1108 Stat Desig 5.5						-				•		
Transfer of funding from Division of Personnel to departments	ATrln	183.8	0.0	0.0	183.8	0.0	0,0	0.0	0.0	0	0	0
1004 Gen Fund 183.8												
Transfer of human resources positions to Division of Personnel	ATrOut	0.0	0.0	0.0	0.0	0.0	0.0	0.0	0.0	-15	0	0
Decrement \$50.0 of General Fund in Contractual Services	Dec	-50.0	0.0	0.0	-50.0	0.0	0.0	0.0	0.0	-1	0	0
1004 Gen Fund -50.0												
Transfer Mail Courier Position to General Services	ATrOut	0.0	0.0	0.0	0.0	0.0	0.0	0.0	0.0	-1	0	0
Position Adjustment to Restore Deleted Position for Transfer to Department of Administration	PosAdj	0.0	0.0	0.0	0.0	0.0	0.0	0.0	0.0	1	0 -	0

Numbers & Language

Agency: Department of Fish and Game

Appropriation: Administration and Support

Allocation: Administrative Services

Transaction Title		Trans Type	Total Expenditure	Personal Services	Travel	Services	Commodities	Capital Outlay	Grants	Misc	0 0 0 0 0 0 0 0 0 0 0 0 0 0	Tmp	
		***	* * Changes from I	- Y05 - Gove	ernor's Aı	nended to	FY05 - Senat	e * * * * *					-
Fully fund GF amount of the PERS increase		Inc	45.5	45.5	0.0	0.0	0.0	0.0	0.0	0.0	0	0	. 0
1004 Gen Fund	45.5												
FY 05 Bargaining Unit Contract Terms: LTC a PSEA Units	nd all	SalAdj	0.5	0.5	0.0	0.0	0.0	0.0	0.0	0.0	0	0	. 0
1007 I/A Rcpts 1061 CIP Rcpts	0.1 0.4												
Y05 Non-Covereds Health Insurance		SalAdj	1.2	1.2	0.0	0.0	0.0	0.0	0.0	0.0	0	0	0
1002 Fed Rcpts 1004 Gen Fund 1007 I/A Rcpts 1108 Stat Desig	0.3 0.2 0.6 0.1												
Sen Fin Amd: Replace GF with CFRLF		FndChg	0.0	0.0	0.0	0.0	0.0	0.0	0.0	0.0	. 0	0	0
1004 Gen Fund 1036 Cm Fish Ln	-45.5 45.5												
·		* * * * * Chan	ges from FY05 - 0	Governor's A	mended	to FY05 -	Conference Co	ommittee	****				
Fully fund GF amount of the PERS increase		Inc	45.5	45.5	0.0	0.0	0.0	0.0	0.0	0.0	0	0	0
1004 Gen Fund	45.5												
FY 05 Bargaining Unit Contract Terms: LTC a PSEA Units	nd all	SalAdj	0.5	0.5	0.0	0.0	0.0	0.0	0.0	0.0	0	0	0
1007 I/A Rcpts 1061 CIP Rcpts	0.1 0.4			1									
Y05 Non-Covereds Health Insurance		SalAdj	1.2	1.2	0.0	0.0	0.0	0.0	0.0	0.0	0	0	0
1002 Fed Rcpts 1004 Gen Fund 1007 I/A Rcpts 1108 Stat Desig	0.3 0.2 0.6 0.1												
Sen Fin Amd: Replace GF with CFRLF		FndChg	0.0	0.0	0.0	0.0	0.0	0.0	0.0	0.0	0	0	0
1004 Gen Fund 1036 Cm Fish Ln	-45.5 45.5												
Y 05 Bargaining Unit Contract Terms: Confid	dential	SalAdj	0.3	0.3	0.0	0.0	0.0	0.0	0.0	0.0	. 0	0	0
1002 Fed Rcpts 1004 Gen Fund 1007 I/A Rcpts	0.1 0.1 0.1												

Numbers & Language

Agency: Department of Fish and Game

Appropriation: Administration and Support Allocation: Administrative Services

Transaction Title	Trans Type	Total Expenditure	Personal Services	Travel	Services	Commodities	Capital Outlay	Grants	Misc	PFT	PPT	Tmp
	* * * * * Chan	ges from FY05 -	Governor's A	mended	to FY05 -	Conference C	ommittee	****				
FY 05 Bargaining Unit Contract Terms: Supervisory Unit	SalAdj	6.5	6.5	0.0	0.0	0.0	0.0	0.0	0.0	0	0	0 -
1002 Fed Rcpts 1.3 1004 Gen Fund 1.6 1007 I/A Rcpts 3.3 1024 Fish/Game 0.1 1061 CIP Rcpts 0.1 1108 Stat Desig 0.1												

Numbers & Language

Agency: Department of Fish and Game

Appropriation:

Administration and Support

Allocation:

Boards of Fisheries and Game

	<u>O3Actual</u>	04MgtPln	O4SupRPL	Gov Amd	House	Senate	Enacted	Bills	OpInCap	05Budget	04MgtPln to 05	Budget
Total	943.0	856.2	0.0	956.2	956.2	978.1	978.1	0.0	0.0	978.1	121.9	14.2 %
Objects of Expenditure:												
Personal Services	351.3	428.7	0.0	401.6	401.6	423.5	423.5	0.0	0.0	423.5	-5.2	-1.2 %
Travel	284.1	143.1	0.0	227.8	227.8	227.8	227.8	0.0	0.0	227.8	84.7	59.2 %
Services	230.8	242.9	0.0	285.3	285.3	285.3	285.3	0.0	0.0	285.3	42.4	17.5 %
Commodities	59.1	41.5	0.0	41.5	41.5	41.5	41.5	0.0	0.0	41.5	0.0	
Capital Outlay	17.7	0.0	0.0	0.0	0.0	0.0	0.0	0.0	0.0	0.0	0.0	
Grants, Benefits	0.0	0.0	0.0	0.0	0.0	0.0	0.0	0.0	0.0	0.0	0.0	
Miscellaneous	0.0	0.0	0.0	0.0	0.0	0.0	0.0	0.0	0.0	0.0	0.0	
Funding Sources:												
F 1002 Fed Rcpts	11.9	162.5	0.0	162.5	162.5	162.5	162.5	0.0	0.0	162.5	0.0	
G 1004 Gen Fund	753.9	523.8	0.0	473.8	473.8	474.7	474.7	0.0	0.0	474.7	-49.1	-9.4 %
O 1007 I/A Rcpts	177.2	169.9	0.0	319.9	319.9	319.9	319.9	0.0	0.0	319.9	150.0	88.3 %
O 1036 Cm Fish Ln	0.0	0.0	0.0	0.0	0.0	21.0	21.0	0.0	0.0	21.0	21.0	100.0 %
Positions:										•		,
Perm Full Time	6	6	0	5	5	. 5	5	0	0	5	-1	-16.7 %
Perm Part Time	1	1	. 0	1	1	1	1	0	0	1	0	
Temporary	0	0	0	0	0	. 0	0	0	0	0	0	

Numbers & Language

Agency: Department of Fish and Game

Appropriation: Administration and Support

Allocation: Boards of Fisheries and Game

Transaction Title		Trans Type	Total Expenditure	Personal Services	Travel	Services	Commodities	Capital Outlay	Grants	Misc	PFT	PPT	Tmp
			****	FY04 - Con	ference C	Committee	****			-			
FY04 Conference Committee		ConfCom	1,006.2	428.7	243.1	292.9	41.5	0.0	0.0	0.0	6	1	. 0
1002 Fed Rcpts 1004 Gen Fund 1007 I/A Rcpts	162.5 673.8 169.9												
		* * * * * Cha	anges from FY04 -	Conference	e Commit	tee to FY0	4 - Manageme	nt Plan *	* * * *				
Reduction of \$150.0 GF, Sec 1, Ch 83, SLA L6, (HB 75) ADN 11-4-0166	A 03, P15,	Veto04	-150.0	0.0	100.0	-50.0	0.0	0.0	0.0	0.0	0	0	0
1004 Gen Fund	-150.0												
		* * * * * Ch	anges from FY04	- Managem	ent Plan	to FY05 - 0	Governor's Am	ended * 1	***				
Transfer of funds needed to bring personal within vacancy factor guidelines	services	LIT	0.0	22.9	-15.3	-7.6	0.0	0.0	0.0	0.0	0	0	0
Increase I/A Receipts to Offset FY04 VETO Sec 1, Ch 83, SLA 03, P15, L6, (HB 75)	O of GF -	Inc	150.0	0.0	100.0	50.0	0.0	0.0	0.0	0.0	0	0	0
1007 I/A Rcpts	150.0												
Decrement of \$50.0 in General Fund in Personal Services - Deletion of one PCN	sonal	Dec	-50.0	-50.0	0.0	0.0	0.0	0.0	0.0	0.0	0	-1	0 .
1004 Gen Fund	-50.0												
Correct Position Status on Deleted PCN 11	-0603	PosAdj	0.0	0.0	0.0	0.0	0.0	0.0	0.0	0.0	-1	1	0
		* * * *	* * Changes from I	FY05 - Gov	ernor's A	mended to	FY05 - Senate	e * * * *					
Fully fund GF amount of the PERS increas	se	Inc	21.0	21.0	0.0	0.0	0.0	0.0	0.0	0.0	. 0	0	0
1004 Gen Fund	21.0												
FY05 Non-Covereds Health Insurance		SalAdj	0.9	0.9	0.0	0.0	0.0	0.0	0.0	0.0	0	0	0
1004 Gen Fund	0.9												
Sen Fin Amd: Replace GF with CFRLF		FndChg	0.0	0.0	0.0	0.0	0.0	0.0	0.0	0.0	0	0	0
1004 Gen Fund 1036 Cm Fish Ln	-21.0 21.0								S.				
		* * * * * Chan	ges from FY05 - 0	Governor's A	Amended	to FY05 -	Conference Co	ommittee	****				
Fully fund GF amount of the PERS increas	se	Inc	21.0	21.0	0.0	0.0	0.0	0.0	0.0	0.0	0	0	0
1004 Gen Fund	21.0												


Numbers & Language

Agency: Department of Fish and Game

Appropriation: Administration and Support

Allocation: Boards of Fisheries and Game

Transaction Title		Trans Type	Total Expenditure	Personal Services	Travel	Services	Commodities	Capital Outlay	Grants	Misc	PFT	PPT	Tmp
		* * * * * Char	ges from FY05 - 0	Governor's A	Amended	to FY05 -	Conference Co	ommittee	* * * * *				
FY05 Non-Covereds Health Insurance		SalAdj	0.9	0.9	0.0	0.0	0.0	0.0	0.0	0.0	0	0	0
1004 Gen Fund	0.9												
Sen Fin Amd: Replace GF with CFRLF		FndChg	0.0	0.0	0.0	0.0	0.0	0.0	0.0	0.0	0	Ō	0
1004 Gen Fund 1036 Cm Fish Ln	-21.0 21.0					•							



Numbers & Language

Agency: Department of Fish and Game

Appropriation:

Administration and Support

Allocation:

Advisory Committees

	<u>O3Actual</u>	<u>04MgtPln</u>	04SupRPL	Gov Amd	House	Senate	Enacted	Bills	OpInCap	<u>05Budget</u>	04MgtPln to 05Budge	<u>t</u>
Total	368.5	397.0	0.0	397.0	397.0	407.7	407.7	0.0	0.0	407.7	10.7 2.7	7 %
Objects of Expenditure:						•	•					
Personal Services	216.1	216.3	0.0	233.6	233.6	244.3	244.3	0.0	0.0	244.3	28.0 12.9	9 %
Travel	86.7	134.9	0.0	134.9	134.9	134.9	134.9	0.0	0.0	134.9	0.0	
Services	58.7	43.8	0.0	26.5	26.5	26.5	26.5	0.0	0.0	26.5	-17.3 -39.5	5 %
Commodities	7.0	2.0	0.0	2.0	2.0	2.0	2.0	0.0	0.0	2.0	0.0	
Capital Outlay	0.0	0.0	0.0	0.0	0.0	0.0	0.0	0.0	0.0	0.0	0.0	
Grants, Benefits	0.0	0.0	0.0	0.0	0.0	0.0	0.0	0.0	0.0	0.0	0.0	
Miscellaneous	0.0	0.0	0.0	0.0	0.0	0.0	0.0	0.0	0.0	0.0	0.0	
Funding Sources:												
F 1002 Fed Rcpts	1.0	105.0	0.0	105.0	105.0	105.0	105.0	0.0	0.0	105.0	0.0	
G 1004 Gen Fund	326.3	292.0	0.0	292.0	292.0	292.0	292.0	0.0	0.0	292.0	0.0	
O 1007 I/A Rcpts	41.2	0.0	0.0	0.0	0.0	0.0	0.0	0.0	0.0	0.0	0.0	
O 1036 Cm Fish Ln	0.0	0.0	0.0	0.0	. 0.0	10.7	10.7	0.0	0.0	10.7	10.7 100.0) %
Positions:												
Perm Full Time	0	0	0	0	0	0	0	0	0	0	0	
Perm Part Time	5	4	0	4	4	4	4	0	0	4	0	
Temporary	0	0	0	0	. 0	0	0	0	. 0	0	0	

Numbers & Language

Agency: Department of Fish and Game

Appropriation: Administration and Support

Allocation: Advisory Committees

Transaction Title		Trans Type	Total Expenditure	Personal Services	Travel	Services	Commodities	Capital Outlay	Grants	Misc	PFT	PPT	Tmp
			****	FY04 - Con	ference (Committee	****						
FY04 Conference Committee		ConfCom	397.0	192.4	158.8	43.8	2.0	0.0	0.0	0.0	0:	4	0
1002 Fed Rcpts 1004 Gen Fund	105.0 292.0												
		* * * * * Cha	inges from FY04 -	Conference	Commit	tee to FY04	4 - Manageme	nt Plan *	* * * *				
Transfer of Funds to Bring Personal Services Vacancy Factor ADN 11-4-0116	Within	LIT	0.0	23.9	-23.9	0.0	0.0	0.0	0.0	0.0	0	0	0
		* * * * * Ch	anges from FY04	- Managem	ent Plan	to FY05 - 0	Governor's Am	ended * 1	* * * *				
Transfer of funds needed to bring personal swithin vacancy factor guidelines	ervices	LIT	0.0	17.3	0.0	-17.3	0.0	0.0	0.0	0.0	0	0	0
		* * * *	* Changes from I	- - - - - - - - - - -	ernor's Aı	mended to	FY05 - Senate	e****					
Fully fund GF amount of the PERS increase		Inc	10.7	10.7	0.0	0.0	0.0	0.0	0.0	0.0	- 0	0	0
1004 Gen Fund	10.7												
Sen Fin Amd: Replace GF with CFRLF 1004 Gen Fund 1036 Cm Fish Ln	-10.7 10.7	FndChg	0.0	0.0	0.0	0.0	0.0	0.0	0.0	0.0	0	0	0
		* * * * * Chan	ges from FY05 - 0	Governor's A	mended	to FY05 -	Conference Co	ommittee	****				
Fully fund GF amount of the PERS increase 1004 Gen Fund	10.7	Inc	10.7	. 10.7	0.0	0.0	0.0	0.0	0.0	0.0	. 0	0	0
Sen Fin Amd: Replace GF with CFRLF 1004 Gen Fund 1036 Cm Fish Ln	-10.7 10.7	FndChg	0.0	0.0	0.0	0.0	0.0	0.0	0.0	0.0	0	0	0

Numbers & Language

Agency: Department of Fish and Game

Appropriation:

Administration and Support

Allocation:

State Subsistence

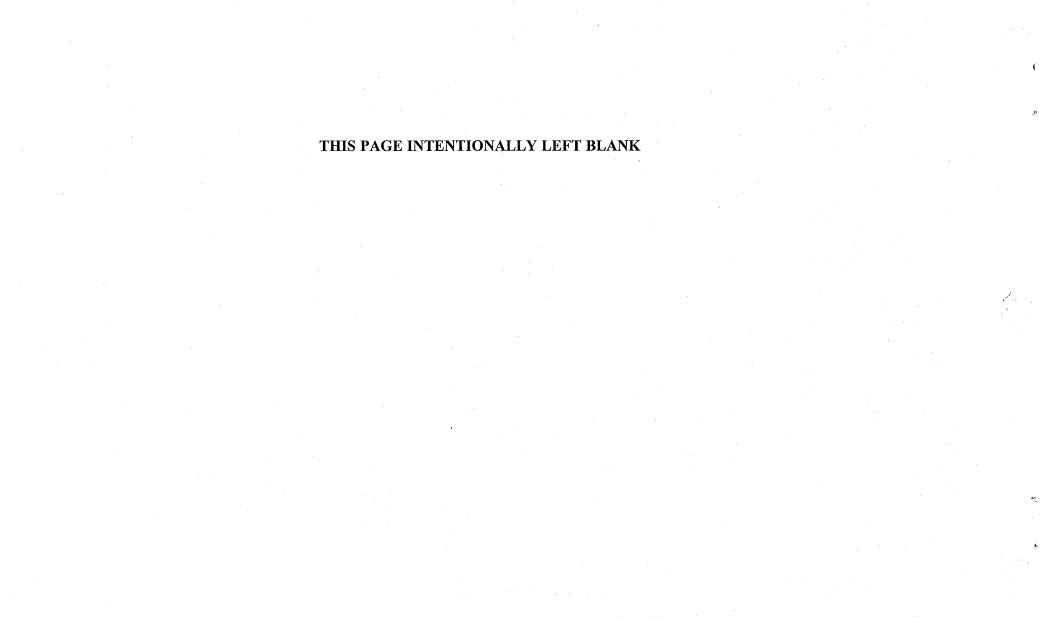
	<u>O3Actual</u>	04MgtPln	O4SupRPL	Gov Amd	House	<u>Senate</u>	Enacted	Bills	OpInCap	O5Budget	04MgtPln to 0	5Budget
Total	3,233.2	4,308.6	0.0	4,427.7	4,427.7	4,437.5	4,440.7	0.0	0.0	4,440.7	132.1	3.1 %
Objects of Expenditure:												
Personal Services	2,139.2	2,674.8	0.0	2,793.9	2,793.9	2,803.7	2,806.9	0.0	0.0	2,806.9	132.1	4.9 %
Travel	240.7	271.1	0.0	271.1	271.1	271.1	271.1	0.0	0.0	271.1	0.0	
Services	779.3	1,256.6	0.0	1,256.6	1,256.6	1,256.6	1,256.6	0.0	0.0	1,256.6	0.0	
Commodities	74.0	106.1	0.0	106.1	106.1	106.1	106.1	0.0	0.0	106.1	0.0	
Capital Outlay	0.0	0.0	0.0	0.0	0.0	0.0	0.0	0.0	0.0	0.0	0.0	
Grants, Benefits	0.0	0.0	0.0	0.0	0.0	0.0	0.0	0.0	0.0	0.0	0.0	
Miscellaneous	0.0	0.0	0.0	0.0	0.0	0.0	0.0	0.0	0.0	0.0	0.0	
Funding Sources:												
F 1002 Fed Rcpts	1,457.5	2,137.0	0.0	2,200.7	2,200.7	2,200.8	2,202.1	0.0	0.0	2,202.1	65.1	3.0 %
G 1004 Gen Fund	179.5	233.9	0.0	233.9	1,064.4	1,064.8	1,066.7	0.0	0.0	1,066.7	832.8	356.0 %
O 1007 I/A Rcpts	273.3	544.9	0.0	560.0	560.0	560.0	560.0	0.0	0.0	560.0	15.1	2.8 %
O 1018 EVOS Trust	140.0	371.3	0.0	378.5	378.5	378.5	378.5	0.0	0.0	378.5	7.2	1.9 %
O 1036 Cm Fish Ln	0.0	800.0	0.0	830.5	0.0	9.3	9.3	0.0	0.0	9.3	-790.7	-98.8 %
O 1061 CIP Rcpts	34.1	0.0	0.0	0.0	0.0	0.0	0.0	0.0	0.0	0.0	0.0	•
O 1108 Stat Desig	148.8	221.5	0.0	224.1	224.1	224.1	224.1	0.0	0.0	224.1	2.6	1.2 %
O 1140 AIDEA Div	1,000.0	0.0	0.0	0.0	0.0	0.0	0.0	0.0	0.0	0.0	0.0	

Numbers & Language

Agency: Department of Fish and Game

Appropriation:	Administration		C
ADDIOOGAHOO	AOMINISTRATION	ann	\sim uononi
, ippropriation.	, tommon and	urru	COPPORT

	<u> 03Actual</u>	<u>04MgtPln</u>	O4SupRPL	Gov Amd	House	<u>Senate</u>	Enacted	Bills	<u>Op InCap</u>	05Budget	O4MgtPln to O5Budget
Positions:											
Perm Full Time	28	29	0	28	28	28	28	0	0	28	-1 -3.4 %
Perm Part Time	10	9	0	9	9	9	9	0	0	9	0 .
Temporary	62	62	0	62	62	62	62	0	0	62	. 0



Numbers & Language

Agency: Department of Fish and Game

Appropriation: Administration and Support

Allocation: State Subsistence

Transaction Title		Trans Type	Total Expenditure	Personal Services	Travel	Services	Commodities	Capital Outlay	Grants	Misc	PFT	PPT	Tmp	
	,	***** FY04 - Conference Committee * * * * *												
FY04 Conference Committee		ConfCom	4,308.6	2,674.8	271.1	1,256.6	106.1	0.0	0.0	0.0	28	10	62	
1002 Fed Rcpts 1004 Gen Fund 1007 I/A Rcpts 1018 EVOS Trust 1036 Cm Fish Ln	2,137.0 233.9 544.9 371.3 800.0													
1108 Stat Desig	221.5													
		* * * * * Cha	anges from FY04 -	Conference	Commit	tee to FY04	1 - Manageme	nt Plan *	* * * *					
Change Status of PCN 11-0449 from Pa Time ADN 11-4-0121	rt Time to Full	PosAdj	0.0	0.0	0.0	0.0	0.0	0.0	0.0	0.0	1	-1	0	
		* * * * * Ch	anges from FY04	- Managem	ent Plan	to FY05 - 0	Governor's Am	ended *	* * * *					
Changes to Retirement and Other Perso Rates	nal Services	SalAdj	119.1	119.1	0.0	0.0	0.0	0.0	0.0	0.0	0	0	0	
1002 Fed Rcpts 1007 I/A Rcpts 1018 EVOS Trust 1036 Cm Fish Ln 1108 Stat Desig	63.7 15.1 7.2 30.5 2.6											. *		
Position Adjustment by Deleting PCN 11	-0404	PosAdj	0.0	0.0	0.0	0.0	0.0	0.0	0.0	0.0	-1	0	0	
		. *	* * * * Changes fr	om FY05 - 0	Governor	's Amende	d to House * *	* * *						
Move all of the Com Fish Revolving Loathe Commercial Fisheries Division	n Funding to	Dec	-830.5	0.0	0.0	0.0	0.0	0.0	0.0	-830.5	0	0	0 -	
1036 Cm Fish Ln	-830.5													
Replace all of the Com Fish Revolving L with GF	oan Funding	Inc	830.5	0.0	0.0	0.0	0.0	0.0	0.0	830.5	0	0	0	
1004 Gen Fund	830.5													
Move GF to AYK Region to purchase and SONAR in the Porcupine River	d operate a	Dec	-164.0	0.0	0.0	0.0	0.0	0.0	0.0	-164.0	0	0	0	
1004 Gen Fund	-164.0													
Hse Amd: Restore GF cut by House Fin	ance Committee	Inc	164.0	0.0	0.0	0.0	0.0	0.0	0.0	164.0	0	0	0	
1004 Gen Fund	164.0													

Numbers & Language

Agency: Department of Fish and Game

Appropriation: Administration and Support

Allocation:

State Subsistence

Transaction Title		Trans Type	Total Expenditure	Personal Services	Travel	Services	Commodities	Capital Outlay	Grants	Misc	PFT	PPT	Tmp
		* * * *	* * Changes from	FY05 - Gove	ernor's A	nended to	FY05 - Senate	e * * * * *		. '			
Move all of the Com Fish Revolving Loan Fi the Commercial Fisheries Division	unding to	Dec	-830.5	0.0	0.0	0.0	0.0	0.0	0.0	-830.5	0	L O	0
1036 Cm Fish Ln	-830.5												
Replace all of the Com Fish Revolving Loan with GF	n Funding	Inc	830.5	0.0	0.0	0.0	0.0	0.0	0.0	830.5	0	0	0 .
1004 Gen Fund	830.5												
Fully fund GF amount of the PERS increase	Э	Inc	9.3	9.3	0.0	0.0	0.0	0.0	0.0	0.0	0	· 0	0 .
1004 Gen Fund	9.3												
FY05 Non-Covereds Health Insurance		SalAdj	0.5	0.5	0.0	0.0	0.0	0.0	0.0	0.0	. 0	0	0
1002 Fed Rcpts 1004 Gen Fund	0.1 0.4								•				
Sen Fin Amd: Replace GF with CFRLF		FndChg	0.0	0.0	0.0	0.0	0.0	0.0	0.0	0.0	0	0	0
1004 Gen Fund 1036 Cm Fish Ln	-9.3 9.3			1									
		* * * * * Chan	ges from FY05 - 0	Governor's A	mended	to FY05 -	Conference Co	ommittee	* * * * *				
Move all of the Com Fish Revolving Loan Fithe Commercial Fisheries Division	unding to	Dec	-830.5	0.0	0.0	0.0	0.0	0.0	0.0	-830.5	0	. 0	0
1036 Cm Fish Ln	-830.5												
Replace all of the Com Fish Revolving Loan with GF	Funding	Inc	830.5	0.0	0.0	0.0	0.0	0.0	0.0	830.5	. 0	0	0
1004 Gen Fund	830.5												
Fully fund GF amount of the PERS increase	е	Inc	9.3	9.3	0.0	0.0	0.0	0.0	0.0	0.0	0	0	0
1004 Gen Fund	9.3												
FY05 Non-Covereds Health Insurance		SalAdj	0.5	0.5	0.0	0.0	0.0	0.0	0.0	0.0	0	0	. 0
1002 Fed Rcpts 1004 Gen Fund	0.1 0.4												
Sen Fin Amd: Replace GF with CFRLF		FndChg	0.0	0.0	0.0	0.0	0.0	0.0	0.0	0.0	. 0	0	0
1004 Gen Fund 1036 Cm Fish Ln	-9.3 9.3												
FY 05 Bargaining Unit Contract Terms: Supe	ervisory Unit	SalAdj	3.2	3.2	0.0	0.0	0.0	0.0	0.0	0.0	0	0	0
1002 Fed Rcpts 1004 Gen Fund	1.3 1.9												

)		
4		
		THIS PAGE INTENTIONALLY LEFT BLANK
	· ·	
<u> </u>		
- Comment of the Comm		

Numbers & Language

Agency: Department of Fish and Game

Appropriation: Administration and Suppor	t
--	---

Allocation:	EVOS Truste	e Council									
	O3Actual	<u>04MgtPln</u>	O4SupRPL	Gov Amd	House	<u>Senate</u>	<u>Enacted</u>	Bills	<u>OpInCap</u>	O5Budget	O4MgtPln to O5Budget
Total	0.0	3,881.6	0.0	3,552.7	3,552.7	4,447.7	4,447.7	0.0	0.0	4,447.7	566.1 14.6 %
Objects of Expenditur	re:										
Personal Services	0.0	1,087.2	0.0	758.3	758.3	762.9	762.9	0.0	0.0	762.9	-324.3 -29.8 %
Travel	0.0	80.6	0.0	80.6	80.6	80.6	80.6	0.0	0.0	80.6	0.0
Services	0.0	2,675.5	0.0	2,675.5	2,675.5	2,675.5	2,675.5	0.0	0.0	2,675.5	0.0
Commodities	0.0	38.3	0.0	38.3	38.3	38.3	38.3	0.0	0.0	38.3	0.0
Capital Outlay	0.0	0.0	0.0	0.0	0.0	0.0	0.0	0.0	0.0	0.0	0.0
Grants, Benefits	0.0	0.0	0.0	0.0	0.0	0.0	0.0	0.0	0.0	0.0	0.0
Miscellaneous	0.0	0.0	0.0	0.0	0.0	890.4	890.4	0.0	0.0	890.4	890.4 100.0 %
Funding Sources:											
F 1002 Fed Rcpts	0.0	100.0	0.0	100.0	100.0	990.4	990.4	0.0	0.0	990.4	890.4 890.4 %
O 1018 EVOS Trust	0.0	3,681.6	0.0	3,352.7	3,352.7	3,357.3	3,357.3	0.0	0.0	3,357.3	-324.3 -8.8 %
O 1108 Stat Desig	0.0	100.0	0.0	100.0	100.0	100.0	100.0	0.0	0.0	100.0	0.0
Positions:					,						
Perm Full Time	0	13	0	10	10	10	10	0	0	10	-3 -23.1 %
Perm Part Time	0		0	0	0	0	0	0	0	0	0
Temporary	. 0	. 0	0	0	0	0	0	0	0	0	0

Numbers & Language

Agency: Department of Fish and Game

Appropriation: Administration and Support

Allocation:

EVOS Trustee Council

Transaction Title		Trans Type	Total Expenditure	Personal Services	Travel	Services	Commodities	Capital Outlay	Grants	Misc	PFT	PPT	Tmp
			****	FY04 - Con	ference C	Committee	****						
FY04 Conference Committee		ConfCom	3,881.6	1,087.2	80.6	2,675.5	38.3	0.0	0.0	0.0	13	1	0
1002 Fed Rcpts 1018 EVOS Trust 1108 Stat Desig	100.0 3,681.6 100.0												
		* * * * * Cha	nges from FY04 -	Conference	Commit	tee to FY04	4 - Manageme	nt Plan *	* * * *				
Transfer of PCN 11-6110 to SF Habitat Cor ADN 11-4-0108	TrOut	0.0	0.0	0.0	0.0	0.0	0.0	0.0	0.0	0	-1	0	
		* * * * * Cha	anges from FY04	- Managem	ent Plan	to FY05 - (Governor's Am	ended *	* * * *				
Changes to Retirement and Other Personal Rates	SalAdj	55.7	55.7	0.0	0.0	0.0	0.0	0.0	0.0	0	0	0	
1018 EVOS Trust	55.7												
Transfer Out of EVOS Authority to Sport Fi Component	sh Habitat	TrOut	-384.6	-384.6	0.0	0.0	0.0	0.0	0.0	0.0	0	0	0
1018 EVOS Trust	-384.6												
Decrement PCNs 11-7003, 11-7006, 11-700)7	PosAdj	0.0	0.0	0.0	0.0	0.0	0.0	0.0	0.0	-3	0	0
		* * * *	* Changes from I	FY05 - Gove	ernor's Ar	mended to	FY05 - Senate	e****					
Fund the Gulf Ecosystem Monitoring Progra increase FY05 Fed Auth by \$148.3	ım (\$742.1) &	Inc	890.4	0.0	0.0	0.0	0.0	0.0	0.0	890.4	0,	0	0
1002 Fed Rcpts	890.4												
FY05 Non-Covereds Health Insurance		SalAdj	4.6	4.6	0.0	0.0	0.0	0.0	0.0	0.0	0	. 0	0
1018 EVOS Trust	4.6	*											
		* * * * * Chang	es from FY05 - C	Sovernor's A	mended	to FY05 -	Conference Co	ommittee	* * * * *				
Fund the Gulf Ecosystem Monitoring Progra increase FY05 Fed Auth by \$148.3	· Inc	890.4	0.0	0.0	0.0	0.0	0.0	0.0	890.4	0	0	0	
1002 Fed Rcpts	890.4												
FY05 Non-Covereds Health Insurance		SalAdj	4.6	4.6	0.0	0.0	0.0	0.0	0.0	0.0	0	0	0
1018 EVOS Trust	4.6												

Numbers & Language

Agency: Department of Fish and Game

Appropriation:

Administration and Support

Allocation:

State Facilities Maintenance

Allocation.	State Facilities	s maintenan	ice								
	<u>O3Actual</u>	04MgtPln	04SupRPL	Gov Amd	House	<u>Senate</u>	<u>Enacted</u>	Bills	<u>OpInCap</u>	O5Budget	04MgtPln to 05Budget
Total	675.3	1,008.8	0.0	1,008.8	1,008.8	1,008.8	1,008.8	0.0	0.0	1,008.8	0.0
Objects of Expenditur	<u>e:</u>							•			
Personal Services	0.0	0.0	0.0	0.0	0.0	0.0	0.0	0.0	0.0	0.0	0.0
Travel	0.0	0.0	0.0	0.0	0.0	0.0	0.0	0.0	0.0	0.0	0.0
Services	675.0	1,008.8	0.0	1,008.8	1,008.8	1,008.8	1,008.8	0.0	0.0	1,008.8	0.0
Commodities	0.3	0.0	0.0	0.0	0.0	0.0	0.0	0.0	0.0	0.0	0.0
Capital Outlay	0.0	0.0	0.0	0.0	0.0	0.0	0.0	0.0	0.0	0.0	0.0
Grants, Benefits	0.0	0.0	0.0	0.0	0.0	0.0	0.0	0.0	0.0	0.0	0.0
Miscellaneous	0.0	0.0	0.0	0.0	0.0	0.0	0.0	0.0	0.0	0.0	0.0
Funding Sources:				•							
O 1007 I/A Rcpts	675.3	1,008.8	0.0	1,008.8	1,008.8	1,008.8	1,008.8	0.0	0.0	1,008.8	0.0
Positions:											
Perm Full Time	0	0	0	0	0.	. 0	0	0	0	. 0	. 0
Perm Part Time	0	0	0	0	· 0	0	0	0	. 0	0	0
Temporary	0	0	0	0	0	0	0	0	0	0	0

Numbers & Language

Agency: Department of Fish and Game

Appropriation: Administration and Support

Allocation: State Facilities Maintenance

Transaction Title		Trans Type	Total Expenditure	Personal Services	Travel	Services	Commodities	Capital Outlay	Grants	Misc	PFT	PPT	Tmp
			****	FY04 - Con	ference (Committee	****						
FY04 Conference Committee		ConfCom	1,008.8	0.0	0.0	1,008.8	0.0	0.0	0.0	0.0	0	. 0	0
1007 I/A Ropts	1.008.8												

Numbers & Language

Agency: Department of Fish and Game

Appropriation:

Administration and Support

Allocation:

Fish and Game State Facilities Rent

	<u>03Actual</u>	04MgtPln	04SupRPL	Gov Amd	House	<u>Senate</u>	<u>Enacted</u>	Bills	<u>OpInCap</u>	O5Budget	O4MgtPln to O5Budget
Total	263.4	275.2	0.0	275.2	275.2	275.2	275.2	0.0	0.0	275.2	0.0
Objects of Expenditure:											
Personal Services	0.0	0.0	0.0	0.0	0.0	0.0	0.0	0.0	0.0	0.0	0.0
Travel	0.0	0.0	0.0	0.0	0.0	0.0	0.0	0.0	0.0	0.0	0.0
Services	263.4	275.2	0.0	275.2	275.2	275.2	275.2	0.0	0.0	275.2	0.0
Commodities	0.0	0.0	0.0	0.0	0.0	0.0	0.0	0.0	0.0	0.0	0.0
Capital Outlay	0.0	0.0	0.0	0.0	0.0	0.0	0.0	0.0	0.0	0.0	0.0
Grants, Benefits	0.0	. 0.0	0.0	0.0	0.0	0.0	0.0	0.0	0.0	0.0	0.0
Miscellaneous	0.0	0.0	0.0	0.0	0.0	0.0	0.0	0.0	0.0	0.0	0.0
Funding Sources:											
G 1004 Gen Fund	181.8	193.6	0.0	193.6	193.6	193.6	193.6	0.0	0.0	193.6	0.0
O 1156 Rcpt Svcs	81.6	81.6	0.0	81.6	81.6	81.6	81.6	0.0	0.0	81.6	0.0
Positions:											
Perm Full Time	0	0	0	0	, 0	0	0	.0	0	0	0
Perm Part Time	0	0	0	. 0	. 0	0	0	0	0	0	0
Temporary	. 0	0	0	0	0	0	0	. 0	0	0	0

Numbers & Language

Agency: Department of Fish and Game

Appropriation: Administration and Support

Allocation: Fish and Game State Facilities Rent

Transaction Title	Trans Type	Total Expenditure	Personal Services	Travel	Services	Commodities	Capital Outlay	Grants	Misc	PFT	PPT	Tmp	
	***** FY04 - Conference Committee * * * * *												
FY04 Conference Committee		ConfCom	275.2	0.0	0.0	275.2	0.0	0.0	0.0	0.0	0	0	0
1004 Gen Fund 1156 Rcpt Svcs	193.6 81.6												
		* * * * * Ch	anges from FY04	- Managem	ent Plan	to FY05 - 0	Governor's Am	ended *	***				
Transfer of Leasing Funds From Department of Administration for DFG Lease Costs	f	ATrin	1,000.0	0.0	0.0	1,000.0	0.0	0.0	0.0	0.0	0	0	0
1004 Gen Fund	1,000.0												
Reduce General Funds for DFG Leases and Rewith Federal Funds	eplace	Dec	-1,000.0	0.0	0.0	-1,000.0	0.0	0.0	0.0	0,0	0	0	0
1004 Gen Fund	-1,000.0	,											

Numbers & Language

Agency: Department of Fish and Game


Appropriation:

Habitat

Allocation:

Habitat

7 modulon.	O3Actual	04MgtPln	04SupRPL	Gov Amd	House	Senate	Enacted	Bills	OpInCap	05Budget	O4MgtPln to O5Budget
Total	4,278.5	0.0	0.0	0.0	0.0	. 0.0	0.0	0.0	0.0	0.0	0.0
Objects of Expendit	ure:										
Personal Services	3,524.0	0.0	0.0	0.0	0.0	0.0	0.0	0.0	0.0	0.0	0.0
Travel	173.4	0.0	0.0	0.0	0.0	0.0	0.0	0.0	0.0	0.0	0.0
Services	434.5	0.0	0.0	0.0	0.0	0.0	0.0	0.0	0.0	0.0	0.0
Commodities	146.5	0.0	0.0	0.0	0.0	0.0	0.0	0.0	0.0	0.0	0.0
Capital Outlay	0.1	0.0	0.0	0.0	0.0	0.0	0.0	0.0	0.0	0.0	0.0
Grants, Benefits	0.0	0.0	0.0	0.0	. 0.0	0.0	0.0	0.0	0.0	0.0	0.0
Miscellaneous	0.0	0.0	0.0	0.0	0.0	0.0	0.0	0.0	0.0	0.0	0.0
Funding Sources:											
F 1002 Fed Rcpts	102.0	0.0	0.0	0.0	0.0	0.0	0.0	0.0	0.0	0.0	0.0
G 1003 G/F Match	182.5	0.0	0.0	0.0	0.0	0.0	0.0	0.0	0.0	0.0	0.0
G 1004 Gen Fund	1,841.3	0.0	0.0	0.0	0.0	0.0	0.0	0.0	0.0	0.0	0.0
O 1007 I/A Rcpts	1,762.1	0.0	0.0	0.0	0.0	0.0	0.0	0.0	0.0	0.0	0.0
O 1055 IA/OIL HAZ	73.8	0.0	0.0	0.0	0.0	0.0	0.0	0.0	0.0	0.0	0.0
O 1108 Stat Desig	316.8	0.0	0.0	0.0	0.0	0.0	0.0	0.0	0.0	0.0	0.0
Positions:											
Perm Full Time	49	0	0	0	0	0	0	. • 0	0	0	0
Perm Part Time	12	0	0	0	0 -	0	0	0	0	0	0
Temporary	8	0	0	0	0	. 0	0	0	. 0	0	0



Numbers & Language

Agency: Department of Fish and Game

Appropriation:

Habitat

Allocation:

Habitat Special Projects

•	<u>03Actual</u>	04MgtPln	O4SupRPL	Gov Amd	House	Senate	Enacted	Bills	OpInCap	O5Budget	04MgtPln to 05Budget
Total	2,478.0	0.0	0.0	0.0	0.0	0.0	0.0	0.0	0.0	0.0	0.0
Objects of Expenditure:											
Personal Services	2,015.2	0.0	0.0	0.0	0.0	0.0	0.0	0.0	0.0	0.0	0.0
Travel	60.5	0.0	0.0	0.0	0.0	0.0	0.0	0.0	0.0	0.0	0.0
Services	335.2	0.0	0.0	0.0	0.0	0.0	0.0	0.0	0.0	0.0	0.0
Commodities	60.4	0.0	0.0	0.0	0.0	0.0	0.0	0.0	0.0	0.0	0.0
Capital Outlay	6.7	0.0	0.0	0.0	0.0	0.0	0.0	0.0	0.0	0.0	0.0
Grants, Benefits	0.0	0.0	0.0	0.0	0.0	0.0	0.0	0.0	0.0	0.0	0.0
Miscellaneous	0.0	0.0	0.0	0.0	, 0.0	0.0	0.0	0.0	0.0	0.0	0.0
Funding Sources:											
F 1002 Fed Rcpts	599.6	0.0	0.0	0.0	0.0	0.0	0.0	0.0	0.0	0.0	0.0
O 1007 I/A Rcpts	411.5	0.0	0.0	0.0	0.0	0.0	0.0	0.0	0.0	0.0	0.0
O 1061 CIP Rcpts	1,132.9	0.0	0.0	0.0	0.0	0.0	0.0	0.0	0.0	0.0	0.0
O 1108 Stat Desig	334.0	0.0	0.0	0.0	0.0	0.0	0.0	0.0	0.0	0.0	0.0
Positions:											
Perm Full Time	34	0	0	0	0	0	. 0	0	0	0	0
Perm Part Time	10	0	0	0	0	0	0	0	0	0	0
Temporary	4	0	0	0	0	. 0	. 0	.0	0	. 0	0



Allocation Detail - FY 2005 Operating Budget - Conf Comm Structure

Numbers & Language

Agency: Department of Fish and Game


Appropriation:

Habitat

Allocation:

Exxon Valdez Restoration

	O3Actual	04MgtPln	O4SupRPL	Gov Amd	House	Senate	Enacted	Bills	OpInCap	05Budget	04MgtPln to 05Budget
Total	2,823.5	0.0	0.0	0.0	0.0	0.0	0.0	0.0	0.0	0.0	0.0
Objects of Expenditure:											
Personal Services	944.3	0.0	0.0	0.0	0.0	0.0	0.0	0.0	0.0	0.0	0.0
Travel	81.7	0.0	0.0	0.0	0.0	0.0	0.0	0.0	0.0	0.0	0.0
Services	1,642.8	0.0	0.0	0.0	0.0	0.0	0.0	0.0	0.0	0.0	0.0
Commodities	122.4	0.0	0.0	0.0	0.0	0.0	0.0	0.0	0.0	0.0	0.0
Capital Outlay	32.3	0.0	0.0	0.0	0.0	0.0	0.0	0.0	0.0	0.0	0.0
Grants, Benefits	0.0	0.0	0.0	0.0	0.0	0.0	0.0	0.0	0.0	0.0	0.0
Miscellaneous	0.0	0.0	0.0	0.0	0.0	0.0	0.0	0.0	0.0	0.0	0.0
Funding Sources:											
O 1018 EVOS Trust	2,823.5	0.0	0.0	0.0	0.0	0.0	0.0	0.0	0.0	0.0	0.0
Positions:											
Perm Full Time	15	0	0	0	0	0	0	0	0	0	0
Perm Part Time	0	0	0	0	, 0	0	0	0	0	0	· 0
Temporary	0	0	0	0	0	0	0	. 0 ,	0	0	0 .



Allocation Detail - FY 2005 Operating Budget - Conf Comm Structure

Numbers & Language

Agency: Department of Fish and Game

Appropriation:

Commercial Fisheries Entry Commission

Allocation:

Commercial Fisheries Entry Commission

Allocation:	Commercial Fi	sheries Ent	ry Commiss	ion								
	<u>O3Actual</u>	<u>04MgtPln</u>	O4SupRPL	Gov Amd	<u>House</u>	Senate	<u>Enacted</u>	Bills	OpInCap	<u>05Budget</u>	04MgtPln to 05	Budget
Total	2,734.0	2,755.7	0.0	2,759.7	2,759.7	2,894.3	2,894.3	0.0	0.0	2,894.3	138.6	5.0 %
Objects of Expendit	ture:											
Personal Services	2,291.1	2,452.1	0.0	2,409.2	2,409.2	2,543.8	2,543.8	0.0	0.0	2,543.8	91.7	3.7 %
Travel	20.5	31.5	0.0	31.5	31.5	31.5	31.5	0.0	0.0	31.5	0.0	
Services	292.6	220.0	0.0	266.9	266.9	266.9	266.9	0.0	0.0	266.9	46.9	21.3 %
Commodities	123.0	37.1	0.0	37.1	37.1	37.1	37.1	0.0	0.0	37.1	0.0	
Capital Outlay	6.8	15.0	0.0	15.0	15.0	15.0	15.0	0.0	0.0	15.0	0.0	
Grants, Benefits	0.0	0.0	0.0	0.0	0.0	0.0	0.0	0.0	0.0	0.0	0.0	
Miscellaneous	0.0	0.0	0.0	0.0	0.0	0.0	0.0	0.0	0.0	0.0	0.0	
Funding Sources:												
F 1002 Fed Rcpts	0.0	112.4	0.0	114.4	114.4	114.4	114.4	0.0	0.0	114.4	2.0	1.8 %
O 1007 I/A Rcpts	28.1	50.4	0.0	52.4	52.4	52.7	52.7	0.0	0.0	52.7	2.3	4.6 %
O 1156 Rcpt Svcs	2,705.9	2,592.9	0.0	2,592.9	2,592.9	2,727.2	2,727.2	0.0	0.0	2,727.2	134.3	5.2 %
Positions:					•						•	
Perm Full Time	31	30	. 0	29	29	29	29	0	.0	29	-1	-3.3 %
Perm Part Time	5	6	0	4	4	4	4	0	0	4	-2	-33.3 %
Temporary	0	0	0	0	0	0	0	0	0	0	0	

Change Detail - FY 2005 Operating Budget - Conf Comm Structure

Numbers & Language

Agency: Department of Fish and Game

Appropriation: Commercial Fisheries Entry Commission

Allocation:

Commercial Fisheries Entry Commission

Transaction Title		Trans Type	Total Expenditure	Personal Services	Travel	Services	Commodities	Capital Outlay	Grants	Misc	PFT	PPT	Tmp
			****	FY04 - Con	ference C	Committee	****						<u>,</u>
FY04 Conference Committee		ConfCom	2,905.7	2,452.1	31.5	332.4	69.7	20.0	0.0	0.0	30	6	. 0
1002 Fed Rcpts 1007 I/A Rcpts 1156 Rcpt Svcs	112.4 50.4 2,742.9												
		* * * * * Cha	nges from FY04 -	Conference	e Commit	tee to FY0	4 - Manageme	ent Plan *	****				
Reduction of \$150.0 RSS, Sec 1, Ch 83, SLA L15, (HB 75) ADN 11-4-0171	03, P15,	Veto04	-150.0	0.0	0.0	-150.0	0.0	0.0	0.0	0.0	0	. 0	0
1156 Rcpt Svcs	-150.0												
Line Item Transfer from Equipment and Suppli Contractual ADN 11-4-0126	es to	LIT	0.0	0.0	0.0	37.6	-32.6	5.0	0.0	0.0	0	0	. 0
		* * * * * Cha	anges from FY04	- Managem	ent Plan	to FY05 - 0	Governor's Am	nended *	* * * *				
Line Item transfer from Personal Services to Contractual Services		LIT	0.0	-46.9	0.0	46.9	0.0	0.0	0.0	0.0	0	0	0 ,
Changes to Retirement and Other Personal Sonates	ervices	SalAdj	4.0	4.0	0.0	0.0	. 0.0	0.0	0.0	0.0	0	0	0
1002 Fed Rcpts 1007 I/A Rcpts	2.0 2.0												
Delete PCNs 11-3007, 11-3037 & 11-3048		PosAdj	0.0	0.0	0.0	0.0	0.0	0.0	0.0	0.0	-1	-2	0
		***	* Changes from I	FY05 - Gove	ernor's Aı	mended to	FY05 - Senat	ie * * * * *					
Add funding for the PERS increase		Inc	120.0	120.0	0.0	0.0	0.0	0.0	0.0	0.0	0	0	0
1156 Rcpt Svcs	120.0												
FY05 Non-Covereds Health Insurance		SalAdj	14.6	14.6	0.0	0.0	0.0	0.0	0.0	0.0	0	0	0 -
1007 I/A Repts 1156 Rept Sves	0.3 14.3												
		* * * * * Chang	ges from FY05 - 0	Governor's A	Amended	to FY05 -	Conference C	ommittee	****				
Add funding for the PERS increase		inc	120.0	120.0	0.0	0.0	0.0	0.0	0.0	0.0	0	0	0
1156 Rcpt Svcs	120.0												
FY05 Non-Covereds Health Insurance		SalAdj	14.6	14.6	0.0	0.0	0.0	0.0	0.0	0.0	0	0	0 .
1007 I/A Rcpts	0.3												

Change Detail - FY 2005 Operating Budget - Conf Comm Structure

Numbers & Language

Agency: Department of Fish and Game

Appropriation: Commercial Fisheries Entry Commission

Allocation: Commercial Fisheries Entry Commission

Transaction Title		Trans Type	Total Expenditure	Personal Services	Travel	Services	Commodities	Capital Outlay	Grants	Misc	PFT	PPT	Ттр
		* * * * * Chang	ges from FY05 -	Governor's A	Amended	to FY05 -	Conference Co	ommittee	****				
1156 Rcpt Svcs	14.3												
				****F	Y05 - Bills	****							
SB 347: Comm. Fishing Moratoria, Incl. AK	Gulf	FisNot	40.8	0.0	8.0	32.8	0.0	0.0	0.0	0.0	0	0	. 0
1156 Rcpt Svcs	40.8												
Did Not Pass: SB 347: Comm. Fishing Mor AK Gulf	ratoria, Incl.	FisNot	-40.8	0.0	-8.0	-32.8	0.0	0.0	0.0	0.0	0	0	0
1156 Rcpt Svcs	-40.8												





Transaction Detail - FY 2005 Operating Budget - Conf Comm Structure

Numbers & Language

05Vetoes Column

Agency: Department of Fish and Game

	Trans Type	Total Expnd	Personal Services	Travel	Services	Commodities	Capital Outlay	Grants	Misc	PFT	PPT	Tmp
Commercial Fisheries												
Southeast Region Fisheries Management ADN 11-5-0097 - Veto Reduction in Travel Funding 1004 Gen Fund -2.8	Veto	-2.8	0.0	-2.8	0.0	0.0	0.0	0.0	0.0	0	0	. 0
ADN 11-5-0098 - Veto Reduction in State Vehicle Funding 1004 Gen Fund -1.7	Veto	-1.7	0.0	0.0	-1.7	0.0	0.0	0.0	0.0	0	0	0
		-4.5	0.0	-2.8	-1.7	0.0	0.0	0.0	0.0	0	0	0
Central Region Fisheries Management ADN 11-5-0099 - Veto Reduction in Travel Funding 1004 Gen Fund -4.0	Veto	-4.0	-0.0	-4.0	0.0	0.0	0.0	0.0	0.0	0	0	0
ADN 11-5-0100 - Veto Reduction in State Vehicle Funding 1004 Gen Fund -2.4	Veto	-2.4	0.0	0.0	-2.4	0.0	0.0	0.0	0.0	0	0	0
		-6.4	0.0	-4.0	-2.4	0.0	0.0	0.0	0.0	0	0	0
AYK Region Fisheries Management ADN 11-5-0101 - Veto Reduction in Travel Funding 1004 Gen Fund -3.0	Veto	-3.0	0.0	-3.0	0.0	0.0	0.0	0.0	0.0	0	0	0
ADN 11-5-0102 - Veto Reduction in State Vehicle Funding 1004 Gen Fund -1.8	Veto	-1.8	0.0	0.0	-1.8	0.0	0.0	0.0	0.0	0	0	0
		-4.8	0.0	-3.0	-1.8	0.0	0.0	0.0	0.0	0	0	0
Westward Region Fisheries Management ADN 11-5-0115 - Veto Reduction in Travel Funding 1004 Gen Fund -3.9	Veto	-3.9	0.0	-3.9	0.0	0.0	0.0	0.0	0.0	0	0	0
ADN 11-5-0116 - Veto Reduction in State Vehicle Funding 1004 Gen Fund -2.3	Veto	-2.3	0.0	0.0	-2.3	0.0	0.0	0.0	0.0	0	0	0
		-6.2	0.0	-3.9	-2.3	0.0	0.0	0.0	0.0	0	0	. 0
Headquarters Fisheries Management ADN 11-5-0117 - Veto Reduction in Travel Funding 1004 Gen Fund -1.5	Veto	-1.5	0.0	-1.5	0.0	0.0	0.0	0.0	0.0	0	0	0
ADN 11-5-0118 - Veto Reduction in State Vehicle Funding 1004 Gen Fund -0.9	Veto	-0.9	0.0	0.0	-0.9	0.0	0.0	0.0	0.0	0	0	0
		-2.4	0.0	-1.5	-0.9	0.0	0.0	0.0	0.0	0	0	0

Transaction Detail - FY 2005 Operating Budget - Conf Comm Structure

Numbers & Language

05Vetoes Column

Agency: Department of Fish and Game

	Trans Type	Total Expnd	Personal Services	Travel	Services	Commodities	Capital Outlay	Grants	Misc	PFT	PPT	Tmp
Fisheries Development				***************************************						 		
ADN 11-5-0119 - Veto Reduction in Travel Funding	Veto	-1.7	0.0	-1.7	0.0	0.0	0.0	0.0	0.0	0	0	0
1004 Gen Fund -1.7												
ADN 11-5-0120 - Veto Reduction in State Vehicle Funding 1004 Gen Fund -1.0	Veto		0.0	0.0	-1.0	0.0	0.0	0.0	0.0	0	0	0
		-2.7	0.0	-1.7	-1.0	0.0	0.0	0.0	0.0	 0	0	0
*** Appropriation Total ***		-27.0	0.0	-16.9	-10.1	0.0	0.0	0.0	0.0	 . 0	. 0	0
**** Agency Total * * * *		-27.0	0.0	-16.9	-10.1	0.0	0.0	0.0	0.0	0	0	0
***** Total - All Agencies *****		-27.0	0.0	-16.9	-10.1	0.0	0.0	0.0	0.0	0	0	0

Wordage Report - FY 2005 Operating Budget - Conf Comm Structure

Agency: Department of Fish and Game

	Gov Amd	<u>ConfCom</u>	<u>Enacted</u>	
Commercial Fisheries SE Region Fisheries Mgmt.				
Conditional Language The amount allocated for Southeast Region Fisheries Management includes the unexpended and unobligated balance on June 30, 2004, of the Department of Fish and Game receipts from commercial fisheries test fishing operations receipts under AS 16.05.050(a)(15).		X	X	
Intent The amount appropriated by this appropriation includes the unexpended and unobligated balance on June 30, 2004, of the Department of Fish and Game receipts from commercial fisheries test fishing operations receipts under AS 16.05.050(a)(15).	X			
Headquarters Fisheries Mgmt.				
Conditional Language The amount allocated for Headquarters Fisheries Management includes the unexpended and unobligated balance on June 30, 2004, of the Department of Fish and Game, Commercial Fisheries Entry Commission, program receipts from licenses, permits and other fees.		X	X	
Administration and Support F&G State Facilities Rent				
Conditional Language The amount allocated for Fish and Game State Facilities Rent includes the unexpended and unobligated balance on June 30, 2004, of the Department of Fish and Game, Commercial Fisheries Entry Commission, program receipts from licenses, permits and other fees.		Х	X	

Wordage Report - FY 2005 Operating Budget - Conf Comm Structure

Agency: Department of Fish and Game

Gov Amd ConfCom Enacted

Commercial Fisheries Entry Com

Conditional Language

The amount appropriated for Commercial Fisheries Entry Commission includes the unexpended and unobligated balance on June 30, 2004, of the Department of Fish and Game, Commercial Fisheries Entry Commission, program receipts from licenses, permits and other fees.

X X

DEFINITIONS of TRANSACTIONS

ATrIn Inter-Agency Transfer Into an agency/component. Totals for ATrIn and ATrOut net zero statewide.

ATrOut Inter-Agency Transfer Out of an agency/component. Totals for ATrIn and ATrOut net zero statewide.

Dec Decrement (reduction) of funds (may include positions).

FisNot04 Fiscal Note appropriations for legislation effective in FY04.

FisNot Fiscal Note appropriations for legislation effective in FY05.

FndChg Net zero Fund Source Change.

Inc Increment (addition) of funds (may include positions).

IncOTI One-time increment (addition) of funds (may include positions) that will be removed from the budget in the next fiscal year.

Lang Appropriations in the *language sections* of the operating budget bill(s).

LIT Line Item Transfer moves funding between line items to reflect planned expenditures.

MisAdj Miscellaneous Adjustment is typically used to make adjustments that do not meet definitions of other transaction types.

MultiYr Appropriations affecting multiple fiscal years.

OTI One Time Item identifies a reduction made to an agency's base when FY04 funding will not be available for the current budget cycle

(FY05).

PosAdj Position increases or decreases with no funding change.

ReAprop Identifies *reappropriations* of prior appropriations.

RPL Revised Program – Legislative are budget additions reviewed/approved by the Legislative Budget and Audit Committee.

SalAdj Identifies Salary and Benefits adjustments and COLA distribution.

Special Special appropriations are operating appropriations made in bills other than the operating budget bill.

Suppl Supplemental appropriations adopted for the prior fiscal year (FY04).

TrIn Transfers Into an allocation from another allocation within an agency. Totals for TrIn and TrOut net zero department-wide.

TrOut Transfers Out of an allocation to another allocation within the agency. Totals for TrIn and TrOut net zero department-wide.

Unalloc Legislative *unallocated reductions* to be spread per agency discretion.

Veto Transactions reflecting *vetoed* appropriations.

			. 5
			- 4
			e e e e e e e e e e e e e e e e e e e