Fiscal Year 2005 Operating Budget

Department of Environmental Conservation



Legislative Finance Division

P.O. Box 113200 Juneau, Alaska 99811-3200 (907) 465-3795 (907) 465-1327 FAX www.legfin.state.ak.us

DEFINITIONS of COLUMNS

03Actual - Actual operating expenditures of the prior (closed) fiscal year.

FY04Auth – FY04 Authorized budget (includes FY04 Conference Committee, FY04 Bills, and FY04 operating appropriations included in other bills less vetoes).

04MgtPln —Authorized level of expenditures at the beginning of FY04 plus transfers (made at an agency's discretion) within appropriations.

04SupRPL – FY04 Supplemental operating appropriations and FY04 Revised Program-Legislative (RPLs). Capital Supplementals and Capital RPLs are excluded from this column.

Gov Amd - FY05 operating budget as proposed by the Governor to the legislature on December 15, 2002, and amended through the 45th legislative day.

House - The version of the FY05 operating bill adopted by the House of Representatives.

Senate - The version of the FY05 operating bill adopted by the Senate.

Enacted – The version of the FY05 operating bill adopted by the full legislature, adjusted for vetoes.

Bills – FY05 appropriations made by fiscal notes attached to new legislation, adjusted for vetoes. This column excludes capital project fiscal notes.

OpInCap – FY05 operating appropriations contained in the capital budget, adjusted for vetoes.

05Budget – Sums the **Enacted**, **Bills** and **OpInCap** columns to reflect the FY05 operating budget. FY05 RPLs and supplemental appropriations will increase the budget as they are approved. Appropriations carried forward and reappropriations that increase the FY05 budget are excluded from this column because the amounts are unknown at the date of publication.

FUND GROUPS

General	l .	Federal		Other
1003	General Fund Match	1002	Federal Receipts	All fund sources not in the general or federal
1004	General Fund Receipts	1013	Alcoholism and Drug Abuse Revolving Loan Fund	groups.
1005	General Fund/Program Receipts	1014	Donated Commodity/Handling Fee Account	
1037	General Fund/Mental Health	1016	Federal Incentive Payments	
		1033	CSED Surplus Property Revolving Fund	
		1043	Impact Aid for K-12 Schools	
		1063	National Petroleum Reserve Fund	
		1133	Indirect Cost Reimbursement	
		1149	Trans-Alaska Pipeline System Liability Fund	
		1187	Federal Mental Health	
		1188	Federal Unrestricted Receipts	
		1190	Adak Airport Operations	

Numbers & Language

	Appropriation/							Agono	. Dopuiti				allon
Page	Allocation	O3Actual	O4MqtPln	04SupRPL	Goy Amd	House	Senate	Enacted	Bills	OpinCap	05Budget	04MgtPln	to 05Budget
	Administration												
1	Office of the Commissioner	410.7	582.6	0.0	604.5	603.3	606.4	605.1	0.0	0.0	605.1	22.5	3.9 %
2	Information & Admin Services	6,051.1	4,358.4	0.0	3,482.3	3,400.7	3,483.1	3,487.7	0.0	0.0	3,487.7	-870.7	-20.0 %
3	State Support Services	0.0	0.0	0.0	397.9	397.9	397.9	397.9	0.0	0.0	397.9	397.9	100.0 %
	* Appropriation Total	6,461.8	4,941.0	0.0	4,484.7	4,401.9	4,487.4	4,490.7	0.0	0.0	4,490.7	-450.3	-9.1 %
	Environmental Health												
4	Environmental Health Director	291.3	266.7	0.0	266.7	266.3	267.1	266.6	0.0	0.0	266.6	-0.1	
5	Food Safety & Sanitation	3,418.6	2,838.5	0.0	2,934.8	2,934.8	2,934.8	2,934.5	287.9	0.0	3,222.4	383.9	13.5 %
6 ·	Laboratory Services	2,161.7	2,388.3	0.0	2,451.8	2,446.7	2,451.8	2,445.7	0.0	0.0	2,445.7	57.4	2.4 %
7	Drinking Water	3,712.1	4,453.5	0.0	3,780.0	3,734.1	3,780.0	3,735.8	0.0	0.0	3,735.8	-717.7	-16.1 %
8	Solid Waste Management	1,066.7	1,164.9	0.0	1,219.4	1,144.4	1,219.4	1,143.9	0.0	0.0	1,143.9	-21.0	-1.8 %
9 .	Air Director	217.9	224.6	0.0	218.2	216.5	218.7	216.6	0.0	0.0	216.6	-8.0	-3.6 %
10	Air Quality	5,832.1	6,533.0	0.0	6,704.3	6,700.0	6,704.8	6,703.6	0.0	0.0	6,703.6	170.6	2.6 %
	* Appropriation Total	16,700.4	17,869.5	0.0	17,575.2	17,442.8	17,576.6	17,446.7	287.9	0.0	17,734.6	-134.9	-0.8 %
	Spill Prevention and Response												
11	Spill Prev. & Resp. Director	201.2	204.7	0.0	215.8	215.8	216.3	216.3	0.0	0.0	216.3	11.6	5.7 %
12	Contaminated Sites Program	5,948.3	7,398.1	0.0	7,573.1	7,573.1	7,573.1	7,580.2	0.0	0.0	7,580.2	182.1	2.5 %
13	Industry Prep. & Pipeline Op.	2,844.7	3,510.6	0.0	3,375.7	3,375.7	3,375.7	3,379.0	0.0	0.0	3,379.0	-131.6	-3.7 %

Numbers & Language

	Appropriation/								, ,				
Page	Allocation	O3Actual	_04MqtPln	04SupRPL	Gov Amd	<u>House</u>	Senate	Enacted	<u>Bills</u>	OpInCap	05Budget	04MgtPln	to O5Budget
	Spill Prevention and Response												
14	Prevention and Emerg. Response	3,598.3	3,237.6	0.0	3,444.8	3,444.8	3,445.3	3,448.9	0.0	0.0	3,448.9	211.3	6.5 %
15	Response Fund Administration	1,754.6	1,799.0	0.0	1,834.4	1,834.4	1,834.4	1,835.3	0.0	0.0	1,835.3	36.3	2.0 %
	* Appropriation Total	14,347.1	16,150.0	0.0	16,443.8	16,443.8	16,444.8	16,459.7	0.0	0.0	16,459.7	309.7	1.9 %
	Water												
16	Water Quality	4,550.1	5,200.8	0.0	8,852.4	8,802.4	8,852.4	8,854.4	412.6	0.0	9,267.0	4,066.2	78.2 %
17	Facility Construction	5,280.4	5,768.0	0.0	5,875.3	5,870.3	5,877.9	5,875.2	0.0	0.0	5,875.2	107.2	1.9 %
	* Appropriation Total	9,830.5	10,968.8	0.0	14,727.7	14,672.7	14,730.3	14,729.6	412.6	0.0	15,142.2	4,173.4	38.0 %
	Environmental Quality					-						•	
18	Com'l Passenger Vessel Program	548.7	706.9	0.0	0.0	0.0	0.0	0.0	0.0	0.0	0.0	-706.9	-100.0 %
	* Appropriation Total	548.7	706.9	0.0	0.0	0.0	0.0	0.0	0.0	0.0	0.0	-706.9	-100.0 %
	Statewide Public Services												
19	Statewide Public Services	1,671.8	0.0	0.0	0.0	0.0	0.0	0.0	0.0	0.0	0.0	0.0	
	* Appropriation Total	1,671.8	0.0	0.0	0.0	0.0	0.0	0.0	0.0	0.0	0.0	0.0	
	Non-Pt Source Pollution Contri												
20	Non-Pnt Source Pollution Cntrl	1,689.0	1,715.4	0.0	0.0	0.0	0.0	0.0	0.0	0.0	0.0	-1,715.4	-100.0 %
	* Appropriation Total	1,689.0	1,715.4	0.0	0.0	0.0	0.0	0.0	0.0	0.0	0.0	-1,715.4	-100.0 %

Numbers & Language

	Appropriation/												
Page	Allocation	O3Actual	<u>04MqtPln</u>	04SupRPL	Gov Amd	House	Senate	Enacted	Bills	OpInCap	05Budget	04MqtPln t	o O5Budget
	Local Emergency Planning Comm												
21	Local Emergency Planning Comm	326.1	326.1	0.0	0.0	0.0	0.0	0.0	0.0	0.0	0.0	-326.1	-100.0 %
	* Appropriation Total	326.1	326.1	0.0	0.0	0.0	0.0	0.0	0.0	0.0	0.0	-326.1	-100.0 %
*** Tot	als for Agency	51,575.4	52,677.7	0.0	53,231.4	52,961.2	53,239.1	53,126.7	700.5	0.0	53,827.2	1,149.5	2.2 %
Genera	l Funds	11,549.1	11,371.1	0.0	11,540.3	11,398.4	11,672.1	11,523.7	254.8	0.0	11,778.5	407.4	3.6 %
Federa	I Receipts	13,987.9	15,932.1	0.0	16,415.0	16,415.0	16,416.4	16,428.6	235.0	0.0	16,663.6	731.5	4.6 %
Other F	unds	26,038.4	25,374.5	0.0	25,276.1	25,147.8	25,150.6	25,174.4	210.7	. 0.0	25,385.1	10.6	

Numbers & Language Fund Group: General Funds

	Appropriation/							Agency	: Departr	nent of En	ivironment	ai Conserv	ation
Page	Allocation	O3Actual	04MgtPln	04SupRPL	Gov Amd	House	Senate	Enacted	Bills	OpInCap	05Budget	04MgtPln 1	o O5Budget
	Administration									:			
1	Office of the Commissioner	303.2	311.1	0.0	309.5	308.3	310.9	309.1	0.0	0.0	309.1	-2.0	-0.6 %
2	Information & Admin Services	765.0	861.3	0.0	525.8	444.2	525.8	524.7	0.0	0.0	524.7	-336.6	-39.1 %
3	State Support Services	0.0	0.0	0.0	50.5	50.5	50.5	50.5	0.0	0.0	50.5	50.5	100.0 %
	* Appropriation Total	1,068.2	1,172.4	0.0	885.8	803.0	887.2	884.3	0.0	0.0	884.3	-288.1	-24.6 %
	Environmental Health											·	
4	Environmental Health Director	291.3	266.7	0.0	266.7	266.3	267.1	266.6	0.0	0.0	266.6	-0.1	
5	Food Safety & Sanitation	1,302.7	1,099.6	0.0	1,099.6	1,227.9	1,227.9	1,227.2	77.2	0.0	1,304.4	204.8	18.6 %
6	Laboratory Services	1,388.9	1,312.7	0.0	1,311.4	1,306.3	1,311.4	1,305.1	0.0	0.0	1,305.1	-7.6	-0.6 %
7	Drinking Water	1,392.1	1,624.6	0.0	870.8	824.9	870.8	824.5	0.0	0.0	824.5	-800.1	-49.2 %
8 .	Solid Waste Management	1,052.5	1,137.3	0.0	1,191.2	1,116.2	1,191.2	1,115.6	0.0	0.0	1,115.6	-21.7	-1.9 %
9	Air Director	215.1	218.2	0.0	218.2	216.5	218.7	216.6	0.0	0.0	216.6	-1.6	-0.7 %
10	Air Quality	1,441.5	1,239.7	0.0	1,227.6	1,223.3	1,227.6	1,221.9	0.0	0.0	1,221.9	-17.8	-1.4 %
	* Appropriation Total	7,084.1	6,898.8	0.0	6,185.5	6,181.4	6,314.7	6,177.5	77.2	0.0	6,254.7	-644.1	-9.3 %
	Spill Prevention and Response												
14	Prevention and Emerg. Response	0.0	30.0	0.0	12.0	12.0	12.0	12.0	0.0	0.0	12.0	-18.0	-60.0 %
	* Appropriation Total	0.0	30.0	0.0	12.0	12.0	12.0	12.0	0.0	0.0	12.0	-18.0	-60.0 %

Numbers & Language Fund Group: General Funds

Appropriation/

t e	Enacted	Bills	OpInCap	05Budget	04MgtPln t	o 05Budget
. 2	3,522.5	177.6	0.0	3,700.1	1,367.5	58.6 %

_													
<u>Page</u>	Allocation	<u>O3Actual</u>	04MgtPln	04SupRPL	Gov Amd	House	Senate	<u>Enacted</u>	Bills	OpInCap	05Budget	04MgtPln t	o 05Budget
	Water												
16	Water Quality	2,294.8	2,332.6	0.0	3,524.2	3,474.2	3,524.2	3,522.5	177.6	0.0	3,700.1	1,367.5	58.6 %
17	Facility Construction	1,002.9	937.3	0.0	932.8	927.8	934.0	927.4	0.0	0.0	927.4	-9.9	-1.1 %
	* Appropriation Total	3,297.7	3,269.9	0.0	4,457.0	4,402.0	4,458.2	4,449.9	177.6	0.0	4,627.5	1,357.6	41.5 %
	Statewide Public Services												
19	Statewide Public Services	99.1	0.0	0.0	0.0	0.0	0.0	0.0	0.0	0.0	0.0	0.0	
	* Appropriation Total	99.1	0.0	0.0	0.0	0.0	0.0	0.0	0.0	0.0	0.0	0.0	
*** Tot	als for Agency	11,549.1	11,371.1	0.0	11,540.3	11,398.4	11,672.1	11,523.7	254.8	0.0	11,778.5	407.4	3.6 %

Agency Totals - FY 2005 Operating Budget - Conf Comm Structure


Numbers & Language


	O3Actual	<u>04MatPln</u>	O4SupRPL	Gov Amd	House	Senate	Enacted	Bills	OpInCap	05Budget	04MgtPln	to O5Budget
Totals for Agency	51,575.4	52,677.7	0.0	53,231.4	52,961.2	53,239.1	53,126.7	700.5	0.0	53,827.2	1,149.5	2.2 %
Objects of Expenditure:												
Personal Services	31,639.1	32,677.2	0.0	33,174.8	32,995.0	33,182.5	33,169.1	229.6	0.0	33,398.7	721.5	2.2 %
Travel	1,930.1	2,741.7	0.0	2,655.3	2,628.0	2,655.3	2,617.2	31.0	0.0	2,648.2	-93.5	-3.4 %
Services	13,870.6	12,421.3	0.0	12,543.3	12,484.5	12,543.3	12,483.4	322.5	0.0	12,805.9	384.6	3.1 %
Commodities	875.4	857.6	0.0	862.6	860.8	862.6	861.6	76.0	0.0	937.6	80.0	9.3 %
Capital Outlay	965.3	733.9	0.0	749.4	746.9	749.4	749.4	41.4	0.0	790.8	56.9	7.8 %
Grants, Benefits	2,294.9	3,246.0	0.0	3,246.0	3,246.0	3,246.0	3,246.0	0.0	0.0	3,246.0	0.0	
Miscellaneous	0.0	0.0	0.0	0.0	0.0	0.0	0.0	0.0	0.0	0.0	0.0	
Funding Sources:									•			-
F 1002 Fed Rcpts	13,987.9	15,932.1	0.0	16,415.0	16,415.0	16,416.4	16,428.6	235.0	0.0	16,663.6	731.5	4.6 %
G 1003 G/F Match	2,803.1	2,685.2	0.0	2,680.7	2,680.7	2,680.8	2,679.2	0.0	0.0	2,679.2	-6.0	-0.2 %
G 1004 Gen Fund	7,497.8	7,360.8	0.0	7,422.4	7,280.5	7,554.1	7,409.1	254.8	0.0	7,663.9	303.1	4.1 %
G 1005 GF/Prgm	1,248.2	1,325.1	0.0	1,437.2	1,437.2	1,437.2	1,435.4	0.0	0.0	1,435.4	110.3	8.3 %
O 1007 I/A Rcpts	5,480.0	1,528.6	0.0	1,156.6	1,156.6	1,156.6	1,157.0	0.0	0.0	1,157.0	-371.6	-24.3 %
O 1018 EVOS Trust	2.8	0.0	0.0	0.0	0.0	0.0	0.0	0.0	0.0	0.0	0.0	
O 1036 Cm Fish Ln	175.0	177.2	0.0	184.3	0.0	0.0	0.0	0.0	0.0	0.0	-177.2	-100.0 %
O 1052 Oil/Haz Fd	12,174.2	13,500.1	0.0	13,464.7	13,464.7	13,465.9	13,481.3	0.0	0.0	13,481.3	-18.8	-0.1 %
O 1061 CIP Rcpts	2,097.9	2,505.1	0.0	2,597.5	2,597.5	2,598.9	2,601.6	0.0	0.0	2,601.6	96.5	3.9 %
O 1075 Clean Wtr	385.7	475.5	0.0	489.1	489.1	489.2	489.7	0.0	0.0	489.7	14.2	3.0 %
O 1079 Tank RLF	767.1	989.6	0.0	964.5	964.5	964.5	964.5	0.0	0.0	964.5	-25.1	-2.5 %
O 1093 Clean Air	2,386.6	3,772.9	0.0	3,890.2	3,890.2	3,890.2	3,893.5	0.0	0.0	3,893.5	120.6	3.2 %
O 1100 ADWF	442.7	541.8	0.0	557.0	557.0	557.1	557.8	0.0	0.0	557.8	16.0	3.0 %
							* 1					

Agency Totals - FY 2005 Operating Budget - Conf Comm Structure

Numbers & Language

•												
	O3Actual_	O4MqtPln	04SupRPL	Gov Amd	<u>House</u>	Senate	Enacted	Bills	OpInCap	05Budget	04MgtPln	to O5Budget
O 1108 Stat Desig	1.6	77.4	0.0	77.4	77.4	77.4	77.4	0.0	0.0	77.4	0.0	
O 1156 Rcpt Svcs	1,576.1	1,099.4	0.0	1,181.2	1,237.2	1,237.2	1,237.6	210.7	0.0	1,448.3	348.9	31.7 %
O 1166 Vessel Com	548.7	706.9	0.0	713.6	713.6	713.6	714.0	0.0	0.0	714.0	7.1	1.0 %
Positions:								-, -				
Perm Full Time	490	479	. 0	467	465	467	466	4	. 0	470	-9	-1.9 %
Perm Part Time	10	9	0	5	5	5	5	0	. 0	5	-4	-44.4 %
Temporary	4	4	0	. 4	4	4	4	0	0	4	0	
Funding Summary:												
General Funds	11,549.1	11,371.1	0.0	11,540.3	11,398.4	11,672.1	11,523.7	254.8	0.0	11,778.5	407.4	3.6 %
Federal Receipts	13,987.9	15,932.1	0.0	16,415.0	16,415.0	16,416.4	16,428.6	235.0	0.0	16,663.6	731.5	4.6 %
Other Funds	26,038.4	25,374.5	0.0	25,276.1	25,147.8	25,150.6	25,174.4	210.7	0.0	25,385.1	10.6	





Numbers & Language

Agency: Department of Environmental Conservation

Appropriation:

Administration

Allocation:

Office of the Commissioner

•	O3Actual	O4MgtPln	04SupRPL	Gov Amd	House	<u>Senate</u>	Enacted	<u>Bills</u>	<u>OpInCap</u>	05Budget	04MgtPln to 05Budget
Total	410.7	582.6	0.0	604.5	603.3	606.4	605.1	0.0	0.0	605.1	22.5 3.9 %
Objects of Expenditure:											
Personal Services	331.3	542.4	0.0	565.9	565.9	567.8	568.3	0.0	0.0	568.3	25.9 4.8 %
Travel	39.9	25.1	0.0	23.5	22.3	23.5	21.9	0.0	0.0	21.9	-3.2 -12.7 %
Services	23.6	12.4	0.0	12.4	12.4	12.4	12.2	0.0	0.0	12.2	-0.2 -1.6 %
Commodities	12.9	2.7	0.0	2.7	2.7	2.7	2.7	0.0	0.0	2.7	0.0
Capital Outlay	3.0	0.0	0.0	0.0	0.0	0.0	0.0	0.0	0.0	0.0	0.0
Grants, Benefits	0.0	0.0	0.0	0.0	0.0	0.0	0.0	0.0	0.0	0.0	0.0
Miscellaneous	0.0	0.0	0.0	0.0	0.0	0.0	0.0	0.0	0.0	0.0	0.0
Funding Sources:											e
F 1002 Fed Rcpts	107.5	271.5	0.0	295.0	295.0	295.5	296.0	0.0	0.0	296.0	24.5 9.0 %
G 1004 Gen Fund	303.2	311.1	0.0	309.5	308.3	310.9	309.1	0.0	0.0	309.1	-2.0 -0.6 %
Positions:										•	
Perm Full Time	5	7	. 0	7	7	7	7	0	0	7	0
Perm Part Time	, 0	0	0	. 0	0	0	0	0	0	0	0
Temporary	0 , .	0 .	0	0	0	0	0	0	0	, ,0	0

Numbers & Language

Agency: Department of Environmental Conservation

Appropriation: Administration

Allocation: Office of the Commissioner

Transaction Title		Trans Type	Total Expenditure	Personal Services	Travel	Services	Commodities	Capital Outlay	Grants	Misc	PFT	PPT	Tmp
			*****F	Y04 - Confe	erence Co	mmittee *	* * * *						
FY04 Conference Committee		ConfCom	420.0	384.8	21.5	11.4	2.3	0.0	0.0	0.0	5	0	0
1002 Fed Rcpts 1004 Gen Fund	108.9 311.1					,							
		* * * * * Cha	nges from FY04 - 0	Conference	Committe	e to FY04	- Managemer	t Plan * *	***				* *
Transfer from Information & Admin Service positions with component services	es to align	Trin	162.6	157.6	3.6	1.0	0.4	0.0	0.0	0.0	2	0	0
1002 Fed Rcpts	162.6												
		* * * * * Cha	inges from FY04 -	Manageme	nt Plan to	FY05 - G	overnor's Ame	ended * *	***				
Changes to Retirement and Other Persona Rates	al Services	SalAdj	23.5	23.5	0.0	0.0	0.0	0.0	0.0	0.0	0	0	0
1002 Fed Rcpts	23.5												
Fravel Savings		Dec	-1.6	0.0	-1.6	0.0	0.0	0.0	0.0	0.0	0	0	0
1004 Gen Fund	-1.6												
		* *	* * * * Changes from	m FY05 - G	overnor's	Amended	to House * *	* * *					
Additional Travel Savings		Dec	-1.2	0.0	-1.2	0.0	0.0	0.0	0.0	0.0		0	0
1004 Gen Fund	-1.2												
		***	* Changes from F	Y05 - Gove	rnor's Am	ended to F	Y05 - Senate	****					
Additional Travel Savings	***	Dec	-1.2	0.0	-1.2	0.0	0.0	0.0	0.0	0.0	0		0
1004 Gen Fund	-1.2			• • • • • • • • • • • • • • • • • • • •									
FY05 Non-Covereds Health Insurance	· · ·	SalAdj	1.9	1.9	0.0	0.0	0.0	0.0	0.0	0.0	0	0	0
1002 Fed Rcpts 1004 Gen Fund	0.5 1.4												
Reverse Decrement for Additional Travel	Savings	Inc	1.2	0.0	1.2	0.0	0.0	0.0	0.0	0.0	. 0	0	0
1004 Gen Fund	1.2		100										
		* * * * * Chang	jes from FY05 - Go	overnor's Aı	mended to	FY05 - C	onference Co	mmittee '	****	•			
Additional Travel Savings		Dec	-1.2	0.0	-1.2	0.0	0.0	0.0	0.0	0.0	0	. 0	0
1004 Gen Fund	-1.2	•											

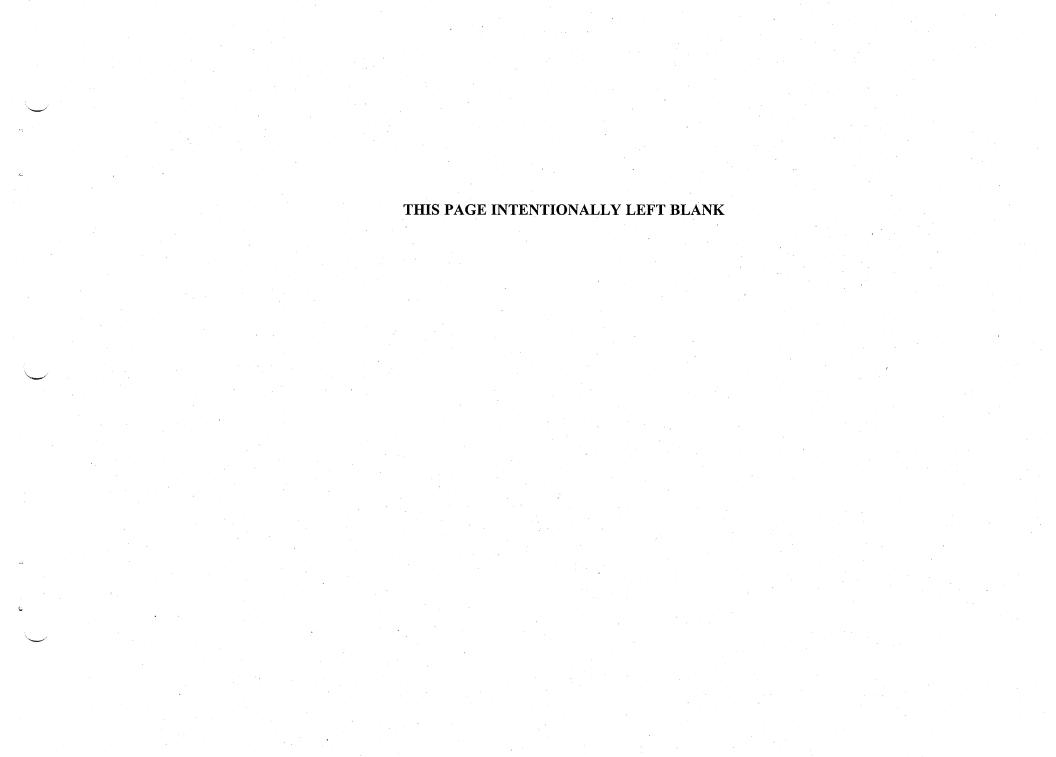
Numbers & Language

Agency: Department of Environmental Conservation

Appropriation: Administration

Allocation: Office of the Commissioner

Transaction Title	*.	Trans Type	Total Expenditure	Personal Services	Travel	Services	Commodities	Capital Outlay	Grants	Misc	PFT	PPT	Ттр
		* * * * * Chang	es from FY05 - G	overnor's A	mended t	o FY05 - C	Conference Co	mmittee	****				
FY05 Non-Covereds Health Insurance		SalAdj	1.9	1.9	0.0	0.0	0.0	0.0	0.0	0.0	0	0	0
1002 Fed Rcpts 1004 Gen Fund	0.5 1.4												•
FY 05 Bargaining Unit Contract Terms: Supervise	ory Unit	SalAdj	0.5	0.5	0.0	0.0	0.0	0.0	0.0	0.0	. 0	0	0
1002 Fed Rcpts	0.5							•					
		•	•	* * * * * 05	Vetoes *	****							
ADN 1850350 Veto reduction in travel funding.		Veto	-0.4	0.0	-0.4	0.0	0.0	0.0	0.0	0.0	0	0	0
1004 Gen Fund	-0.4												
ADN 1850351 Veto reduction in state vehicle fur	ding.	Veto	-0.2	0.0	0.0	-0.2	0.0	0.0	0.0	0.0	0	0	0
1004 Gen Fund	-0.2												



Numbers & Language

Agency: Department of Environmental Conservation

Appropriation:

Administration

Allocation:

Information and Administrative Services

Allocation.	ionnation at	ia Auminist	rative Servic	es							
	<u>O3Actual</u>	04MgtPln	O4SupRPL	Gov Amd	House	Senate	Enacted	Bills	OpInCap	O5Budget	04MgtPln to 05Budget
Total	6,051.1	4,358.4	0.0	3,482.3	3,400.7	3,483.1	3,487.7	0.0	0.0	3,487.7	-870.7 -20.0 %
Objects of Expenditure:											
Personal Services	2,454.4	3,451.9	0.0	2,587.5	2,507.0	2,588.3	2,595.0	0.0	0.0	2,595.0	-856.9 -24.8 %
Travel	120.2	86.1	0.0	81.1	80.0	81.1	79.3	0.0	0.0	79.3	-6.8 -7.9 %
Services	2,900.3	764.5	0.0	757.8	757.8	757.8	757.5	0.0	0.0	757.5	-7.0 -0.9 %
Commodities	177.7	35.0	0.0	35.0	35.0	35.0	35.0	0.0	0.0	35.0	0.0
Capital Outlay	398.5	20.9	0.0	20.9	20.9	20.9	20.9	0.0	0.0	20.9	0.0
Grants, Benefits	0.0	0.0	0.0	0.0	0.0	0.0	0.0	0.0	0.0	0.0	0.0
Miscellaneous	0.0	0.0	0.0	0.0	0.0	0.0	0.0	0.0	0.0	0.0	0.0
Funding Sources:									,		
F 1002 Fed Rcpts	1,102.3	1,046.4	0.0	984.5	984.5	984.6	986.5	0.0	0.0	986.5	-59.9 -5.7 %
G 1003 G/F Match	141.2	142.9	0.0	128.3	128.3	128.3	128.2	0.0	0.0	128.2	-14.7 -10.3 %
G 1004 Gen Fund	623.8	690.8	0.0	397.5	315.9	397.5	396.5	0.0	0.0	396.5	-294.3 -42.6 %
G 1005 GF/Prgm	0.0	27.6	0.0	0.0	0.0	0.0	0.0	0.0	0.0	0.0	-27.6 -100.0 %
O 1007 I/A Rcpts	2,949.4	415.7	0.0	74.7	74.7	74.7	74.8	0.0	0.0	74.8	-340.9 -82.0 %
O 1052 Oil/Haz Fd	968.4	1,590.0	0.0	1,461.9	1,461.9	1,462.1	1,465.6	0.0	0.0	1,465.6	-124.4 -7.8 %
O 1061 CIP Rcpts	30.0	205.0	0.0	212.6	212.6	213.1	213.1	0.0	0.0	213.1	8.1 4.0 %
O 1079 Tank RLF	137.8	140.1	0.0	130.0	130.0	130.0	130.0	0.0	0.0	130.0	-10.1 -7.2 %
O 1093 Clean Air	98.2	99.9	0.0	92.8	92.8	92.8	93.0	0.0	0.0	93.0	-6.9 -6.9 %

Numbers & Language

Appropriation:	Adr	ministration										
Allocation:	Info	ormation an	nd Administ	rative Servi	ces							
		O3Actual	04MgtPln	O4SupRPL	Gov Amd	House	<u>Senate</u>	Enacted	<u>Bills</u>	OpInCap	05Budget 04	MgtPln to O5Budget
Positions:												
Perm Full Time		44	55	0	41	40	41	41	. 0	0	41	-14 -25.5 %
Perm Part Time		0	. 1	0	. 0	0	0 ,	0	0	0	0	-1 -100.0 %
Temporary		0	. 0	0	0	0	0	0	0	0	. 0	0

		· · · · · · · · · · · · · · · · · · ·	
			•
			.
			_
			•
TOTALC IN A CUE TRADERIORI			
THIS PAGE INTENTI	ONALLY LEFT BLANK		
		$X = \{x \in X \mid x \in X\}$	
			*
			•
			•
			o o

Numbers & Language

Agency: Department of Environmental Conservation

Appropriation: Administration

Allocation:

Information and Administrative Services

Transaction Title	Trans Type	Total Expenditure	Personal Services	Travel	Services	Commodities	Capital Outlay	Grants	Misc	PFT	PPT	Tmp
		*****	Y04 - Conf	ference Co	mmittee *	* * * *						
FY04 Conference Committee	ConfCom	4,521.0	3,609.5	89.7	765.5	35.4	20.9	0.0	0.0	57	1	0
1002 Fed Rcpts 1,209.0												
1003 G/F Match 142.9												
1004 Gen Fund 690.8												
1005 GF/Prgm 27.6												
1007 I/A Rcpts 415.7 1052 Oil/Haz Fd 1,590.0											* ×	
1052 Oli/Haz Pd 1,590.0		•				100						
1079 Tank RLF 140.1												
1093 Clean Air 99.9												
	* * * * * Char	ges from FY04 - 0	Conference	Committe	e to FY04	- Managemer	nt Plan * '	***				
		-				-						
Transfer to Office of the Commissioner to align positions with component services	TrOut	-162.6	-157.6	-3.6	-1.0	-0.4	0.0	0.0	0.0	-2	0	0
1002 Fed Rcpts -162.6												
	* * * * * Cha	nges from FY04 -	Manageme	ent Plan to	FY05 - G	overnor's Ame	ended * *	***				
Changes to Retirement and Other Personal Services Rates	SalAdj	144.7	144.7	0.0	0.0	0.0	0.0	0.0	0.0	0	0	0
1002 Fed Rcpts 63.0												
1007 I/A Repts 13.7												
1052 Oil/Haz Fd 52.5 1061 CIP Repts 7.6												
1079 Tank RLF 4.6							*					
1093 Clean Air 3.3					,							
Transfer of Human Resources Positions to the Division	ATrOut	0.0	0.0	0.0	0.0	0.0	0.0	0.0	0.0	-7	. 0	0
of Personnel in the Department of Administration											• • •	
Transfer Funding for the Human Resources Integration	TrOut	-471.1	-471.1	0.0	0.0	0.0	0.0	0.0	0.0	0	0	. 0
to the State Support Services component.			,									
1002 Fed Ropts -124.9 1003 G/F Match -14.6										•		
1004 Gen Fund -35.9	•											
1007 I/A Rcpts -90.0												
1052 Oil/Haz Fd -180.6												
1079 Tank RLF -14.7 1093 Clean Air -10.4						, ,						
Transfer to Solid Waste Management to shift program	TrOut	-71.1	-71.1	0.0	0.0	0.0	0.0	0.0	0.0	-1	0	0
effort and realign resources												
the control of the co												

Numbers & Language

Agency: Department of Environmental Conservation

Appropriation: Administration

Allocation: Information and Administrative Services

Transaction Title		Trans Type	Total Expenditure	Personal Services	Travel	Services	Commodities	Capital Outlay	Grants	Misc	PFT	PPT	Tmp
		* * * * * Cha	nges from FY04 -	Manageme	nt Plan t	o FY05 - G	overnor's Ame	ended * *	***	-			
1004 Gen Fund	-71.1												
Transfer to Water Quality to shift program realign resources for Raindrops to Oceans		TrOut	-265.3	-265.3	0.0	0.0	0.0	0.0	0.0	0.0	1	, o	0
1004 Gen Fund 1005 GF/Prgm	-237.7 -27.6									•			
Transfer to Prevention & Emergency Resp program effort and realign resources	onse to shift	TrOut	0.0	0.0	0.0	0.0	0.0	0.0	0.0	0.0	-1	0	0
Joint Pipeline Office (JPO) Funding Reduct	tion	Dec	-189.2	-189.2	0.0	0.0	0.0	0.0	0.0	0.0	-2	. 0	0 .
1007 I/A Rcpts	-189.2							•					
Alaska Coastal Management Program (ACM	MP) Reduction	Dec	-75.5	-63.8	-5.0	-6.7	0.0	0.0	0.0	0.0	-1	0	0
1007 I/A Rcpts	-75.5												
Reduction in Information Coordination Activ		Dec	-29.1	-29.1	0.0	0.0	0.0	0.0	0.0	0.0	-2	-1	0 .
1004 Gen Fund	-29.1										•		
AMD: Restore Homeland Security Position		Inc	80.5	80.5	0.0	0.0	0.0	0.0	0.0	0.0	1	0	0
1004 Gen Fund	80.5												
	*	* *	* * * Changes fro	m FY05 - G	overnor's	s Amended	to House * * 1	* * *					
Reduce Travel	e e	Dec	-1.1	0.0	-1.1	0.0	0.0	0.0	0.0	0.0	· 0	0	Ó
1004 Gen Fund	-1.1					*							
AMD: Restore Homeland Security Position Considered***)	(***Net	Inc.	80.5	80.5	0.0	0.0	0.0	0.0	0.0	0.0	_1	_0	-
1004 Gen Fund	80.5												
		****	* Changes from F	Y05 - Gove	rnor's An	nended to	FY05 - Senate	*****					
Reduce Travel		Dec	-1.1	0.0	-1.1	0.0	0.0	0.0	0.0	0.0	.0	0	0
1004 Gen Fund	-1.1			•							4.00		
FY05 Non-Covereds Health Insurance		SalAdj	0.8	0.8	0.0	0.0	0.0	0.0	0.0	0.0	0	0	0
1002 Fed Ropts 1052 Oil/Haz Fd 1061 CIP Ropts	0.1 0.2 0.5												
Reverse Decrement for Travel		Inc	1.1	0.0	1.1	0.0	0.0	0.0	0.0	0.0	. 0	0	0
1004 Gen Fund	1.1												
												100	

Numbers & Language

Agency: Department of Environmental Conservation

Appropriation: Administration

Allocation: Information and Administrative Services

Transaction Title	. 4	Trans Type	Total Expenditure	Personal Services	Travel	Services	Commodities	Capital Outlay	Grants	Misc	PFT	PPT	Tmp
•		* * * * * Chan	ges from FY05 - G	overnor's Am	ended to	5 FY05 - C	onference Co	mmittee	****				
Reduce Travel		Dec	-1.1	0.0	-1.1	0.0	0.0	0.0	0.0	0.0	0	- 0	0
1004 Gen Fund	-1.1			1								•	
Y05 Non-Covereds Health Insurance		SalAdj	0.8	0.8	0.0	0.0	0.0	0.0	0.0	0.0	0	0	0
1002 Fed Rcpts 1052 Oil/Haz Fd 1061 CIP Rcpts	0.1 0.2 0.5												•
Y 05 Bargaining Unit Contract Terms: Supervisor	y Unit	SalAdj	6.7	6.7	0.0	0.0	0.0	0.0	0.0	0.0	0	0	0
1002 Fed Rcpts 1003 G/F Match 1004 Gen Fund 1007 I/A Rcpts 1052 Oil/Haz Fd 1093 Clean Air	1.9 0.2 0.8 0.1 3.5 0.2												
				* * * * * 05	Vetoes *	****	•						
ADN 1850352 Veto reduction in travel funding.		Veto	-0.7	0.0	-0.7	0.0	0.0	0.0	0.0	0.0	0	0	0
1004 Gen Fund	-0.7		•										
DN 1850353 Veto reduction in state vehicle fund	ing.	Veto	-0.3	0.0	0.0	-0.3	0.0	0.0	0.0	0.0	0	0	0
1003 G/F Match	-0.3				4								

Numbers & Language

Agency: Department of Environmental Conservation

Appropriation:

Administration

Allocation:

State Support Services

Allocation:	State Support	Services										100
	<u>O3Actual</u>	04MgtPln	04SupRPL	Gov_Amd	House	Senate	Enacted	Bills	OpInCap	O5Budget	04MgtPln to 05E	Budget
Total	0.0	0.0	0.0	397.9	397.9	397.9	397.9	0.0	0.0	397.9	397.9	100.0 %
											•	
Objects of Expendit	<u>ıre:</u>											
Personal Services	0.0	0.0	0.0	0.0	0.0	0.0	0.0	0.0	0.0	0.0	0.0	
Travel	0.0	0.0	0.0	0.0	0.0	0.0	0.0	0.0	0.0	0.0	0.0	
Services	0.0	0.0	0.0	397.9	397.9	397.9	397.9	0.0	0.0	397.9	397.9	100.0 %
Commodities	0.0	0.0	0.0	0.0	0.0	0.0	0.0	0.0	0.0	0.0	0.0	
Capital Outlay	0.0	0.0	0.0	0.0	0.0	0.0	0.0	0.0	0.0	0.0	0.0	
Grants, Benefits	0.0	0.0	0.0	0.0	0.0	0.0	0.0	0.0	0.0	0.0	0.0	
Miscellaneous	0.0	0.0	0.0	0.0	0.0	0.0	0.0	0.0	0.0	0.0	0.0	
		· · · · · · · · · · · ·						•				
Funding Sources:		•			•			•				
F 1002 Fed Rcpts	0.0	0.0	0.0	124.9	124.9	124.9	124.9	0.0	0.0	124.9	124.9	100.0 %
G 1003 G/F Match	0.0	0.0	0.0	14.6	14.6	14.6	14.6	0.0	0.0	14.6	14.6	100.0 %
G 1004 Gen Fund	0.0	0.0	0.0	35.9	35.9	35.9	35.9	0.0	0.0	35.9	35.9	100.0 %
O 1007 I/A Rcpts	0.0	0.0	0.0	16.8	16.8	16.8	16.8	0.0	0.0	16.8	16.8	100.0 %
O 1052 Oil/Haz Fd	0.0	0.0	0.0	180.6	180.6	180.6	180.6	0.0	0.0	180.6	180.6	100.0 %
O 1079 Tank RLF	0.0	0.0	0.0	14.7	14.7	14.7	14.7	0.0	0.0	14.7	14.7	100.0 %
O 1093 Clean Air	0.0	0.0	0.0	10.4	10.4	10.4	10.4	0.0	0.0	10.4	10.4	100.0 %
Positions:												
Perm Full Time	0	0	0	0	0	0	0	0	0	0	0	
Perm Part Time	0	0	· . 0	0	0 .	0	0	0	0	.0	0	
Temporary	0	0	0	. 0	0	0	0	0	0	0	0	

Numbers & Language

Agency: Department of Environmental Conservation

Appropriation: Administration

Allocation: State Support Services

Transaction Title	Trans Type	Total Expenditure	Personal Services	Travel	Services	Commodities	Capital Outlay	Grants	Misc	PFT	PPT	Tmp
	* * * * * Cha	inges from FY04	- Managemer	nt Plan to	FY05 - G	overnor's Ame	ended * *	***				
Transfer Funding for the Human Resources Integration from the Information & Administrative Services component.	Trin	471.1	0.0	0.0	471.1	0.0	0.0	0.0	0.0	. 0	0	0
1002 Fed Rcpts 124.9 1003 G/F Match 14.6 1004 Gen Fund 35.9 1007 I/A Rcpts 90.0 1052 Oil/Haz Fd 180.6 1079 Tank RLF 14.7 1093 Clean Air 10.4												
Savings Due to Human Resources Integration 1007 I/A Repts -73.2	Dec	-73.2	0.0	0.0	-73.2	0.0	0.0	0.0	0.0	0	. 0	0

Numbers & Language

Agency: Department of Environmental Conservation

Appropriation:

Environmental Health

Allocation:

Environmental Health Director

Anocation.	Environmenta	i neaith bhe	ctor								
	O3Actual	04MgtPln	04SupRPL	Gov Amd	House	Senate	Enacted	Bills	<u>OpInCap</u>	O5Budget	04MgtPln to 05Budget
Total	291.3	266.7	0.0	266.7	266.3	267.1	266.6	0.0	0.0	266.6	-0.1
Objects of Expenditu	ıre:										
Personal Services	224.6	258.3	0.0	258.3	258.3	258.7	259.1	0.0	0.0	259.1	0.8 0.3 %
Travel	17.7	4.3	0.0	4.3	3.9	4.3	3.6	0.0	0.0	3.6	-0.7 -16.3 %
Services	42.5	2.2	0.0	2.2	2.2	2.2	2.0	0.0	0.0	2.0	-0.2 -9.1 %
Commodities	6.3	1.9	0.0	1.9	1.9	1.9	1.9	0.0	0.0	1.9	0.0
Capital Outlay	0.2	0.0	0.0	0.0	0.0	0.0	0.0	0.0	0.0	0.0	0.0
Grants, Benefits	0.0	0.0	0.0	0.0	0.0	0.0	0.0	0.0	0.0	0.0	0.0
Miscellaneous	0.0	0.0	0.0	0.0	0.0	0.0	0.0	0.0	0.0	0.0	0.0
· ·											
Funding Sources:						· .					
G 1004 Gen Fund	291.3	266.7	0.0	266.7	266.3	267.1	266.6	0.0	0.0	266.6	-0.1
Positions:											
Perm Full Time	4	4	0	4	. 4	4	4	0	. 0	4	0
Perm Part Time	0	0	0	20 g t 0	0	.0	. 0	, 0	0	0	0
Temporary	0	0	0	0	0	0	0	0	0	0	0

Numbers & Language

Agency: Department of Environmental Conservation

Appropriation: Environmental Health

Allocation: Environmental Health Director

Transaction Title		Trans Type	Total Expenditure	Personal Services	Travel	Services	Commodities	Capital Outlay	Grants	Misc	PFT	PPT	Tmp	_
			*****F	Y04 - Con	ference C	ommittee *	****							
FY04 Conference Committee		ConfCom	266,7	258.3	4.3	2.2	1.9	0.0	0.0	0.0	4	0	0	
1004 Gen Fund	266.7													
		**	* * * Changes fro	m FY05 - C	Governor's	s Amende	d to House * *	***.						
Reduce Travel		Dec	-0.4	0.0	-0.4	0.0	0.0	0.0	0.0	0.0	0	. 0	0	
1004 Gen Fund	-0.4	# 1 1 1 1 1 1 1 1 1 1 1 1 1 1 1 1 1 1 1												
		***	* Changes from F	Y05 - Gove	ernor's An	nended to	FY05 - Senate	****						
Reduce Travel		Dec	-0.4	0.0	-0.4	0.0	0.0	0.0	0.0	0.0	0	0	0	
1004 Gen Fund	-0.4									•				
FY05 Non-Covereds Health Insurance		SalAdj	0.4	0.4	0.0	0.0	0.0	0.0	0.0	0.0	0	. 0	0	
1004 Gen Fund	0.4													
Reverse Decrement for Travel		inc	0.4	0.0	0.4	0.0	0.0	0.0	0.0	0.0	0	0	0	
1004 Gen Fund	0.4													
		* * * * * Chang	es from FY05 - G	overnor's A	Amended	to FY05 - 0	Conference Co	mmittee	****					
Reduce Travel		Dec	-0.4	0.0	-0.4	0.0	0.0	0.0	0.0	0.0	Q	0	0	
1004 Gen Fund	-0.4			*		1.								
FY05 Non-Covereds Health Insurance		SalAdj	0.4	0.4	0.0	0.0	0.0	0.0	0.0	0.0	0	0	0	
1004 Gen Fund	0.4							-		. •				
FY 05 Bargaining Unit Contract Terms: Superv	isory Unit	SalAdj	0.4	0.4	0.0	0.0	0.0	0.0	0.0	0.0	0	0	0	
1004 Gen Fund	0.4													
				* * * * * 0	5 Vetoes	* * * * *								
ADN 1850354 Veto reduction in travel funding.		Veto	-0.3	0.0	-0.3	0.0	0.0	0.0	0.0	0.0	0	0	0	
1004 Gen Fund	-0.3													
ADN 1850355 Veto reduction in state vehicle f	unding.	Veto 👝	-0.2	0.0	0.0	-0.2	0.0	0.0	0.0	0.0	0	0	. 0	
1004 Gen Fund	-0.2													

Numbers & Language

Agency: Department of Environmental Conservation

Appropriation:

Environmental Health

Allocation:

Food Safety & Sanitation

/ incoation.	. oou ouicly a	Our III at I on									
	<u>O3Actual</u>	O4MgtPln	04SupRPL	Gov Amd	House	<u>Senate</u>	Enacted	Bills	<u>OpInCap</u>	<u>05Budget</u>	O4MgtPln to O5Budget
Total	3,418.6	2,838.5	0.0	2,934.8	2,934.8	2,934.8	2,934.5	287.9	0.0	3,222.4	383.9 13.5 %
Objects of Expenditu	<u>re:</u>										
Personal Services	2,577.2	2,287.4	0.0	2,332.5	2,332.5	2,332.5	2,334.4	162.6	0.0	2,497.0	209.6 9.2 %
Travel	217.4	251.3	0.0	221.3	221.3	221.3	219.8	10.0	0.0	229.8	-21.5 -8.6 %
Services	495.4	226.3	0.0	307.5	307.5	307.5	306.8	21.6	0.0	328.4	102.1 45.1 %
Commodities	55.3	63.5	0.0	63.5	63.5	63.5	63.5	73.0	0.0	136.5	73.0 115.0 %
Capital Outlay	73.3	10.0	0.0	10.0	10.0	10.0	10.0	20.7	0.0	30.7	20.7 207.0 %
Grants, Benefits	0.0	0.0	0.0	0.0	0.0	0.0	0.0	0.0	0.0	0.0	0.0
Miscellaneous	0.0	0.0	0.0	0.0	0.0	0.0	0.0	0.0	0.0	0.0	0.0
Funding Sources:											
F 1002 Fed Rcpts	247.9	459.6	0.0	466.9	466.9	466.9	466.9	0.0	0.0	466.9	7.3 1.6 %
G 1004 Gen Fund	1,302.7	1,099.6	0.0	1,099.6	1,227.9	1,227.9	1,227.2	77.2	0.0	1,304.4	204.8 18.6 %
O 1007 I/A Rcpts	116.9	2.7	0.0	2.8	2.8	2.8	2.8	0.0	0.0	2.8	0.1 3.7 %
O 1036 Cm Fish Ln	175.0	177.2	0.0	184.3	0.0	0.0	0.0	0.0	0.0	0.0	-177.2 -100.0 %
O 1156 Rcpt Svcs	1,576.1	1,099.4	0.0	1,181.2	1,237.2	1,237.2	1,237.6	210.7	0.0	1,448.3	348.9 31.7 %
Positions:											
Perm Full Time	40	32	0	32	32	32	32	3	0	35	3 9.4 %
Perm Part Time	. 2 ,	2	0	0 ,	0	0	. 0	0	0	0	-2 -100.0 %
Temporary	. 0	. 0	0	0	. 0	0	0	0	0	0	0

Numbers & Language

8/20/2004 1:14:36 PM

Agency: Department of Environmental Conservation

Page 5a

Appropriation: Environmental Health

Allocation:

Food Safety & Sanitation

Transaction Title		Trans Type	Total Expenditure	Personal Services	Travel	Services	Commodities	Capital Outlay	Grants	Misc	PFT	PPT	Tmp
			* * * * * F	Y04 - Conf	erence C	ommittee *	***			*.			
FY04 Conference Committee		ConfCom	3,136.5	2,469.1	295.9	273.7	75.0	22.8	0.0	0.0	34	2	0
1007 I/A Repts 1036 Cm Fish Ln	519.6 1,337.6 2.7 177.2 1,099.4												
		* * * * * Chan	ges from FY04 -	Conference	Committ	ee to FY04	- Managemer	nt Plan * *	* * * *				
Transfer Office of the State Veterinarian to Labo Services for Program Alignment	oratory	TrOut	-298.0	-181.7	-44.6	-47.4	-11.5	-12.8	0.0	0.0	-2	0	. 0
1002 Fed Rcpts 1004 Gen Fund	-60.0 -238.0				. •								
		* * * * * Cha	nges from FY04 -	Manageme	ent Plan t	o FY05 G	Governor's Am	ended * *	***				
Realignment of Resources to address programm changes	atic	LIT	0.0	-51.2	-30.0	81.2	0.0	0.0	0.0	0.0	0	0	0
Changes to Retirement and Other Personal Serv Rates	ices	SalAdj	96.3	96.3	0.0	0.0	0.0	0.0	0.0	0.0	0	0	0
1002 Fed Rcpts 1007 I/A Rcpts 1036 Cm Fish Ln 1156 Rcpt Svcs	7.3 0.1 7.1 81.8								**************************************				
Reducing Long Term Vacant Positions		PosAdj	0.0	0.0	0.0	0.0	0.0	0.0	0.0	0.0	0	-2	0
		**	* * * Changes fro	m FY05 - G	overnor's	s Amended	d to House * *	* * *					
Switch GF to Receipt Supported Services		FndChg	0.0	0.0	0.0	0.0	0.0	0.0	0.0	0.0	0	0	0
1004 Gen Fund 1156 Rcpt Svcs	-56.0 56.0												
Switch Commercial Fisheries Loan Fund to GF		FndChg	0.0	0.0	0.0	0.0	0.0	0.0	0.0	0.0	0	0	0
1004 Gen Fund 1036 Cm Fish Ln	184.3 -184.3		* .										
		****	Changes from F	Y05 - Gove	rnor's An	nended to	FY05 - Senate	****					
Switch GF to Receipt Supported Services		FndChg	0.0	0.0	0.0	0.0	0.0	0.0	0.0	0.0	0	. 0	0
1004 Gen Fund 1156 Rcpt Svcs	-56.0 56.0			•		•							

Legislative Finance Division


Numbers & Language

Agency: Department of Environmental Conservation

Appropriation: Environmental Health

Allocation: Food Safety & Sanitation

Transaction Title	-	Trans Type	Total Expenditure	Personal Services	Travel	Services	Commodities	Capital Outlay	Grants	Misc	PFT	PPT	Tmp
		****	Changes from F	Y05 - Gove	rnor's An	nended to	FY05 - Senate	****					
Switch Commercial Fisheries Loan Fund to GF		FndChg	0.0	0.0	0.0	0.0	0.0	0.0	0.0	0.0	0	0	0
1004 Gen Fund 1036 Cm Fish Ln	184.3 -184.3												`
		* * * * * Change	es from FY05 - G	overnor's A	mended	to FY05 - (Conference Co	ommittee	****	*.			
witch GF to Receipt Supported Services		FndChg	0.0	0.0	0.0	0.0	0.0	0.0	0.0	0.0	0	0	0
1004 Gen Fund 1156 Rcpt Svcs	-56.0 56.0												
witch Commercial Fisheries Loan Fund to GF		FndChg	0.0	0.0	0.0	0.0	0.0	0.0	0.0	0.0	0	0	0
1004 Gen Fund 1036 Cm Fish Ln	184.3 -184.3				•							/ .	
Y 05 Bargaining Unit Contract Terms: Supervis	ory Unit	SalAdj	1.9	1.9	0.0	0.0	0.0	0.0	0.0	0.0	0	0	0
1004 Gen Fund 1156 Rcpt Svcs	1.5 0.4												•
				* * * * * 0	5 Vetoes	****							
DN 1850358 Veto reduction in travel funding.		Veto	-1.5	0.0	-1.5	0.0	0.0	0.0	0.0	0.0	0	0	0
1004 Gen Fund	-1.5												:
DN 1850359 Veto reduction in state vehicle fur	nding.	Veto	-0.7	0.0	0.0	-0.7	0.0	0.0	0.0	0.0	0	0	0
1004 Gen Fund	-0.7					b.							
				*****FY	′05 - Bills	****							
h. 151, SLA 2004 (HB 378) Food, Drugs, Cosr ertain Devices	metics,	FisNot	210.7	106.7	5.0	13.2	72.0	13.8	0.0	0.0	2	0	. 0
1156 Rcpt Svcs	210.7											100	
ch. 146, SLA 2004 (SB 282) Restaurants ETC D Vild/Farmed Fish	Disclose	FisNot	77.2	55.9	5.0	8.4	1.0	6.9	0.0	0.0	. 1	0	.0
1004 Gen Fund	77.2						•		٠,				



Numbers & Language

Agency: Department of Environmental Conservation

Appropriation:

Environmental Health

Allocation:

Laboratory Services

Allocation:	Laboratory Se	rvices										
	O3Actual	04MgtPln	04SupRPL	Gov Amd	<u>House</u>	<u>Senate</u>	<u>Enacted</u>	<u>Bills</u>	<u>Op InCap</u>	O5Budget	O4MgtPln to 05	<u>Budget</u>
Total	2,161.7	2,388.3	0.0	2,451.8	2,446.7	2,451.8	2,445.7	0.0	0.0	2,445.7	57.4	2.4 %
Objects of Expendit	lure:	1 .										
Personal Services	1,623.3	1,538.1	0.0	1,602.9	1,602.9	1,602.9	1,604.3	0.0	0.0	1,604.3	66.2	4.3 %
Travel	34.6	97.4	0.0	96.1	91.0	96.1	89.4	0.0	0.0	89.4	-8.0	-8.2 %
Services	312.3	553.7	0.0	553.7	553.7	553.7	552.9	0.0	0.0	552.9	-0.8	-0.1 %
Commodities	134.9	137.4	0.0	137.4	137.4	137.4	137.4	0.0	0.0	137.4	0.0	
Capital Outlay	56.6	61.7	0.0	61.7	61.7	61.7	61.7	0.0	0.0	61.7	0.0	
Grants, Benefits	0.0	0.0	0.0	0.0	0.0	. 0.0	0.0	0.0	0.0	0.0	0.0	
Miscellaneous	0.0	0.0	0.0	0.0	0.0	0.0	0.0	0.0	0.0	0.0	0.0	
,					*.							
Funding Sources:												
F 1002 Fed Rcpts	359.6	641.2	0.0	700.7	700.7	700.7	700.9	0.0	0.0	700.9	59.7	9.3 %
G 1003 G/F Match	220.7	161.3	0.0	161.3	161.3	161.3	161.0	0.0	0.0	161.0	-0.3	-0.2 %
G 1004 Gen Fund	1,022.9	1,034.0	0.0	1,033.0	1,027.9	1,033.0	1,026.9	0.0	0.0	1,026.9	-7.1	-0.7 %
G 1005 GF/Prgm	145.3	117.4	0.0	117.1	117.1	117.1	117.2	0.0	0.0	117.2	-0.2	-0.2 %
O 1007 I/A Rcpts	236.2	421.6	0.0	426.4	426.4	426.4	426.4	0.0	0.0	426.4	4.8	1.1 %
O 1052 Oil/Haz Fd	177.0	12.8	0.0	13.3	13.3	13.3	13.3	0.0	0.0	13.3	0.5	3.9 %
Positions:				-								
Perm Full Time	27	23	0	23	23	23	23	0	0	23	0	
Perm Part Time	1	. 0	0	0	0	0	0	. 0	0	. 0	0	
Temporary	0	0	0	0	0	. 0	. 0	0	0	0	. 0	

Numbers & Language

Agency: Department of Environmental Conservation

Appropriation: Environmental Health

Allocation:

Laboratory Services


Transaction Title		Trans Type	Total Expenditure	Personal Services	Travel	Services	Commodities	Capital Outlay	Grants	Misc	PFT	PPT	Tmp
	-		****	FY04 - Conf	erence C	ommittee '	****						
FY04 Conference Committee		ConfCom	2,090.3	1,356.4	52.8	506.3	125.9	48.9	0.0	0.0	19	1	0
1002 Fed Rcpts 1003 G/F Match 1004 Gen Fund 1005 GF/Pgm 1007 I/A Rcpts 1052 Oil/Haz Fd	581.2 161.3 796.0 117.4 421.6 12.8					• • • • • •							
		* * * * * Chai	nges from FY04	Conference	Committe	ee to FY04	- Managemer	nt Plan * *	***				
Additional support for increasing demands for laboratives.	ratory	PosAdj	0.0	0.0	0.0	0.0	0.0	0.0	0.0	0.0	2	-1	0.
Transfer Office of the State Veterinarian from Foo Safety & Sanitation for Program Alignment	od	Trin	298.0	181.7	44.6	47.4	11.5	12.8	0.0	0.0	2	0	0
1002 Fed Rcpts 1004 Gen Fund	60.0 238.0						· ·						
		* * * * * Cha	inges from FY04	- Manageme	ent Plan t	o FY05 - G	Sovernor's Am	ended * *	***				
Changes to Retirement and Other Personal Service Rates	es	SalAdj	64.8	64.8	0.0	0.0	0.0	0.0	0.0	0.0	0	0	0
1002 Fed Ropts 1007 I/A Ropts 1052 Oil/Haz Fd	59.5 4.8 0.5							•	•				
Travel Savings		Dec	-1.3	0.0	-1.3	0.0	0.0	0.0	0.0	0.0	0	0	0
1004 Gen Fund 1005 GF/Prgm	-1.0 -0.3												
		* *	* * * * Changes fi	om FY05 - C	overnor's	s Amende	d to House * *	* * *					
Additional Travet Savings		Dec	-5.1	0.0	-5.1	0.0	0.0	0.0	0.0	0.0	0	0	0
1004 Gen Fund	-5.1	***	* Changes from	FY05 - Gove	rnor's An	nended to	FY05 - Senate	a * * * *					1
Additional Travel Savings		Dec	-5.1	0.0					0.0	0.0	Ö		
1004 Gen Fund	-5.1	Dec	-5.1	0.0	÷5.1	0.0	0.0	0.0	0.0	0.0	O	U	0
Reverse Decrement for Additional Travel Savings	•	Inc	5.1	0.0	5.1	0.0	0.0	0.0	0.0	0.0	0	0	, .0
1004 Gen Fund	5.1		,									-	

Numbers & Language

Agency: Department of Environmental Conservation

Appropriation: Environmental Health
Allocation: Laboratory Services

Transaction Title		Tra		Total Expenditure	Personal Services	Travel	Services	Commodities	Capital Outlay	Grants	Misc	PFT	PPT	Tmp	· .
		. ****	Change	s from FY05 - G	Sovernor's A	mended	to FY05 - 0	Conference Co	ommittee	* * * * *					•
Additional Travel Savings		Dec	;	-5.1	0.0	-5.1	0.0	0.0	0.0	0.0	0.0	. 0	0	. 0	
1004 Gen Fund	-5.1														
FY 05 Bargaining Unit Contract Terms: Supervisory Unit		Sal	۸dj	1.4	1.4	0.0	0.0	0.0	0.0	0.0	0.0	0	0	0	
1002 Fed Rcpts 1004 Gen Fund 1005 GF/Prgm	0.2 0.9 . 0.3														
		.*	. ,		* * * * * 05	5 Vetoes	****								
ADN 1850360 Veto reduction in travel funding].	Vet	0	-1.6	0.0	-1.6	0.0	0.0	0.0	0.0	0.0	0	0	. 0	
1004 Gen Fund 1005 GF/Prgm	-1.4 -0.2											* .			
ADN 1850361 Veto reduction in state vehicle	funding.	Vet	0	-0.8	0.0	0.0	-0.8	0.0	0.0	0.0	0.0	. 0	. 0	0	
1003 G/F Match 1004 Gen Fund	-0.3 -0.5									* * * * * * * * * * * * * * * * * * *					



Numbers & Language

Agency: Department of Environmental Conservation

Appropriation:

Environmental Health

Allocation:

Drinking Water

Drinking wate							4			
<u>O3Actual</u>	<u>04MgtPln</u>	O4SupRPL	Gov Amd	<u>House</u>	<u>Senate</u>	Enacted	<u>Bills</u>	OpInCap	<u>O5Budget</u>	O4MgtPln to O5Budget
3,712.1	4,453.5	0.0	3,780.0	3,734.1	3,780.0	3,735.8	0.0	0.0	3,735.8	-717.7 -16.1 %
ture:										
2,724.1	3,248.0	0.0	2,753.2	2,753.2	2,753.2	2,756.4	0.0	0.0	2,756.4	-491.6 -15.1 %
77.5	178.4	0.0	127.2	127.2	127.2	126.2	0.0	0.0	126.2	-52.2 -29.3 %
810.4	895.2	0.0	781.7	735.8	781.7	735.3	0.0	0.0	735.3	-159.9 -17.9 %
51.3	62.1	0.0	53.1	53.1	53.1	53.1	0.0	0.0	53.1	-9.0 -14.5 %
48.8	69.8	0.0	64.8	64.8	64.8	64.8	0.0	0.0	64.8	-5.0 -7.2 %
0.0	0.0	0.0	0.0	0.0	0.0	0.0	0.0	0.0	0.0	0.0
0.0	0.0	0.0	0.0	0.0	0.0	0.0	0.0	0.0	0.0	0.0
			•			1.				
2,293.7	2,828.9	0.0	2,909.2	2,909.2	2,909.2	2,911.3	0.0	0.0	2,911.3	82.4 2.9 %
514.9	580.3	0.0	580.3	580.3	580.3	581.0	0.0	0.0	581.0	0.7 0.1 %
508.3	519.4	0.0	91.7	45.8	91.7	45.6	0.0	0.0	45.6	-473.8 -91.2 %
368.9	524.9	0.0	198.8	198.8	198.8	197.9	0.0	0.0	197.9	-327.0 -62.3 %
26.3	0.0	0.0	0.0	0.0	0.0	0.0	0.0	0.0	0.0	0.0
								and the second		
51	53	0	44	44	44	44	0	0	44	-9 -17.0 %
0	.0	. 0	0	0	. 0 .	0	0	0	• 0	0
. 0	0	0	0	0	0	0	. 0	0	0	0
	03Actual 3,712.1 oure: 2,724.1 77.5 810.4 51.3 48.8 0.0 0.0 2,293.7 514.9 508.3 368.9 26.3	03Actual 04MgtPln 3,712.1 4,453.5 cure: 2,724.1 3,248.0 77.5 178.4 810.4 895.2 51.3 62.1 48.8 69.8 0.0 0.0 0.0 0.0 2,293.7 2,828.9 514.9 580.3 508.3 519.4 368.9 524.9 26.3 0.0 51 53 0 0	O3Actual O4MgtPln O4SupRPL 3,712.1 4,453.5 0.0 cure: 2,724.1 3,248.0 0.0 77.5 178.4 0.0 810.4 895.2 0.0 51.3 62.1 0.0 48.8 69.8 0.0 0.0 0.0 0.0 0.0 0.0 0.0 514.9 580.3 0.0 508.3 519.4 0.0 368.9 524.9 0.0 26.3 0.0 0.0	O3Actual O4MgtPln O4SupRPL Gov Amd 3,712.1 4,453.5 0.0 3,780.0 cure: 2,724.1 3,248.0 0.0 2,753.2 77.5 178.4 0.0 127.2 810.4 895.2 0.0 781.7 51.3 62.1 0.0 53.1 48.8 69.8 0.0 64.8 0.0 0.0 0.0 0.0 0.0 0.0 0.0 0.0 514.9 580.3 0.0 580.3 508.3 519.4 0.0 91.7 368.9 524.9 0.0 198.8 26.3 0.0 0.0 0.0 51 53 0 44 0 0 0 0	O3Actual O4MgtPln O4SupRPL Gov Amd House 3,712.1 4,453.5 0.0 3,780.0 3,734.1 ure: 2,724.1 3,248.0 0.0 2,753.2 2,753.2 77.5 178.4 0.0 127.2 127.2 810.4 895.2 0.0 781.7 735.8 51.3 62.1 0.0 53.1 53.1 48.8 69.8 0.0 64.8 64.8 0.0 0.0 0.0 0.0 0.0 2,293.7 2,828.9 0.0 2,909.2 2,909.2 514.9 580.3 0.0 580.3 580.3 508.3 519.4 0.0 91.7 45.8 368.9 524.9 0.0 198.8 198.8 26.3 0.0 0.0 0.0 0.0 0.0 51 53 0 44 44 0 0 0 0 0 0	O3Actual O4MgtPln O4SupRPL Gov Amd House Senate 3,712.1 4,453.5 0.0 3,780.0 3,734.1 3,780.0 ure: 2,724.1 3,248.0 0.0 2,753.2 2,753.2 2,753.2 2,753.2 127.2	O3Actual O4MgtPln O4SupRPL Gov Amd House Senate Enacted 3,712.1 4,453.5 0.0 3,780.0 3,734.1 3,780.0 3,735.8 cure: 2,724.1 3,248.0 0.0 2,753.2 2,753.2 2,753.2 2,756.4 77.5 178.4 0.0 127.2 127.2 127.2 126.2 810.4 895.2 0.0 781.7 735.8 781.7 735.3 51.3 62.1 0.0 53.1 53.1 53.1 53.1 53.1 48.8 69.8 0.0 64.8 64.8 64.8 64.8 0.0 0.0 0.0 0.0 0.0 0.0 0.0 2,293.7 2,828.9 0.0 2,909.2 2,909.2 2,909.2 2,911.3 514.9 580.3 0.0 580.3 580.3 580.3 581.0 508.3 519.4 0.0 91.7 45.8 91.7 45.6 <td> O3Actual O4MqtPln O4SupRPL Gov Amd House Senate Enacted Bills </td> <td> O3Actual O4MgtPln O4SupRPL Gov Amd House Senate Enacted Bills OpInCap </td> <td>O3Actual O4MgtPln O4SupRPL Gov Amd House Senate Enacted Bills OpInCap O5Budget 3,712.1 4,453.5 0.0 3,780.0 3,734.1 3,780.0 3,735.8 0.0 0.0 3,735.8 UURS: 2,724.1 3,248.0 0.0 2,753.2 2,753.2 2,756.4 0.0 0.0 2,756.4 77.5 178.4 0.0 127.2 127.2 127.2 126.2 0.0 0.0 126.2 810.4 895.2 0.0 781.7 735.8 781.7 735.3 0.0 0.0 735.3 51.3 62.1 0.0 53.1 53.1 53.1 53.1 0.0 0.0 0.0 735.3 48.8 69.8 0.0 64.8 64.8 64.8 64.8 0.0 0.0 0.0 0.0 0.0 0.0 0.0 0.0 0.0 0.0 0.0 0.0 0.0 0.0 0.0</td>	O3Actual O4MqtPln O4SupRPL Gov Amd House Senate Enacted Bills	O3Actual O4MgtPln O4SupRPL Gov Amd House Senate Enacted Bills OpInCap	O3Actual O4MgtPln O4SupRPL Gov Amd House Senate Enacted Bills OpInCap O5Budget 3,712.1 4,453.5 0.0 3,780.0 3,734.1 3,780.0 3,735.8 0.0 0.0 3,735.8 UURS: 2,724.1 3,248.0 0.0 2,753.2 2,753.2 2,756.4 0.0 0.0 2,756.4 77.5 178.4 0.0 127.2 127.2 127.2 126.2 0.0 0.0 126.2 810.4 895.2 0.0 781.7 735.8 781.7 735.3 0.0 0.0 735.3 51.3 62.1 0.0 53.1 53.1 53.1 53.1 0.0 0.0 0.0 735.3 48.8 69.8 0.0 64.8 64.8 64.8 64.8 0.0 0.0 0.0 0.0 0.0 0.0 0.0 0.0 0.0 0.0 0.0 0.0 0.0 0.0 0.0

Numbers & Language

Agency: Department of Environmental Conservation

Appropriation: Environmental Health

Allocation:

Drinking Water

Transaction Title		Trans Type	Total Expenditure	Personal Services	Travel	Services	Commodities	Capital Outlay	Grants	Misc	PFT	PPT	Tmp
			****	FY04 - Cont	ference C	ommittee	* * * * *						
FY04 Conference Committee		ConfCom	4,453.5	3,248.0	178.4	895.2	62.1	69.8	0.0	0.0	53	0	0
1002 Fed Rcpts 1003 G/F Match 1004 Gen Fund 1005 GF/Prgm	2,828.9 580.3 519.4 524.9				, '								
		* * * * * Ch	anges from FY04	Manageme	ent Plan t	o FY05 - C	Governor's Ám	ended * *	***				
Changes to Retirement and Other Per Rates	sonal Services	SalAdj	80.3	80.3	0.0	0.0	0.0	0.0	0.0	0.0	0	0	0
1002 Fed Rcpts	80.3		•							•	•		
Travel Savings		Dec	-30.7	0.0	-30.7	0.0	0.0	0.0	0.0	0.0	0	0	0
1005 GF/Prgm	-30.7									i			
Transfer to Water Quality Allocation for Quality Management/Permitting Programment		TrOut	-723.1	-575.1	-20.5	-113.5	-9.0	-5.0	0.0	0.0	-9	0	0
1004 Gen Fund 1005 GF/Prgm	-427.7 -295.4	* * * * * * * * * * * * * * * * * * *											
		•	* * * * Changes from	om FY05 - C	Governor's	s Amende	d to House * *	* * *					
Begin Phase-out of Drinking Water Cla	iss C Program	Dec	-45.9	0.0	0.0	-45.9	0.0	0.0	0.0	0.0	0	0	. 0
1004 Gen Fund	-45.9												
		* * * * * Chan	ges from FY05 - G	iovernor's A	mended	to FY05 - (Conference Co	ommittee	****				
Begin Phase-out of Drinking Water Cla	ass C Program	Dec	-45.9	0.0	0.0	-45.9	0.0	0.0	0.0	0.0	0	0	0
1004 Gen Fund	-45.9										•		
FY 05 Bargaining Unit Contract Terms	: Supervisory Unit	SalAdj	3.2	3.2	0.0	0.0	0.0	0.0	0.0	0.0	0	0	0
1002 Fed Rcpts 1003 G/F Match 1004 Gen Fund 1005 GF/Prgm	2.1 0.7 0.1 0.3										,		
				* * * * * 0!	5 Vetoes	* * * * *							
ADN 1850362 Veto reduction in travel	funding.	Veto	-1.0	0.0	-1.0	0.0	0.0	0.0	0.0	0.0	. 0	0	0
1004 Gen Fund 1005 GF/Prgm	-0.2 -0.8						•			-			


Numbers & Language

Agency: Department of Environmental Conservation

Appropriation: Environmental Health

Allocation: Drinking Water

Transaction Title		Trans Type	Total Expenditure	Personal Services	Travel	Services	Commodities	Capital Outlay	Grants	Misc	PFT	PPT	Tmp	
				*****0	5 Vetoes	****								
ADN 1850363 Veto reduction in state ve	hicle funding.	Veto	-0.5	0.0	0.0	-0.5	0.0	0.0	0.0	0.0	0	0	0	
1004 Gen Fund 1005 GF/Prgm	-0.1 -0.4													



Numbers & Language

Agency: Department of Environmental Conservation

Appropriation:

Environmental Health

Allocation:

Solid Waste Management

7 thooditori.	ona waste n	anagemen	•									
	O3Actual	<u>04MgtPln</u>	04SupRPL	Gov Amd	House	Senate	Enacted	Bills	OpInCap	O5Budget	O4MgtPln to O	<u>Budget</u>
Total	1,066.7	1,164.9	0.0	1,219.4	1,144.4	1,219.4	1,143.9	0.0	0.0	1,143.9	-21.0	-1.8 %
Objects of Expenditure:												٠
Personal Services	831.0	914.3	0.0	986.0	924.5	986.0	926.0	0.0	0.0	926.0	11.7	1.3 %
Travel	62.2	64.5	0.0	47.3	42.3	47.3	40.9	0.0	0.0	40.9	-23.6	-36.6 %
Services	139.1	164.8	0.0	164.8	157.3	164.8	156.7	0.0	0.0	156.7	-8.1	-4.9 %
Commodities	14.0	21.3	0.0	21.3	20.3	21.3	20.3	0.0	0.0	20.3	-1.0	-4.7 %
Capital Outlay	20.4	0.0	0.0	0.0	0.0	0.0	0.0	0.0	0.0	0.0	0.0	
Grants, Benefits	0.0	0.0	0.0	0.0	0.0	0.0	0.0	0.0	0.0	0.0	0.0	
Miscellaneous	0.0	0.0	0.0	0.0	0.0	0.0	0.0	0.0	0.0	0.0	0.0	
Funding Sources:												
F 1002 Fed Rcpts	14.0	27.6	0.0	28.2	28.2	28.2	28.3	0.0	0.0	28.3	0.7	2.5 %
G 1004 Gen Fund	873.0	960.9	0.0	1,020.6	945.6	1,020.6	945.2	0.0	0.0	945.2	-15.7	-1.6 %
G 1005 GF/Prgm	179.5	176.4	0.0	170.6	170.6	170.6	170.4	0.0	0.0	170.4	-6.0	-3.4 %
O 1007 I/A Rcpts	0.2	0.0	0.0	0.0	0.0	0.0	0.0	0.0	0.0	0.0	0.0	
Positions:							-					
Perm Full Time	13	13	. , 0	14	13	14	13	0	0	13	0	
Perm Part Time	0	0	0	0 -	0	0	0	0	0	0	0	
Temporary	0	0	0	0	: 0	0	0	0 ,	0	0	0	

Numbers & Language

Agency: Department of Environmental Conservation

Appropriation: Environmental Health

Allocation:

Solid Waste Management

Transaction Title	Trans Type		otal penditure	Personal Services	Travel	Services	Commodities	Capital Outlay	Grants	Misc	PFT	PPT	Tmp
	-		****	FY04 - Con	ference C	Committee	****						
FY04 Conference Committee	ConfCom		1,164.9	914.3	64.5	164.8	21.3	0.0	0.0	0.0	13	0	0
1002 Fed Rcpts 27.6 1004 Gen Fund 960.9 1005 GF/Prgm 176.4													
	*****	Changes	from FY04	- Managem	ent Plan t	o FY05 - C	Governor's Am	ended *	* * * *				
Changes to Retirement and Other Personal Services Rates	SalAdj		0.6	0.6	0.0	0.0	0.0	0.0	0.0	0.0	0	, 0	0
1002 Fed Rcpts 0.6													
Transfer from Information & Administrative Services to shift program effort and realign resources	Trin		71.1	71.1	0.0	0.0	0.0	0.0	0.0	0.0	1 .	0	0
1004 Gen Fund 71.1													
Travel Savings	Dec		-17.2	0.0	-17.2	0.0	0.0	0.0	0.0	0.0	0	0	. 0
1004 Gen Fund -11.4 1005 GF/Prgm -5.8													
		****	Changes fro	om FY05 - 0	Governor'	s Amende	d to House * *	***					
Begin Phase-out of Solid Waste Class 3 Program	Dec		-75.0	-61.5	-5.0	-7.5	-1.0	0.0	0.0	0.0	-1	0	0
1004 Gen Fund -75.0		,											
	* * * * * Ch	anges fr	om FY05 - 0	Governor's A	mended	to FY05 -	Conference C	ommittee	****				
Begin Phase-out of Solid Waste Class 3 Program	Dec		-75.0	-61.5	-5.0	-7.5	-1.0	0.0	0.0	0.0	-1	0	0
1004 Gen Fund -75.0													
FY 05 Bargaining Unit Contract Terms: Supervisory Unit	SalAdj		1.5	1.5	0.0	0.0	0.0	0.0	0.0	0.0	0	0	0
1002 Fed Rcpts 0.1 1004 Gen Fund 1.3 1005 GF/Prgm 0.1											•		
				*****0	5 Vetoes	* * * * *							
ADN 1850364 Veto reduction in travel funding.	Veto		-1.4	0.0	-1.4	0.0	0.0	0.0	0.0	0.0	. 0	0	0
1004 Gen Fund -1.1 1005 GF/Prgm -0.3													
ADN 1850365 Veto reduction in state vehicle funding.	Veto		-0.6	0.0	0.0	-0.6	0.0	0.0	0.0	0.0	0 -	0	0
1004 Gen Fund -0.6													

Numbers & Language

Agency: Department of Environmental Conservation

Appropriation:

Environmental Health

Allocation:

Air Director

	O3Actual	04MgtPln	04SupRPL	Gov Amd	House	Senate	<u>Enacted</u>	Bills	OpInCap	<u>05Budget</u>	O4MgtPln to O5Budget
Total	217.9	224.6	0.0	218.2	216.5	218.7	216.6	0.0	0.0	216.6	-8.0 -3.6 %
Objects of Expenditure:											
Personal Services	160.3	150.4	0.0	150.4	150.4	150.9	150.9	0.0	0.0	150.9	0.5 0.3 %
Travel	24.8	17.3	0.0	17.3	15.6	17.3	15.3	0.0	0.0	15.3	-2.0 -11.6 %
Services	22.7	46.3	0.0	39.9	39.9	39.9	39.8	0.0	0.0	39.8	-6.5 -14.0 %
Commodities	2.7	10.6	0.0	10.6	10.6	10.6	10.6	0.0	0.0	10.6	0.0
Capital Outlay	7.4	0.0	0.0	0.0	0.0	0.0	0.0	0.0	0.0	0.0	0.0
Grants, Benefits	0.0	0.0	0.0	0.0	0.0	0.0	0.0	0.0	0.0	0.0	0.0
Miscellaneous	0.0	0.0	0.0	0.0	0.0	0.0	0.0	0.0	0.0	0.0	0.0
Funding Sources:											
G 1004 Gen Fund	215.1	218.2	0.0	218.2	216.5	218.7	216.6	0.0	0.0	216.6	-1.6 -0.7 %
O 1007 I/A Rcpts	0.0	6.4	0.0	0.0	0.0	0.0	0.0	0.0	0.0	0.0	-6.4 -100.0 %
O 1018 EVOS Trust	2.8	0.0	(0.0	0.0	0.0	0.0	0.0	0.0	0.0	0.0	0.0
Positions:											
Perm Full Time	2	2	0	2	2	2	2	0	0	2	0
Perm Part Time	0	0	0	. 0	0	0	0	0	0	0	0 ,
Temporary	0	0	0	0	0	0	0	0	0	0	0

Numbers & Language

Agency: Department of Environmental Conservation

Appropriation: Environmental Health

Allocation: Air Director

	Trans	Total	Personal				Capital					
Transaction Title	Туре	Expenditure	Services	Travel	Services	Commodities	Outlay	Grants	Misc	PFT	PPT	Tmp
		****	FY04 - Con	ference (Committee	****					-	
FY04 Conference Committee	ConfCom	224.6	150.4	17.3	46.3	10.6	0.0	0.0	0.0	2	0	0
1004 Gen Fund 218 1007 I/A Ropts 6	3.2 3.4				•	r						
	*****C	changes from FY04	- Managem	ent Plan	to FY05 - 0	Governor's Am	ended.*	* * * *				
Reduction of Uncollectible Receipt Authority	Dec	-6.4	0.0	0.0	-6.4	0.0	0.0	0.0	0.0	0	0	.0
1007 I/A Rcpts -6	. 4											
		* * * * * Changes fr	om FY05 - 0	Governor	's Amende	d to House * *	* * *	100				* .*
Reduce Travel	Dec	-1.7	0.0	-1.7	0.0	0.0	0.0	0.0	0.0	0	0	0
1004 Gen Fund -1	.7		,									
· · · · · · · · · · · · · · · · · · ·	***	* * * Changes from	FY05 - Gov	ernor's A	mended to	FY05 - Senat	e****					•
Reduce Travel	Dec	-1.7	0.0	-1.7	0.0	0.0	0.0	0.0	0.0	. 0	0	0
1004 Gen Fund -1	.7											
FY05 Non-Covereds Health Insurance	SalAdj	0.5	0.5	0.0	0.0	0.0	0.0	0.0	0.0	0	0	0
1004 Gen Fund 0	0.5									*		
Reverse Decrement for Travel	1nc	1.7	0.0	1.7	0.0	0.0	0.0	0.0	0.0	. 0	0	0
1004 Gen Fund 1	.7			,								
	* * * * * Cha	inges from FY05 - 0	Governor's A	Amended	to FY05 -	Conference Co	ommittee	****				
Reduce Travel	Dec	-1.7	0.0	-1.7	0.0	0.0	0.0	0.0	0.0	0	. 0	0
1004 Gen Fund -1	.7									.*		
FY05 Non-Covereds Health Insurance	SalAdj	0.5	0.5	. 0.0	0.0	0.0	0.0	0.0	0.0	0 .	0	0 -
1004 Gen Fund 0	0.5											
		•	*****0	5 Vetoes	****							
ADN 1850366 Veto reduction in travel funding.	Veto	-0.3	0.0	-0.3	0.0	0.0	0.0	0.0	0.0	0	0	0
•	0.3									•		=
ADN 1850367 Veto reduction in state vehicle funding.	Veto	-0.1	0.0	0.0	-0.1	0.0	0.0	0.0	0.0	0	0	0
1004 Gen Fund -0	0.1	•										

Numbers & Language

Agency: Department of Environmental Conservation

Appropriation:

Environmental Health

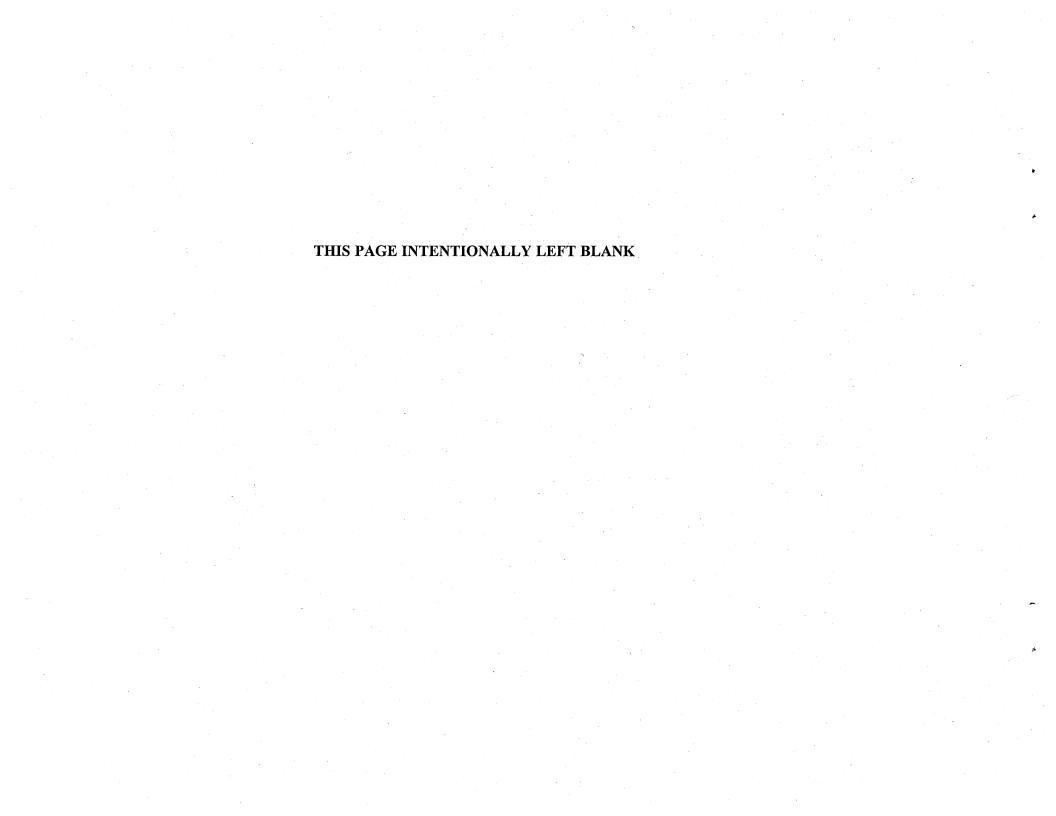
Allocation:

Air Quality

	O3Actual	04MgtPln	04SupRPL	Gov Amd	House	<u>Senate</u>	Enacted	Bills	OpInCap	05Budget	04MgtPln to 05	<u>Budget</u>
Total	5,832.1	6,533.0	0.0	6,704.3	6,700.0	6,704.8	6,703.6	0.0	0.0	6,703.6	170.6	2.6 %
Objects of Expenditure:	÷								*		•	
Personal Services	4,028.0	4,293.8	0.0	4,477.2	4,477.2	4,477.7	4,483.0	0.0	0.0	4,483.0	189.2	4.4 %
Travel	165.4	251.0	0.0	238.9	234.6	238.9	233.1	0.0	0.0	233.1	-17.9	-7.1 %
Services	1,493.4	1,658.3	0.0	1,658.3	1,658.3	1,658.3	1,657.6	0.0	0.0	1,657.6	-0.7	
Commodities	62.3	126.8	0.0	126.8	126.8	126.8	126.8	0.0	0.0	126.8	0.0	
Capital Outlay	83.0	203.1	0.0	203.1	203.1	203.1	203.1	0.0	0.0	203.1	0.0	
Grants, Benefits	0.0	0.0	0.0	0.0	0.0	0.0	0.0	0.0	0.0	0.0	0.0	
Miscellaneous	0.0	0.0	0.0	0.0	0.0	0.0	0.0	0.0	0.0	0.0	0.0	
							• •					
Funding Sources:												
F 1002 Fed Ropts	1,494.2	1,501.4	0.0	1,565.8	1,565.8	1,566.2	1,567.6	0.0	0.0	1,567.6	66.2	4.4 %
G 1003 G/F Match	904.4	810.3	0.0	810.3	810.3	810.3	809.6	0.0	0.0	809.6	-0.7	-0.1 %
G 1004 Gen Fund	345.5	303.3	0.0	292.3	288.0	292.3	287.5	0.0	0.0	287.5	-15.8	-5.2 %
G 1005 GF/Prgm	191.6	126.1	0.0	125.0	125.0	125.0	124.8	0.0	0.0	124.8	-1.3	-1.0 %
O 1007 I/A Rcpts	491.7	0.0	0.0	0.0	0.0	0.0	0.0	0.0	0.0	0.0	0.0	
O 1061 CIP Rcpts	116.3	118.9	0.0	123.9	123.9	124.0	124.0	0.0	0.0	124.0	5.1	4.3 %
O 1093 Clean Air	2,288.4	3,673.0	0.0	3,787.0	3,787.0	3,787.0	3,790.1	0.0	0.0	3,790.1	117.1	3.2 %
O 1108 Stat Desig	0.0	0.0	0.0	0.0	0.0	0.0	0.0	0.0	0.0	0.0	0.0	

Numbers & Language

Appropriation:	Environmental	Health.										
Allocation:	Air Quality											
	<u>O3Actual</u>	04MgtPln	04SupRPL	Gov Amd	House	Senate	<u>Enacted</u>	Bills	OpInCap	05Budget 04	MgtPln to 05Bu	<u>lget</u>
Positions:			· .		I							
Perm Full Time	56	63	0	60	60	60	60	0	0	60	-3 -	4.8 %
Perm Part Time	0	0	. 0	0	0	0	0	0	0	0	0	
Temporary	0	0	0	0	0	. 0	0	0	0	0	0	



Numbers & Language

Agency: Department of Environmental Conservation

Appropriation: Environmental Health

Allocation: Air Quality

nnsaction Title	Trans Type	Total Expenditure	Personal Services	Travel	Services	Çommodities	Capital Outlay	Grants	Misc	PFT	PPT	Tmp
		****	FY04 - Con	ference C	Committee	****						
04 Conference Committee	ConfCom	6,533.0	4,293.8	251.0	1,658.3	126.8	203.1	0.0	0.0	63	0	0
1002 Fed Rcpts 1,501.4 1003 G/F Match 810.3 1004 Gen Fund 303.3												
1005 GF/Prgm 126.1 1061 CIP Rcpts 118.9 1093 Clean Air 3,673.0												
	* * * * * Cha	anges from FY04	- Managem	ent Plan	to FY05 - (Governor's An	nended * *	***	. •			
anges to Retirement and Other Personal Services tes	SalAdj	183.4	183.4	0.0	0.0	0.0	0.0	0.0	0.0	0	0	0
1002 Fed Rcpts 64.4 1061 CIP Rcpts 5.0 1093 Clean Air 114.0												
e Receipt Increase to Operate Core State Functions the Vehicle Inspection & Maintenance Program	Inc	300.0	145.9	6.0	99.2	28.9	20.0	0.0	0.0	0	0	0
1108 Stat Desig 300.0	*											
ducing Long Term Vacant Positions	PosAdj	0.0	0.0	0.0	0.0	0.0	0.0	0.0	0.0	-2	0	0
avel Savings	Dec	-12.1	0.0	-12.1	0.0	0.0	0.0	0.0	0.0	0	0	0
1004 Gen Fund -11.0 1005 GF/Prgm -1.1												
ansfer 1 PFT to the Water Quality Allocation for ditional Scientific Knowledge and Assistance in dating Standards	TrOut	0.0	0.0	0.0	0.0	0.0	0.0	0.0	0.0	-1	· · 0	0
fer Fee Receipt Increase to Operate the Vehicle pection & Maintenance Program Until Further Study	Dec	-300.0	-145.9	-6.0	-99.2	-28.9	-20.0	0.0	0.0	0	0	0
1108 Stat Desig -300.0		* * * * * * * *	5.05									
		* * * * Changes fr										
ditional Travel Savings	Dec	-4.3	0.0	-4.3	0.0	0.0	0.0	0.0	0.0	0	0	0
1004 Gen Fund -4.3						EV05 - Sens						

Changes from FY05 - Governor's Amended to FY05 - Senate


Numbers & Language

Agency: Department of Environmental Conservation

Appropriation: Environmental Health

Allocation: Air Quality

Transaction Title	Trans Type	Total Expenditure	Personal Services	Travel	Services	Commodities	Capital Outlay	Grants	Misc	PFT	PPT	Tmp
Additional Travel Savings	Dec	-4.3	0.0	-4.3	0.0	0.0	0.0	0.0	0.0	0	0	0
1004 Gen Fund -4.3	3											
FY 05 Bargaining Unit Contract Terms: LTC and all PSEA Units	SalAdj	0.5	0.5	0.0	0.0	0.0	0.0	0.0	0.0	0	. 0	0
1002 Fed Rcpts 0.4 1061 CIP Rcpts 0.1												
Reverse Decrement for Additional Travel Savings	Inc	4.3	0.0	4.3	0.0	0.0	0.0	0.0	0.0	. 0	0	0
1004 Gen Fund 4.3	}											
	* * * * * Cha	inges from FY05 - 0	Governor's A	Amended	to FY05 -	Conference C	ommittee	****				
Additional Travel Savings	Dec	-4.3	0.0	-4.3	0.0	0.0	0.0	0.0	0.0	0	0	0
1004 Gen Fund -4.3	3 [.]											
FY 05 Bargaining Unit Contract Terms: LTC and all PSEA Units	SalAdj	0.5	0.5	0.0	0.0	0.0	0.0	0.0	0.0	0	0	0
1002 Fed Rcpts 0.4 1061 CIP Rcpts 0.1			*									
FY 05 Bargaining Unit Contract Terms: Supervisory Unit	SalAdj	5.3	5.3	0.0	0.0	0.0	0.0	0.0	0.0	0	0	0
1002 Fed Rcpts 1.4 1003 G/F Match 0.8 1093 Clean Air 3.1	3				1							
			* * * * * 0	5 Vetoes	****							
ADN 1850368 Veto reduction in travel funding.	Veto	-1.5	0.0	-1.5	0.0	0.0	0.0	0.0	0.0	0	0	0
1003 G/F Match -1.5	5											
ADN 1850369 Veto reduction in state vehicle funding.	Veto	-0.7	0.0	0.0	-0.7	0.0	0.0	0.0	0.0	0	. 0	0
1004 Gen Fund -0.5 1005 GF/Prgm -0.2			÷		•							



Numbers & Language

Agency: Department of Environmental Conservation

Appropriation:

Spill Prevention and Response

Allocation:

Spill Prevention and Response Director

·	O3Actual	04MgtPln	O4SupRPL	Gov_Amd	House	Senate	Enacted	Bills	OpInCap	O5Budget	04MgtPln to 05	<u> Budget</u>
Total	201.2	204.7	0.0	215.8	215.8	216.3	216.3	0.0	0.0	216.3	11.6	5.7 %
Objects of Expenditure:											• .	
Personal Services	152.6	155.7	0.0	166.8	166.8	167.3	167.3	0.0	0.0	167.3	11.6	7.5 %
Travel	13.7	18.8	0.0	18.8	18.8	18.8	18.8	0.0	0.0	18.8	0.0	
Services	25.0	28.7	0.0	28.7	28.7	28.7	28.7	0.0	0.0	28.7	0.0	
Commodities	8.9	1.5	0.0	1.5	1.5	1.5	1.5	0.0	0.0	1.5	0.0	
Capital Outlay	1.0	0.0	0.0	0.0	0.0	0.0	0.0	0.0	0.0	0.0	0.0	
Grants, Benefits	0.0	0.0	0.0	0.0	0.0	0.0	0.0	0.0	0.0	0.0	0.0	
Miscellaneous	0.0	0.0	0.0	0.0	0.0	0.0	0.0	0.0	0.0	0.0	0.0	
	•											
Funding Sources:							•					
O 1052 Oil/Haz Fd	201.2	204.7	0.0	215.8	215.8	216.3	216.3	0.0	0.0	216.3	11.6	5.7 %
Positions:									*			
Perm Full Time	2	2	0	2	2	. 2	2	0	0	2	0	
Perm Part Time	0	-0	0	0	. 0	0	0	· 0	0	0	0	
Temporary	0	0	0	0	0	0	0	0	0	0	0	

Numbers & Language

Agency: Department of Environmental Conservation

Appropriation: Spill Prevention and Response

Allocation: Spill Prevention and Response Director

Transaction Title		Trans Type	Total Expenditure	Personal Services	Travel	Services	Commodities	Capital Outlay	Grants	Misc	PFT	PPT	Tmp
			****	FY04 - Con	ference (Committee	****				-		
FY04 Conference Committee		ConfCom	204.7	155.7	18.8	28.7	1.5	0.0	0.0	0.0	. 2	0	0
1052 Oil/Haz Fd 204	1.7												
		* * * * * Ch	anges from FY04	- Managem	ent Plan	to FY05 -	Governor's Am	ended *	* * * *				
Changes to Retirement and Other Personal Services Rates		SalAdj	6.7	6.7	0.0	0.0	0.0	0.0	0.0	0.0	0	0	0 .
1052 Oil/Haz Fd 6	5.7										•		
Transfer from Industry Preparedness & Pipeline Operations for Realignment of Resources within the Department		Trin	4.4	4.4	0.0	0.0	0.0	0.0	0.0	0.0	0	. 0	0
1052 Oil/Haz Fd 4	1.4												
		****	* Changes from	FY05 - Gov	ernor's A	mended to	FY05 - Senat	e****	•				
FY05 Non-Covereds Health Insurance		SalAdj	0.5	0.5	0.0	0.0	0.0	0.0	0.0	0.0	0	0	0
1052 Oil/Haz Fd 0).5	•											
		* * * * * Chan	ges from FY05 - 0	Governor's A	Amended	to FY05 -	Conference C	ommittee	****				
FY05 Non-Covereds Health Insurance		SalAdj	0.5	0.5	0.0	0.0	0.0	0.0	0.0	0.0	0	0	0
1052 Oil/Haz Fd 0).5												

Numbers & Language

Agency: Department of Environmental Conservation

Appropriation:

Spill Prevention and Response

Allocation:	Contaminated	Sites Prog	ram								÷ .		
	O3Actual	<u>O4MgtPln</u>	O4SupRPL	Gov Amd	<u>House</u>	Senate	<u>Enacted</u>	<u>Bills</u>	OpInCap	O5Budget	O4MgtPln to 05	Budget	
Total	5,948.3	7,398.1	0.0	7,573.1	7,573.1	7,573.1	7,580.2	0.0	0.0	7,580.2	182.1	2.5 %	
Objects of Expenditu	re:							* * * * * * * * * * * * * * * * * * *		¥			
Personal Services	4,211.6	4,397.2	0.0	4,623.6	4,623.6	4,623.6	4,630.7	0.0	0.0	4,630.7	233.5	5.3 %	
Travel	282.5	524.1	0.0	524.1	524.1	524.1	524.1	, 0.0	0.0	524.1	0.0		
Services	1,323.3	2,255.2	0.0	2,203.8	2,203.8	2,203.8	2,203.8	0.0	0.0	2,203.8	-51.4	-2.3 %	
Commodities	71.0	111.6	0.0	111.6	111.6	111.6	111.6	0.0	0.0	111.6	0.0		
Capital Outlay	59.9	110.0	0.0	110.0	110.0	110.0	110.0	0.0	0.0	110.0	0.0		
Grants, Benefits	0.0	0.0	0.0	0.0	0.0	0.0	0.0	0.0	0.0	0.0	0.0		
Miscellaneous	0.0	0.0	0.0	0.0	0.0	0.0	0.0	0.0	0.0	0.0	0.0		
-													
Funding Sources:													
F 1002 Fed Rcpts	2,549.1	3,216.6	0.0	3,301.1	3,301.1	3,301.1	3,304.1	0.0	0.0	3,304.1	87.5	2.7 %	
O 1007 I/A Rcpts	373.1	197.6	0.0	205.9	205.9	205.9	205.9	0.0	0.0	205.9	8.3	4.2 %	
O 1052 Oil/Haz Fd	2,396.8	3,134.4	0.0	3,246.3	3,246.3	3,246.3	3,250.4	0.0	0.0	3,250.4	116.0	3.7 %	
O 1079 Tank RLF	629.3	849.5	0.0	819.8	819.8	819.8	819.8	0.0	.0.0	819.8	-29.7	-3.5 %	
Positions:													
Perm Full Time	67	67	0	66	66	66	66	0	0	66	-1	-1.5 %	
Perm Part Time	1	. 1	. 0	1	1	1	1	0	0	1	0		
Temporary	. 0	0	. 0	0	0	0	0	0	0	0	0		

Numbers & Language

Agency: Department of Environmental Conservation

Appropriation: Spill Prevention and Response
Allocation: Contaminated Sites Program

Transaction Title		Trans Type	Total Expenditure	Personal Services	Travel	Services	Commodities	Capital Outlay	Grants	Misc	PFT	PPT	Tmp	
			****	* FY04 - Cor	nference (Committee	****							
FY04 Conference Committee		ConfCom	7,398.1	4,397.2	524.1	2,255.2	111.6	110.0	0.0	0.0	67	1	0	
1002 Fed Rcpts 1007 I/A Rcpts 1052 Oil/Haz Fd 1079 Tank RLF	3,216.6 197.6 3,134.4 849.5								•.					
		* * * * * Cl	nanges from FY04	1 - Managem	nent Plan	to FY05 - 0	Governor's Am	ended *	* * * *					
Changes to Retirement and Other Pers	sonal Services	SalAdj	185.3	185.3	0.0	0.0	0.0	0.0	0.0	0.0	0	0	0	
1002 Fed Rcpts 1007 I/A Rcpts 1052 Oil/Haz Fd 1079 Tank RLF	84.5 8.3 70.8 21.7													
Transfer from Industry Preparedness 8 Operations for Realignment of Resource Department		Trln	41.1	41.1	0.0	0.0	0.0	0.0	0.0	0.0	0	0	0	
1052 Oil/Haz Fd Reducing Long Term Vacant Positions	41.1	PosAdj	0.0	0.0	0.0	0.0	0.0	0.0	0.0	0.0	-1	0	0	
Board of Storage Tank Assistance (BO	STA) Reduction	Dec	-51.4	0.0	0.0	-51.4	0.0	0.0	0.0	0.0	0	0	0	
1079 Tank RLF	-51.4					•								-
		* * * * * Char	nges from FY05 -	Governor's	Amended	to FY05 -	Conference C	ommittee	*****					
FY 05 Bargaining Unit Contract Terms	: Supervisory Unit	SalAdj	7.1	7.1	0.0	0.0	0.0	0.0	0.0	0.0	0	0	0	
1002 Fed Rcpts 1052 Oil/Haz Fd	3.0 4.1													

Numbers & Language

Agency: Department of Environmental Conservation

Appropriation:

Spill Prevention and Response

Allocation:

Industry Preparedness and Pipeline Operations

Allocation.	idustry Prep	areuness ar	ia ripeille C	perations			•					
	<u>O3Actual</u>	O4MgtPln	O4SupRPL	Gov Amd	House	<u>Senate</u>	Enacted	Bills	OpInCap	O5Budget	04MgtPln to 05	Budget
Total	2,844.7	3,510.6	0.0	3,375.7	3,375.7	3,375.7	3,379.0	0.0	0.0	3,379.0	-131.6	-3.7 %
Objects of Expenditure	<u>:</u>		**						,			
Personal Services	2,112.7	2,497.3	0.0	2,362.4	2,362.4	2,362.4	2,365.7	0.0	0.0	2,365.7	-131.6	-5.3 %
Travel	155.9	221.4	0.0	221.4	221.4	221.4	221.4	0.0	0.0	221.4	0.0	
Services	458.0	740.2	0.0	740.2	740.2	740.2	740.2	0.0	0.0	740.2	0.0	
Commodities	53.0	35.7	0.0	35.7	35.7	35.7	35.7	0.0	0.0	35.7	0.0	
Capital Outlay	65.1	16.0	0.0	16.0	16.0	16.0	16.0	0.0	0.0	16.0	0.0	
Grants, Benefits	0.0	0.0	0.0	0.0	0.0	0.0	0.0	0.0	0.0	0.0	0.0	
Miscellaneous	0.0	0.0	0.0	0.0	0.0	0.0	0.0	0.0	0.0	0.0	0.0	
			en e									
Funding Sources:												
F 1002 Fed Rcpts	0.0	8.5	0.0	8.5	8.5	8.5	8.5	0.0	0.0	8.5	0.0	
O 1007 I/A Rcpts	140.6	243.2	0.0	252.8	252.8	252.8	252.8	0.0	0.0	252.8	9.6	3.9 %
O 1052 Oil/Haz Fd	2,704.1	3,258.9	0.0	3,114.4	3,114.4	3,114.4	3,117.7	0.0	0.0	3,117.7	-141.2	-4.3 %
Positions:										· · · · · · · · · · · · · · · · · · ·		
Perm Full Time	33	33	0	32	32	32	32	0	0	32	-1	-3.0 %
Perm Part Time	2	2	. 0	· . 1	1	1	1	0	0 .	1		-50.0 %
Temporary	0	0	0	0	0	. 0	0	.0	0	• 0	0	

Numbers & Language

Agency: Department of Environmental Conservation

Appropriation: Spill Prevention and Response

Allocation: Industry Preparedness and Pipeline Operations

Transaction Title	Trans Type	Total Expenditure	Personal Services	Travel	Services	Commodities	Capital Outlay	Grants	Misc	PFT	PPT	Tmp
		****	* FY04 - Cor	ference (Committee	****					Ç .	
FY04 Conference Committee	ConfCom	3,510.6	2,497.3	221.4	740.2	35.7	16.0	0.0	0,0	33	2	0
1002 Fed Ropts 8 1007 I/A Ropts 24 1052 Oil/Haz Fd 3,258												
	****	Changes from FY04	1 - Managem	ent Plan	to FY05 -	Governor's Am	ended *	* * * *				
Changes to Retirement and Other Personal Services Rates	SalAdj	106.4	106.4	0.0	0.0	0.0	0.0	0.0	0.0	0	0	. 0
	9.6 6.8											·
Transfer to Response Fund Administration for Realignment of Resources within the Department	TrOut	-22.6	-22.6	0.0	0.0	0.0	0.0	0.0	0.0	0	0	0
1052 Oil/Haz Fd -2:	2.6											
Transfer to Prevention & Emergency Response for Realignment of Resources within the Department	TrOut	-124.4	-124.4	0.0	0.0	0.0	0.0	0.0	0.0	0	0	0
1052 Oil/Haz Fd -124	1.4				,							
Transfer to Contaminated Sites Program for Realignment of Resources within the Department	TrOut	-41.1	-41.1	0.0	0.0	. 0.0	0.0	0.0	0.0	0	0	0 .
1052 Oil/Haz Fd -4	1.1							100				
Transfer to Spill Prevention & Response Director for Realignment of Resources within the Department	TrOut	-4.4	-4.4	0.0	0.0	0.0	0.0	0.0	0.0	0	0	0
1052 Oil/Haz Fd	4.4								•			
Reducing Long Term Vacant Positions	PosAdj	0.0	0.0	0.0	0.0	0.0	0.0	0.0	0.0	-1	0	0
Fiscal Note Reduction SB16 - Contingency Plans for Nontank Vessels	Dec	-48.8	-48.8	0.0	0.0	0.0	0.0	0.0	0.0	0	-1	0
1052 Oil/Haz Fd -4	B.8											
	* * * * * CI	hanges from FY05 -	Governor's	Amended	to FY05 -	Conference C	ommittee	****				
FY 05 Bargaining Unit Contract Terms: Supervisory U	nit SalAdj	3.3	3.3	0.0	0.0	0.0	0.0	0.0	0.0	0	0	0
1052 Oil/Haz Fd	3.3											

Numbers & Language

Agency: Department of Environmental Conservation

Appropriation:

Spill Prevention and Response

Allocation:

Prevention and Emergency Response

	O3Actual	O4MgtPln	O4SupRPL	Gov Amd	House	<u>Senate</u>	Enacted	Bills	OpInCap	05Budget	O4MgtPln to O5Bu	<u>idget</u>
Total	3,598.3	3,237.6	0.0	3,444.8	3,444.8	3,445.3	3,448.9	0.0	0.0	3,448.9	211.3	6.5 %
Objects of Expenditure:												
Personal Services	2,379.2	2,383.1	0.0	2,608.3	2,608.3	2,608.8	2,612.4	0.0	0.0	2,612.4	229.3	9.6 %
Travel	233.8	220.0	0.0	220.0	220.0	220.0	220.0	0.0	0.0	220.0	0.0	
Services	862.3	443.7	0.0	425.7	425.7	425.7	425.7	0.0	0.0	425.7	-18.0	-4.1 %
Commodities	93.0	86.4	0.0	86.4	86.4	86.4	86.4	0.0	0.0	86.4	0.0	
Capital Outlay	30.0	104.4	0.0	104.4	104.4	104.4	104.4	0.0	0.0	104.4	0.0	
Grants, Benefits	0.0	0.0	0.0	0.0	0.0	0.0	0.0	0.0	0.0	0.0	0.0	
Miscellaneous	0.0	0.0	0.0	0.0	0.0	0.0	0.0	0.0	0.0	0.0	0.0	
Funding Sources:							•		i .			· .
G 1004 Gen Fund	0.0	30.0	0.0	12.0	12.0	12.0	12.0	0.0	0.0	12.0	-18.0 -6	60.0 %
O 1007 I/A Rcpts	426.4	0.0	0.0	0.0	0.0	0.0	0.0	0.0	0.0	0.0	0.0	
O 1052 Oil/Haz Fd	3,171.9	3,207.6	0.0	3,432.8	3,432.8	3,433.3	3,436.9	0.0	0.0	3,436.9	229.3	7.1 %
Positions:							•				•	
Perm Full Time	35	35	0	36	36	36	36	0	0	36	1	2.9 %
Perm Part Time	0	0	0	0	0	0	0	0	0	0	0	
Temporary	0	0	. 0	0	0	. 0	0,	0	0	0	0	

Numbers & Language

Agency: Department of Environmental Conservation

Appropriation: Spill Prevention and Response

Allocation: Prevention and Emergency Response

ransaction Title		Trans Type	Total Expenditure	Personal Services	Travel	Services	Commodities	Capital Outlay	Grants	Misc	PFT	PPT	Tmp
Tansacuon Tiue			•										
5			****	FY04 - Con	ference C	Committee	* * * * *						•
Y04 Conference Committee		ConfCom	3,207.6	2,383.1	220.0	418.7	81.4	104.4	0.0	0.0	35	0	0
1052 Oil/Haz Fd	3,207.6												,
		* * * * * Cha	inges from FY04	Conference	e Commit	tee to FY0	4 - Manageme	ent Plan *	* * * *				
DN# 1840358 HB75 (Ch. 142) Cleanup o ites, Sec 2, Ch 83, SLA 2003, P39, L21	f Illegal Drug	FisNot04	30.0	0.0	0.0	25.0	5.0	0.0	0.0	0.0	0	. 0	0
1004 Gen Fund	30.0												
		* * * * * Ch	anges from FY04	- Managem	ent Plan	to FY05 - (Governor's An	nended * 1	***				
Changes to Retirement and Other Personal Rates	Services	SalAdj	100.8	100.8	0.0	0.0	0.0	0.0	0.0	0.0	0	0	0
1052 Oil/Haz Fd	100.8						•						
ransfer from Industry Preparedness & Pip perations for Realignment of Resources w epartment		Trin	124.4	124.4	0.0	0.0	0.0	0.0	0.0	0.0	0	0	0
1052 Oil/Haz Fd	124.4				1								
ransfer from Information & Admin Service rogram effort and realign resources.	es to Shift	Trin	0.0	0.0	0.0	0.0	0.0	0.0	0.0	0.0	. 1	. 0	0
iscal Note Reduction HB59 - Cleanup of Il lites	legal Drug	ОТІ	-18.0	0.0	0.0	-18.0	0.0	0.0	0.0	0.0	0	0	0
1004 Gen Fund	-18.0		•							* *			
		***	* Changes from	FY05 - Gove	ernor's Aı	mended to	FY05 - Sena	te * * * * *					
Y 05 Bargaining Unit Contract Terms: LTC SEA Units	and all	SalAdj	0.5	0.5	0.0	0.0	0,0	0.0	0.0	0.0	0	0	0
1052 Oil/Haz Fd	0.5												
	1	* * * * * Chan	ges from FY05 - 0	Governor's A	Amended	to FY05 -	Conference C	ommittee	****				
Y 05 Bargaining Unit Contract Terms: LTC SEA Units	and all	SalAdj	0.5	0.5	0.0	0.0	0.0	0.0	0.0	0.0	0	0	0
1052 Oil/Haz Fd	0.5												
Y 05 Bargaining Unit Contract Terms: Sup	ervisory Unit	SalAdj	3.6	3.6	0.0	0.0	0.0	0.0	0.0	0.0	0	. 0	0
1052 Oil/Haz Fd	3.6												

Numbers & Language

Agency: Department of Environmental Conservation

Appropriation:

Spill Prevention and Response

Allocation:

Response Fund Administration

Allocation: Re	sponse Fun	d Administi	ration									
	O3Actual	_04MgtPln	04SupRPL	Gov Amd	<u>House</u>	<u>Senate</u>	Enacted	<u>Bills</u>	OpInCap	<u>05Budget</u>	O4MgtPln to O5	Budget
Total	1,754.6	1,799.0	0.0	1,834.4	1,834.4	1,834.4	1,835.3	0.0	0.0	1,835.3	36.3	2.0 %
Objects of Expenditure:							2000		•			
Personal Services	308.6	307.5	0.0	342.9	342.9	342.9	343.8	0.0	0.0	343.8	36.3	11.8 %
Travel	11.9	7.5	0.0	7.5	7.5	7.5	7.5	0.0	0.0	7.5	0.0	
Services	1,424.2	1,480.0	0.0	1,480.0	1,480.0	1,480.0	1,480.0	0.0	0.0	1,480.0	0.0	
Commodities	1.8	2.0	0.0	2.0	2.0	2.0	2.0	0.0	0.0	2.0	0.0	
Capital Outlay	8.1	2.0	0.0	2.0	2.0	2.0	2.0	0.0	0.0	2.0	0.0	
Grants, Benefits	0.0	0.0	0.0	0.0	0.0	0.0	0.0	0.0	0.0	0.0	0.0	
Miscellaneous	0.0	0.0	0.0	0.0	0.0	0.0	0.0	0.0	0.0	0.0	0.0	
Funding Sources:												
F 1002 Fed Rcpts	32.7	33.4	0.0	34.8	34.8	34.8	34.8	0.0	0.0	34.8	1.4	4.2 %
O 1052 Oil/Haz Fd	1,721.9	1,765.6	0.0	1,799.6	1,799.6	1,799.6	1,800.5	. 0.0	0.0	1,800.5	34.9	2.0 %
Positions:									* 4			
Perm Full Time	- 5	5	0	5	5	. 5	5	0	0	5	. 0	
Perm Part Time	· 0	0	0	. 0	0	0	0	. 0	0	. 0	0	
Temporary	0	0	0	0	. 0	0.	0	0	0	. 0	0	

Numbers & Language

Agency: Department of Environmental Conservation

Appropriation: Spill Prevention and Response
Allocation: Response Fund Administration

Transaction Title		Trans Type	Total Expenditure	Personal Services	Travel	Services	Commodities	Capital Outlay	Grants	Misc	PFT	PPT	Tmp
			****	FY04 - Cor	nference (Committee	****						
FY04 Conference Committee		ConfCom	1,799.0	307.5	7.5	1,480.0	2.0	2.0	0.0	0.0	5	0	0
1002 Fed Rcpts 1052 Oil/Haz Fd	33.4 1,765.6		•								6		
		* * * * * Ch	nanges from FY04	- Managen	nent Plan	to FY05 -	Governor's Am	ended *	* * * *				
Changes to Retirement and Other Personates	onal Services	SalAdj	12.8	12.8	0.0	0.0	0.0	0.0	0.0	0.0	. 0	0	0
1002 Fed Rcpts 1052 Oil/Haz Fd	1.4 11.4												
Transfer from Industry Preparedness & Operations for Realignment of Resource Department		Trin	22.6	22.6	0.0	0.0	0.0	0.0	0.0	0.0	0	0	0
1052 Oil/Haz Fd	22.6												
		* * * * * Char	nges from FY05 -	Governor's	Amended	I to FY05 -	Conference C	ommittee	****				
FY 05 Bargaining Unit Contract Terms:	Supervisory Unit	SalAdj	0.9	0.9	0.0	0.0	0.0	0.0	0.0	0.0	0	0	0
1052 Oil/Haz Ed	0.9												

Numbers & Language

Agency: Department of Environmental Conservation

Appropriation:

Water

Allocation:

Water Quality

Allocation:	Water Quality											
	O3Actual	<u>04MgtPln</u>	O4SupRPL	Gov Amd	House	<u>Senate</u>	Enacted	Bills	OpInCap	<u>05Budget</u>	04MgtPln to 05	<u>Budget</u>
Total	4,550.1	5,200.8	0.0	8,852.4	8,802.4	8,852.4	8,854.4	412.6	0.0	9,267.0	4,066.2	78.2 %
Objects of Expendit	ure:						9 . 9					
Personal Services	3,256.1	3,435.5	0.0	4,587.4	4,549.6	4,587.4	4,595.7	67.0	0.0	4,662.7	1,227.2	35.7 %
Travel	151.9	442.1	0.0	492.6	489.1	492.6	488.2	21.0	0.0	509.2	67.1	15.2 %
Services	992.1	1,153.2	0.0	1,846.5	1,841.1	1,846.5	1,844.6	300.9	0.0	2,145.5	992.3	86.0 %
Commodities	78.3	86.5	0.0	103.5	102.7	103.5	103.5	3.0	0.0	106.5	20.0	23.1 %
Capital Outlay	71.7	83.5	0.0	107.0	104.5	107.0	107.0	20.7	0.0	127.7	44.2	52.9 %
Grants, Benefits	0.0	0.0	0.0	1,715.4	1,715.4	1,715.4	1,715.4	0.0	0.0	1,715.4	1,715.4	100.0 %
Miscellaneous	0.0	0.0	0.0	0.0	0.0	0.0	0.0	0.0	0.0	0.0	0.0	
		•										
Funding Sources:												
F 1002 Fed Rcpts	1,932.6	2,549.4	0.0	4,360.0	4,360.0	4,360.0	4,363.0	235.0	0.0	4,598.0	2,048.6	80.4 %
G 1003 G/F Match	400.2	379.5	0.0	379.5	379.5	379.5	379.4	0.0	0.0	379.4	-0.1	
G 1004 Gen Fund	1,592.6	1,657.6	0.0	2,376.2	2,326.2	2,376.2	2,375.1	177.6	0.0	2,552.7	895.1	54.0 %
G 1005 GF/Prgm	302.0	295.5	0.0	768.5	768.5	768.5	768.0	0.0	0.0	768.0	472.5	159.9 %
O 1007 I/A Rcpts	321.1	241.4	0.0	177.2	177.2	177.2	177.5	0.0	0.0	177.5	-63.9	-26.5 %
O 1108 Stat Desig	1.6	77.4	0.0	77.4	77.4	77.4	77.4	0.0	0.0	77.4	0.0	
O 1166 Vessel Com	0.0	0.0	0.0	713.6	713.6	713.6	714.0	0.0	0.0	714.0	714.0	100.0 %
Positions:												
Perm Full Time	46	48	0	64	64	64	64	1	0	65	17	35.4 %
Perm Part Time	3	3	0	. 3	3	3	3	. 0	0	3	0	
Temporary	0	0	0	0	0	0	0	0	0	0	0	

Numbers & Language

Agency: Department of Environmental Conservation

Appropriation: Water

Allocation:

Water Quality

ransaction Title		Trans Type	Total Expenditure	Personal Services	Travel	Services	Commodities	Capital Outlay	Grants	Misc	PFT	PPT	Tmp
			* * * *	FY04 - Con	ference C	Committee	****						
Y04 Conference Committee	e de la companya de l	ConfCom	5,200.8	3,435.5	442.1	1,153.2	86.5	83.5	0.0	0.0	48	3	0
1002 Fed Rcpts 1003 G/F Match 1004 Gen Fund 1005 GF/Prgm 1007 I/A Rcpts 1108 Stat Desig	2,549.4 379.5 1,657.6 295.5 241.4 77.4												
1100 Otal Desig		* * * * * Ch	anges from FY04	- Managem	ent Plan	to FY05 - (Governor's Am	ended *	***				
hanges to Retirement and Other Pers ates	onal Services	SalAdj	146.5	146.5	0.0	0.0	0.0	0.0	0.0	0.0	0	0	0
1002 Fed Rcpts 1007 I/A Rcpts	141.2 5.3								•				
ransfer from Information & Administr nift program effort and realign resourd Ocean		Trin	265.3	97.8	7.0	157.5	1.5	1.5	0.0	0.0	. 1	0	0
1004 Gen Fund 1005 GF/Prgm	237.7 27.6												
erger of Non Point Source Pollution C ater Quality Component	Control RDU with	Trin	1,715.4	0.0	0.0	0.0	0.0	0.0	1,715.4	0.0	0,	0	0
1002 Fed Rcpts	1,715.4	-	A STATE OF THE STA										
aindrops to Oceans- Replacing feder risdiction with state control.	al agency	Inc	300.0	214.3	21.0	45.2	4.5	15.0	0.0	0.0	3	0	0
1004 Gen Fund 1005 GF/Prgm	150.0 150.0							ş ⁻					
plementation of third year of fiscal r astewater Discharge Program	note for SB326 -	Dec	-142.8	-47.1	-12.0	-81.7	-1.0	-1.0	0.0	0.0	0	0	0
1002 Fed Rcpts 1004 Gen Fund	-46.0 -96.8	v											
aska Coastal Management Program	(ACMP) Reduction	Dec	-69.5	0.0	0.0	-69.5	0.0	0.0	0.0	0.0	0	0	0
1007 I/A Rcpts	-69.5												
ansfer from Drinking Water Allocation ater Quality Management/Permitting		Trin	723.1	575.1	20.5	113.5	9.0	5.0	0.0	0.0	9	0	0
1004 Gen Fund 1005 GF/Prgm	427.7 295.4								. *				

Numbers & Language

Agency: Department of Environmental Conservation

Appropriation: Water

Allocation:

Water Quality

Transaction Title		Trans Type	Total Expenditure	Personal Services	Travel	Services	Commodities	Capital Outlay	Grants	Misc	PFT	PPT	Tmp
		***** Ch	anges from FY04	- Managem	ent Plan	to FY05 -	Governor's Am	ended *	* * * *				
ransfer 1 PFT from Air Quality for Addition		Trin	0.0	0.0	0.0	0.0	0.0	0.0	0.0	0.0	1	0	0
ransfer All Positions and Resources from commercial Passenger Vessel Environmen compliance Program		Trln	713.6	165.3	14.0	528.3	3.0	3.0	0.0	0.0	2	0	0
1166 Vessel Com	713.6								-		,		
		*	* * * * Changes fr	om FY05 - 0	Governor	's Amende	ed to House * *	* * *					
Reduce "Raindrops to Ocean" Increment by Illow Start-up of the Program	y 1/3 and	Dec	-100.0	-75.6	-7.0	-10.9	-1.5	-5.0	0.0	. 0.0	. :-1	. 0	0
1004 Gen Fund 1005 GF/Prgm	-50.0 -50.0									•			,
dd back GF/PR for "Raindrops to Ocean" llow Start-up of the Program	Increment to	Inc	50.0	37.8	3.5	5.5	0.7	2.5	0.0	0.0	1	0	0
1005 GF/Prgm	50.0												
		***	* Changes from	FY05 - Gove	ernor's A	mended to	FY05 - Senat	e****					
educe "Raindrops to Ocean" Increment		Dec	-50.0	-37.8	-3.5	-5.4	-0.8	-2.5	0.0	0.0	0	0	0
1004 Gen Fund	-50.0		· · · · · · · · · · · · · · · · · · ·										
estore Governor's "Raindrops to Ocean" I	Increment	Inc	50.0	37.8	3.5	5.4	0.8	2.5	0.0	0.0	0	0	0
1004 Gen Fund	50.0												
		* * * * * Chan	ges from FY05 - 0	Governor's A	Amended	to FY05 -	Conference C	ommittee	****				
Y 05 Bargaining Unit Contract Terms: Sup	pervisory Unit	SalAdj	8.3	8.3	0.0	0.0	0.0	0.0	0.0	0.0	0	0	0
1002 Fed Rcpts 1003 G/F Match 1004 Gen Fund 1005 GF/Prgm 1007 I/A Rcpts 1166 Vessel Com	3.0 0.5 3.2 0.9 0.3												
				*****0	5 Vetoes	*****					•		
ADN 1850373 Veto reduction in travel fund	ling.	Veto	-4.4	0.0	-4.4	0.0	0.0	0.0	0.0	0.0	0	0	0
1003 G/F Match 1004 Gen Fund	-0.6 -2.4			÷									

Numbers & Language

Agency: Department of Environmental Conservation

Appropriation: Water

Allocation: Water Quality

Transaction Title		Trans Type	Total Expenditure	Personal Services	Travel	Services	Commodities	Capital Outlay	Grants	Misc	PFT	PPT	Tmp
1005 GF/Prgm	-1.4				-								
ADN 1850374 Veto reduction in state ve	ehicle funding.	Veto	-1.9	0.0	0.0	-1.9	0.0	0.0	0.0	0.0	0	0	0
1004 Gen Fund	-1.9												
				****F	Y05 - Bills	S****							
Ch. 143, SLA 2004 (HB 546) Pollution D Waste TRMT/Disposal	Discharge &	FisNot	412.6	67.0	21.0	300.9	3.0	20.7	0.0	0.0	. 1	0	0
1002 Fed Rcpts 1004 Gen Fund	235.0 177.6												

Numbers & Language

Agency: Department of Environmental Conservation

Appropriation:

Water

Allocation:

Facility Construction

Allocation.	racinty const	luction										
	<u>O3Actual</u>	<u>04MgtPln</u>	04SupRPL	Gov Amd	House	Senate	<u>Enacted</u>	Bills	OpInCap	O5Budget	O4MqtPln to 05	Budget.
Total	5,280.4	5,768.0	0.0	5,875.3	5,870.3	5,877.9	5,875.2	0.0	0.0	5,875.2	107.2	1.9 %
Objects of Expenditur	<u>:e:</u>											
Personal Services	2,687.6	2,657.7	0.0	2,769.5	2,769.5	2,772.1	2,776.1	0.0	0.0	2,776.1	118.4	4.5 %
Travel	255.3	318.4	0.0	313.9	308.9	313.9	307.7	0.0	0.0	307.7	-10.7	-3.4 %
Services	729.1	1,142.2	0.0	1,142.2	1,142.2	1,142.2	1,141.7	0.0	0.0	1,141.7	-0.5	
Commodities	38.5	69.6	0.0	69.6	69.6	69.6	69.6	0.0	0.0	69.6	0.0	
Capital Outlay	34.1	49.5	0.0	49.5	49.5	49.5	49.5	0.0	0.0	49.5	0.0	
Grants, Benefits	1,535.8	1,530.6	0.0	1,530.6	1,530.6	1,530.6	1,530.6	0.0	0.0	1,530.6	0.0	
Miscellaneous	0.0	0.0	0.0	0.0	0.0	0.0	0.0	0.0	0.0	0.0	0.0	
Funding Sources:												
F 1002 Fed Rcpts	1,422.5	1,632.2	0.0	1,635.4	1,635.4	1,635.8	1,635.8	0.0	0.0	1,635.8	3.6	0.2 %
G 1003 G/F Match	585.6	610.9	0.0	606.4	606.4	606.5	605.4	0.0	0.0	605.4	-5.5	-0.9 %
G 1004 Gen Fund	360.2	269.2	0.0	269.2	264.2	270.3	264.9	0.0	0.0	264.9	-4.3	-1.6 %
G 1005 GF/Prgm	57.1	57.2	0.0	57.2	57.2	57.2	57.1	0.0	0.0	57.1	-0.1	-0.2 %
O 1007 I/A Rcpts	75.0	0.0	0.0	0.0	0.0	0.0	0.0	0.0	0.0	0.0	0.0	
O 1061 CIP Ropts	1,951.6	2,181.2	0.0	2,261.0	2,261.0	2,261.8	2,264.5	0.0	0.0	2,264.5	83,.3	3.8 %
O 1075 Clean Wtr	385.7	475.5	0.0	489.1	489.1	489.2	489.7	0.0	0.0	489.7	14.2	3.0 %
O 1100 ADWF	442.7	541.8	0.0	557.0	557.0	557.1	557.8	0.0	0.0	557.8	16.0	3.0 %

Numbers & Language

Appropriation:	Water										
Allocation:	Facility Const	ruction									
	<u>O3Actual</u>	<u>04MgtPln</u>	04SupRPL	Gov Amd	<u>House</u>	<u>Senate</u>	<u>Enacted</u>	Bills	<u>OpInCap</u>	05Budget	04MgtPln to 05Budget
Positions:					. 0		· · · · · · · · · · · · · · · · · · ·				
Perm Full Time	36	35	. 0	35	35	35	35	0	0	35	• . 0
Perm Part Time	0	. 0	0	0	. 0	0	0	0	0	0	0
Temporary	4	4	0	4	4	4	4	0	0	4	0



Numbers & Language

Agency: Department of Environmental Conservation

Appropriation: Water

Allocation:

Facility Construction

Transaction Title		Trans Type	Total Expenditure	Personal Services	Travel	Services	Commodities	Capital Outlay	Grants	Misc	PFT	PPT	Tmp
			****	FY04 - Con	ference C	Committee	****						
FY04 Conference Committee		ConfCom	5,768.0	2,657.7	318.4	1,208.7	69.6	49.5	1,464.1	0.0	35	0	4
1002 Fed Rcpts	1,632.2												
1003 G/F Match	610.9				,				•				
1004 Gen Fund 1005 GF/Prgm	269.2 57.2												
1061 CIP Ropts	2,181.2												
1007 CIP Repts	475.5												
1100 ADWF	541.8												
		* * * * * Ch	anges from FY04	- Conference	e Commi	ttee to FY0	4 - Manageme	ent Plan '	****				
Program Adjustment - Remote Maintenance Wo Grants. ADN# 1840366	rker	LIT	0.0	0.0	0.0	-66.5	0.0	0.0	66.5	0.0	0	0	0
		, * * * Ch	nanges from FY04	- Managem	ent Plan	to FY05 -	Governor's Am	nended *	* * * *				
Changes to Retirement and Other Personal Sec Rates	vices	SalAdj	111.8	111.8	0.0	0.0	0.0	0.0	0.0	0.0	0	0	0
1002 Fed Rcpts	3.2												
1061 CIP Rcpts	79.8												
1075 Clean Wtr	13.6												
1100 ADWF	15.2												
ravel Savings		Dec	-4.5	0.0	-4.5	0.0	0.0	0.0	0.0	0.0	0	. 0	0
1003 G/F Match	-4.5												
		*	* * * * Changes fr	om FY05 -	Governor	's Amende	d to House * '	*, * * *					
dditional Travel Savings		Dec	-5.0	0.0	-5.0	0.0	0.0	0.0	0.0	0.0	0	0	0
1004 Gen Fund	-5.0												
		***	* * Changes from	FY05 - Gov	ernor's A	mended to	FY05 - Senat	te * * * * '	*				
dditional Travel Savings		Dec	-5.0	0.0	-5.0	0.0	0.0	0.0	0.0	0.0	0	0	. 0
1004 Gen Fund	-5.0												
Y 05 Bargaining Unit Contract Terms: LTC and SEA Units		SalAdj	1.8	1.8	0.0	0.0	0.0	0.0	0.0	0.0	• 0	0	. 0
1002 Fed Rcpts	0.4							· ·					
1003 G/F Match	0.1												
1004 Gen Fund	1.1	10 m											
1061 CIP Rcpts	0.2												

Numbers & Language


Agency: Department of Environmental Conservation

Appropriation: Water

Allocation:

Facility Construction

Transaction Title		Trans Type	Total Expenditure	Personal Services	Travel	Services	Commodities	Capital Outlay	Grants	Misc	PFT	PPT	Tmp
		***	* * Changes from I	FY05 - Gov	ernor's A	mended to	FY05 - Senat	te * * * * *			÷		
FY05 Non-Covereds Health Insurance		SalAdj	0.8	0.8	0.0	0.0	0.0	0.0	0.0	0.0	0	0	0
1061 CIP Ropts 1075 Clean Wtr 1100 ADWF	0.6 0.1 0.1												
Reverse Decrement for Additional Travel Savings		Inc	5.0	0.0	5.0	0.0	0.0	0.0	0.0	0.0	0	0	0
1004 Gen Fund	5.0												
		* * * * * Char	nges from FY05 - C	Governor's A	Amended	to FY05 -	Conference C	ommittee	****				
Additional Travel Savings		Dec	-5.0	0.0	-5.0	0.0	0.0	0.0	0.0	0.0	. 0	0	0
1004 Gen Fund	-5.0												
FY 05 Bargaining Unit Contract Terms: LTC and all PSEA Units		SalAdj	1.8	1.8	0.0	0.0	0.0	0.0	0.0	0.0	. 0	0	0
1002 Fed Rcpts 1003 G/F Match 1004 Gen Fund 1061 CIP Rcpts	0.4 0.1 1.1 0.2												
FY05 Non-Covereds Health Insurance		SalAdj	0.8	0.8	0.0	0.0	0.0	0.0	0.0	0.0	0	. 0	0
1061 CIP Rcpts 1075 Clean Wtr 1100 ADWF	0.6 0.1 0.1			•									
FY 05 Bargaining Unit Contract Terms: Supervisory	Unit	SalAdj	4.0	4.0	0.0	0.0	0.0	0.0	0.0	0.0	. 0	0	0
1004 Gen Fund 1061 CIP Repts 1075 Clean Wtr 1100 ADWF	0.1 2.7 0.5 0.7						· · · · · · · · · · · · · · · · · · ·			•			
				*****	05 Vetoes	****							
ADN 1850370 Veto reduction in travel funding.		Veto	-1.2	0.0	-1.2	0.0	0.0	0.0	0.0	0.0	0	0	0 -
1003 G/F Match 1005 GF/Prgm	-1.1 -0.1												
ADN 1850371 Veto reduction in state vehicle funding	ng.	Veto	-0.5	0.0	0.0	-0.5	0.0	0.0	0.0	0.0	. 0 '	0	0
1004 Gen Fund	-0.5												



Numbers & Language

Agency: Department of Environmental Conservation

Appropriation:

Environmental Quality

Allocation:

Commercial Passenger Vessel Environmental Compliance Program

,	024-41	0411.451	046 001		•	rogram				055	044 481 4 058 4 4
	O3Actual	<u>04MgtPln</u>	O4SupRPL	Gov Amd	<u>House</u>	Senate	<u>Enacted</u>	Bills	<u>OpInCap</u>	<u>05Budget</u>	O4MgtPln to O5Budget
Total	548.7	706.9	0.0	0.0	0.0	0.0	0.0	0.0	0.0	0.0	-706.9 -100.0 %
Objects of Expenditure		*									
Objects of Experiditure	2.			**							
Personal Services	174.6	158.6	0.0	0.0	0.0	0.0	0.0	0.0	0.0	0.0	-158.6 -100.0 %
Travel	10.5	14.0	0.0	0.0	0.0	0.0	0.0	0.0	0.0	0.0	-14.0 -100.0 %
Services	359.8	528.3	0.0	0.0	0.0	0.0	0.0	0.0	0.0	0.0	-528.3 -100.0 %
Commodities	2.8	3.0	0.0	0.0	0.0	0.0	0.0	0.0	0.0	0.0	-3.0 -100.0 %
Capital Outlay	1.0	3.0	0.0	0.0	0.0	0.0	0.0	0.0	0.0	0.0	-3.0 -100.0 %
Grants, Benefits	0.0	0.0	0.0	0.0	0.0	0.0	0.0	0.0	0.0	0.0	0.0
Miscellaneous	0.0	0.0	0.0	0.0	0.0	0.0	0.0	0.0	0.0	0.0	0.0
Funding Sources:											
O 1166 Vessel Com	548.7	706.9	0.0	0.0	0.0	0.0	0.0	0.0	0.0	0.0	-706.9 -100.0 %
Positions:											
Perm Full Time	2	2	0	0	0	0.	0	0	0	. 0	-2 -100.0 %
Perm Part Time	0	0	0	0	0	0	0	0	0	0	0
Temporary	0	0	0	0	. 0	. 0	0	. 0	0	0	0

Numbers & Language

Agency: Department of Environmental Conservation

Appropriation: Environmental Quality

Allocation: Commercial Passenger Vessel Environmental Compliance Program

Transaction Title		Trans Type	Total Expenditure	Personal Services	Travel	Services	Commodities	Capital Outlay	Grants	Misc	PFT	PPT	Tmp
			****	FY04 - Cor	nference (Committee	****						
FY04 Conference Committee		ConfCom	706.9	158.6	14.0	528.3	3.0	3.0	0.0	0.0	2	0	Ö
1166 Vessel Com	706.9												
		*****Ch	anges from FY04	- Managen	nent Plan	to FY05 -	Governor's An	nended *	* * * *				
Changes to Retirement and Other Perso Rates	nal Services	SalAdj	6.7	6.7	0.0	0.0	0.0	0.0	0.0	0.0	. 0	0	0
1166 Vessel Com	6.7												
Transfer all Positions and Resources to Quality Allocation as Part of the "Raindro Redesign		TrOut	-713.6	-165.3	-14.0	-528.3	-3.0	-3.0	0.0	0.0	-2	0	0
1166 Vessel Com	-713.6										· ·		

Numbers & Language

Agency: Department of Environmental Conservation


Appropriation:

Statewide Public Services

Allocation:

Statewide Public Services

	O3Actual	O4MgtPln	O4SupRPL	Gov Amd	House	Senate	Enacted	Bills	<u>Op InCap</u>	O5Budget	<u>04MqtPln to 05Budget</u>
Total	1,671.8	0.0	0.0	0.0	0.0	0.0	0.0	0.0	0.0	0.0	0.0
Objects of Expenditure:											
Personal Services	1,401.9	0.0	0.0	0.0	0.0	0.0	0.0	0.0	0.0	0.0	0.0
Travel	54.9	0.0	0.0	0.0	0.0	0.0	0.0	0.0	0.0	0.0	0.0
Services	201.1	0.0	0.0	0.0	0.0	0.0	0.0	0.0	0.0	0.0	0.0
Commodities	10.7	0.0	0.0	0.0	0.0	0.0	0.0	0.0	0.0	0.0	0.0
Capital Outlay	3.2	0.0	0.0	0.0	0.0	0.0	0.0	0.0	0.0	0.0	0.0
Grants, Benefits	0.0	0.0	0.0	0.0	0.0	0.0	0.0	0.0	0.0	0.0	0.0
Miscellaneous	0.0	0.0	0.0	0.0	0.0	0.0	0.0	0.0	0.0	0.0	0.0
			,								
Funding Sources:											
F 1002 Fed Rcpts	742.8	0.0	0.0	0.0	0.0	0.0	0.0	0.0	0.0	0.0	0.0
G 1003 G/F Match	36.1	0.0	0.0	0.0	0.0	0.0	0.0	0.0	0.0	0.0	0.0
G 1004 Gen Fund	59.2	0.0	0.0	0.0	0.0	0.0	0.0	0.0	0.0	0.0	0.0
G 1005 GF/Prgm	3.8	0.0	0.0	0.0	0.0	0.0	0.0	0.0	0.0	0.0	0.0
O 1007 I/A Rcpts	323.1	0.0	0.0	0.0	0.0	0.0	0.0	0.0	0.0	0.0	0.0
O 1052 Oil/Haz Fd	506.8	0.0	0.0	0.0	0.0	0.0	0.0	0.0	0.0	0.0	0.0
Positions:											•
Perm Full Time	22	0	0	0	0	0	0	0	0	0	0
Perm Part Time	1	0	0	0	0	0	. 0	0	0	. 0	. 0
Temporary	0	0	0	0	0	0	. 0	. 0	0	0	0



Numbers & Language

Agency: Department of Environmental Conservation

Appropriation:

Non-Point Source Pollution Control

Allocation:

Non-Point Source Pollution Control

Allocation:	Non-Point Sou	urce Pollutio	on Control								
	<u>03Actual</u>	<u>04MgtPln</u>	O4SupRPL	Gov Amd	House	Senate	Enacted	Bills	<u>OpInCap</u>	O5Budget	O4MgtPln to O5Budget
Total	1,689.0	1,715.4	0.0	0.0	0.0	0.0	0.0	0.0	0.0	0.0	-1,715.4 -100.0 %
Objects of Expenditu	ıre:										
Personal Services	0.0	0.0	0.0	0.0	0.0	0.0	0.0	0.0	0.0	0.0	0.0
Travel	0.0	0.0	0.0	0.0	0.0	0.0	0.0	0.0	0.0	0.0	. 0.0
Services	929.9	0.0	0.0	0.0	0.0	0.0	0.0	0.0	0.0	0.0	0.0
Commodities	0.0	0.0	0.0	0.0	0.0	0.0	0.0	0.0	0.0	0.0	0.0
Capital Outlay	0.0	0.0	0.0	0.0	0.0	0.0	0.0	0.0	0.0	0.0	0.0
Grants, Benefits	759.1	1,715.4	0.0	0.0	0.0	0.0	0.0	0.0	0.0	0.0	-1,715.4 -100.0 %
Miscellaneous	0.0	0.0	0.0	0.0	0.0	0.0	0.0	0.0	0.0	0.0	0.0
Funding Sources:											
F 1002 Fed Rcpts	1,689.0	1,715.4	0.0	0.0	0.0	0.0	0.0	0.0	0.0	0.0	-1,715.4 -100.0 %
Positions:					*						
Perm Full Time	0	. 0	0	°, 0	0	0	0	. 0	0	0	0
Perm Part Time	0	0	0	. 0	0	0	0	0	0	0	0
Temporary	0	0	0	0,	. 0	0	0	0	0	. 0	0

Numbers & Language

Agency: Department of Environmental Conservation

Appropriation: Non-Point Source Pollution Control

Allocation: Non-Point Source Pollution Control

Transaction Title		Trans Type	Total Expenditure	Personal Services	Travel	Services	Commodities	Capital Outlay	Grants	Misc	PFT	PPT	Tmp
			****	* FY04 - Con	ference (Committee	* * * * *						
FY04 Conference Committee		ConfCom	1,715.4	0.0	0.0	0.0	0.0	0.0	1,715.4	0.0	0	0	0
1002 Fed Rcpts	1,715.4												
		*****CI	hanges from FY04	l - Managem	ent Plan	to FY05 - 0	Governor's Am	nended *	****				
Merger of Non Point Source Pollution (Water Quality Component	Control RDU with	TrOut	-1,715.4	0.0	0.0	0.0	0.0	0.0	-1,715.4	0.0	. 0	0	0
1002 Fed Rcpts	-1,715.4												

Numbers & Language

Agency: Department of Environmental Conservation

Appropriation:

Local Emergency Planning Committees

Allocation:

Local Emergency Planning Committees

,oodori. 20	oa. Lo. g	nioy i idinin	.g committe	-00						*	*
	<u>O3Actual</u>	<u>04MgtPln</u>	O4SupRPL	Gov Amd	House	Senate	Enacted	Bills	<u>OpInCap</u>	O5Budget	O4MgtPln to O5Budget
Total	326.1	326.1	0.0	0.0	0.0	0.0	0.0	0.0	0.0	0.0	-326.1 -100.0 %
Objects of Expenditure:											
Personal Services	0.0	0.0	0.0	0.0	0.0	0.0	0.0	0.0	0.0	0.0	0.0
Travel	0.0	0.0	0.0	0.0	0.0	0.0	0.0	0.0	0.0	0.0	0.0
Services	326.1	326.1	0.0	0.0	0.0	0.0	0.0	0.0	0.0	0.0	-326.1 -100.0 %
Commodities	0.0	0.0	0.0	0.0	0.0	0.0	0.0	0.0	0.0	0.0	0.0
Capital Outlay	0.0	0.0	0.0	0.0	0.0	0.0	0.0	0.0	0.0	0.0	0.0
Grants, Benefits	0.0	0.0	0.0	0.0	0.0	0.0	0.0	0.0	0.0	0.0	0.0
Miscellaneous	0.0	0.0	0.0	0.0	0.0	0.0	0.0	0.0	0.0	0.0	0.0
						•		•			
Funding Sources:											
O 1052 Oil/Haz Fd	326.1	326.1	0.0	0.0	0.0	0.0	0.0	0.0	0.0	0.0	-326.1 -100.0 %
Positions:				•	÷						
Perm Full Time	0	0	0	0	0	0	0	0	0	, 0	0
Perm Part Time	0	0	0	0	0	0	0 1	0	. 0	0	. 0
Temporary	0	0	0	0 ,	0	0	0	0	- 0	0	0

Numbers & Language

Agency: Department of Environmental Conservation

Appropriation: Local Emergency Planning Committees

Allocation: Local Emergency Planning Committees

Transaction Title		Trans Type	Total Expenditure	Personal Services	Travel	Services	Commodities	Capital Outlay	Grants	Misc	PFT	PPT	Tmp
			****	FY04 - Cor	ference (Committee	* * * * *						
FY04 Conference Committee		ConfCom	326.1	0.0	0.0	326.1	0.0	0.0	0.0	0.0	0	0	0
1052 Oil/Haz Fd	326.1												
		* * * * * Ch	nanges from FY04	- Managem	ent Plan	to FY05 - (Governor's Am	nended *	* * * *				
Discontinue grants to Local Emergency Planning Committees	l	Dec	-326.1	0.0	0.0	-326.1	0.0	0.0	0.0	0.0	0	0	0
1052 Oil/Haz Fd	-326.1							,					

THIS PAGE INTENTIONALLY LEFT BLANK

Numbers & Language

05Vetoes Column

	Trans Type	Total Expnd	Personal Services	Travel	Services	Commodities	Capital Outlay	Grants	Misc	PFT	PPT	Tmp
<u>Administration</u>												
Office of the Commissioner ADN 1850350 Veto reduction in travel funding. 1004 Gen Fund -0.4	Veto	-0.4	0.0	-0.4	0.0	0.0	0.0	0.0	0.0	0	0	0
ADN 1850351 Veto reduction in state vehicle funding. 1004 Gen Fund -0.2	Veto	-0.2	0.0	0.0	-0.2	0.0	0.0	0.0	0.0	0	0	0
	·	-0.6	0.0	-0.4	-0.2	0.0	0.0	0.0	0.0	0	0	0
Information and Administrative Services ADN 1850352 Veto reduction in travel funding.	Veto	-0.7	0.0	-0.7	0.0	0.0	0.0	0.0	0.0	0	0	. 0
1004 Gen Fund -0.7 ADN 1850353 Veto reduction in state vehicle funding. 1003 G/F Match -0.3	Veto	-0.3	0.0	0.0	-0.3	0.0	0.0	0.0	0.0	0	. 0	0
		-1.0	0.0	-0.7	-0.3	0.0	0.0	0.0	0.0	0	0	0
*** Appropriation Total ***		-1.6	0.0	-1.1	-0.5	0.0	0.0	0.0	0.0	0	0	0
Environmental Health												
Environmental Health Director												
ADN 1850354 Veto reduction in travel funding. 1004 Gen Fund -0.3	Veto	-0.3	0.0	-0.3	0.0	0.0	0.0	0.0	0.0	0	0	0
ADN 1850355 Veto reduction in state vehicle funding. 1004 Gen Fund -0.2	Veto	-0.2	0.0	0.0	-0.2	0.0	0.0	0.0	0.0	0	0	0
	•	-0.5	Q.0	-0.3	-0.2	0.0	0.0	0.0	0.0	0	0	0
Food Safety & Sanitation												
ADN 1850358 Veto reduction in travel funding. 1004 Gen Fund -1.5	Veto	-1.5	0.0	-1.5	0.0	0.0	0.0	0.0	0.0	0	. 0	0
ADN 1850359 Veto reduction in state vehicle funding. 1004 Gen Fund -0.7	Veto	-0.7	0.0	0,0	-0.7	0.0	0.0	0.0	0.0	0	. 0	0
		-2.2	0.0	-1.5	-0.7	0.0	0.0	0.0	0.0	0	0	0
Laboratory Services												
ADN 1850360 Veto reduction in travel funding. 1004 Gen Fund -1.4 1005 GF/Prgm -0.2	Veto	-1.6	0.0	-1.6	0.0	0.0	0.0	0.0	0.0	0	0	0

Numbers & Language

05Vetoes Column

		Trans Type	Total Expnd	Personal Services	Travel	Services	Commodities	Capital Outlay	Grants	Misc	PF	T PP	·Τ·	Tmp
Environmental Health					-			-	-					
Laboratory Services ADN 1850361 Veto reduction in state vet	-	Veto	-0.8	0.0	0.0	-0.8	0.0	0.0	0.0	0.0		0	0	0
1004 Gen Fund -0	.5			· · · · · · · · · · · · · · · · · · ·			· · · · · · · · · · · · · · · · · · ·			·				
Daintin - Watan			-2.4	0.0	-1.6	-0.8	0.0	0.0	0.0	0.0		0	0	. 0
	.2	Veto	-1.0	0.0	-1.0	0.0	0.0	0.0	0.0	0.0		0	0	0
1005 GF/Prgm -0 ADN 1850363 Veto reduction in state vet 1004 Gen Fund -0	nicle funding.	Veto	-0.5	0.0	0.0	-0.5	0.0	0.0	0.0	0.0		0	0	0
1005 GF/Prgm -0	. 4		 -											
Solid Waste Managemen	I		-1.5	0.0	-1.0	-0.5	0.0	0.0	0.0	0.0		0	0	0
ADN 1850364 Veto reduction in travel fur 1004 Gen Fund -1 1005 GF/Pram -0	nding. . 1	Veto	-1.4	0.0	-1.4	0.0	0.0	0.0	0.0	0.0		0	0	0
ADN 1850365 Veto reduction in state vel		Veto	-0.6	0.0	0.0	-0.6	0.0	0.0	0.0	0.0		0	0	0
			-2.0	0.0	-1.4	-0.6	0.0	0.0	0.0	0.0		0	0	0
Air Director ADN 1850366 Veto reduction in travel fur 1004 Gen Fund -0	nding.	Veto	-0.3	0.0	-0.3	0.0	0.0	0.0	0.0	0.0		0	0	0
ADN 1850367 Veto reduction in state vel 1004 Gen Fund -0		Veto	-0.1	0.0	0.0	-0.1	0.0	0.0	0.0	0.0		0	0	0
			-0.4	0.0	-0.3	-0.1	0.0	0.0	0.0	0.0		0	0	0
Air Quality ADN 1850368 Veto reduction in travel fur 1003 G/F Match -1	nding. . 5	Veto	-1.5	0.0	-1.5	0.0	0.0	0.0	0.0	0.0		0	0	0
ADN 1850369 Veto reduction in state vel 1004 Gen Fund -0	nicle funding. . 5 . 2	Veto	-0.7	0.0	0.0	-0.7	0.0	0.0	0.0	0.0		0	0	0
			-2.2	0.0	-1.5	-0.7	0.0	0.0	0.0	0.0		0	0	0
*** Appropriation Total ***			-11.2	0.0	-7.6	-3.6	0.0	0.0	0.0	0.0		0	0	, 0

Numbers & Language

05Vetoes Column

		Trans Type	Total Expnd	Personal Services	Travel	Services	Commodities	Capital Outlay	Grants	Misc	PFT	PPT	Tmp
<u>Water</u>						*		-					
Water Quality													
ADN 1850373 Veto reduction in to		Veto	-4.4	0.0	-4.4	0.0	0.0	0.0	0.0	0.0	0	0	0
1003 G/F Match 1004 Gen Fund	-0.6 -2.4												
1005 GF/Prgm	-1.4						*						
ADN 1850374 Veto reduction in s	tate vehicle funding.	Veto	-1.9	0.0	0.0	-1.9	0.0	0.0	0.0	0.0	0	0	0
1004 Gen Fund	-1.9												
•		•	-6.3	0.0	-4.4	-1.9	0.0	0.0	0.0	0.0	0	0	0
Facility Construction						-							
ADN 1850370 Veto reduction in to	ravel funding.	Veto	-1.2	0.0	-1.2	0.0	0.0	0.0	0.0	0.0	0	0	0
1003 G/F Match	-1.1												
1005 GF/Prgm	-0.1												
ADN 1850371 Veto reduction in s	tate vehicle funding.	Veto	-0.5	0.0	0.0	-0.5	0.0	0.0	0.0	0.0	0	0	0
1004 Gen Fund	-0.5												
		• •	-1.7	0.0	-1.2	-0.5	0.0	0.0	0.0	0.0	0	0	0
*** Appropriation Total ***			-8.0	0.0	-5.6	-2.4	0.0	0.0	0.0	0.0	0	0	0
* * * * Agency Total * * * *			-20.8	0.0	-14.3	-6.5	0.0	0.0	0.0	0.0	. 0	0	0
* * * * * Total - All Agencies * * *	**		-20.8	0.0	-14.3	-6.5	0.0	0.0	0.0	0.0	0	0	0

THIS PAGE INTENTIONALLY LEFT BLANK

DEFINITIONS of TRANSACTIONS

ATrIn Inter-Agency Transfer Into an agency/component. Totals for ATrIn and ATrOut net zero statewide.

ATrOut Inter-Agency Transfer Out of an agency/component. Totals for ATrIn and ATrOut net zero statewide.

Dec Decrement (reduction) of funds (may include positions).

FisNot04 Fiscal Note appropriations for legislation effective in FY04.

FisNot Fiscal Note appropriations for legislation effective in FY05.

FndChg Net zero Fund Source Change.

Inc Increment (addition) of funds (may include positions).

IncOTI One-time increment (addition) of funds (may include positions) that will be removed from the budget in the next fiscal year.

Lang Appropriations in the *language sections* of the operating budget bill(s).

LIT Line Item Transfer moves funding between line items to reflect planned expenditures.

MisAdj Miscellaneous Adjustment is typically used to make adjustments that do not meet definitions of other transaction types.

MultiYr Appropriations affecting multiple fiscal years.

OTI One Time Item identifies a reduction made to an agency's base when FY04 funding will not be available for the current budget cycle

(FY05).

PosAdj Position increases or decreases with no funding change.

ReAprop Identifies *reappropriations* of prior appropriations.

RPL Revised Program – Legislative are budget additions reviewed/approved by the Legislative Budget and Audit Committee.

SalAdj Identifies Salary and Benefits adjustments and COLA distribution.

Special Special appropriations are operating appropriations made in bills other than the operating budget bill.

Suppl Supplemental appropriations adopted for the prior fiscal year (FY04).

TrIn Transfers Into an allocation from another allocation within an agency. Totals for TrIn and TrOut net zero department-wide.

TrOut Transfers Out of an allocation to another allocation within the agency. Totals for TrIn and TrOut net zero department-wide.

Unalloc Legislative *unallocated reductions* to be spread per agency discretion.

Veto Transactions reflecting *vetoed* appropriations.

				i i
				15 - 15 - 15 - 15 - 15 - 15 - 15 - 15 -